

# **Journal of Tropical Crop Science**

(ISSN 2356-0169; e-ISSN 2356-0177) is published four-monthly by Department of Agronomy and Horticulture, Faculty of Agriculture, Bogor Agricultural University, INDONESIA.



Publication details, including instructions for authors and subscription information: www.j-tropical-crops.com

Any opinions and views expressed in this publication are the opinions and views of the authors, and are not the views of or endorsed by the Publisher. The accuracy of the Content should be independently verified with primary sources of information. The publisher shall not be liable for any losses, actions, claims, proceedings, demands, costs, expenses, damages, and other liabilities whatsoever or howsoever caused arising directly or indirectly in connection with, in relation to or arising out of the use of the Content.

Permission to make digital or hard copies of part or all of a work published in Journal of Tropical Crop Science is granted for personal or educational/classroom use provided that copies are not made or distributed for profit or commercial advantage.

©Department of Agronomy and Horticulture, Faculty of Agriculture, Bogor Agricultural University, INDONESIA. All rights reserved.

# **Journal of Tropical Crop Science**

# Volume 1

Number 1

June 2014

#### ON THE COVER

The cover image shows sunflowers by Darda Effendi

#### EDITORIAL BOARD

Krisantini Sintho Wahyuning Ardie Sandra A. Aziz Robert J. Hampson Satriyas Ilyas Tri Koesoemaningtyas Rohana P Mahaliyanaarachchi Awang Maharijaya Maya Melati Roedhy Poerwanto Bambang Sapto Purwoko Sudarsono Muhamad Syukur Hugo Volkaert Malcolm Wegener

Managing Editor Krisantini

**Graphic Design** Syaiful Anwar

#### **Features Editor**

Damayanti Buchori Dadang Sisir Mitra Agus Purwito Ernan Rustiadi

#### SHORT COMMUNICATION

Tropical and Subtropical Fruits in India Sisir Mitra

Heliconia Cultivar Registration Dave Skinner, Jan Hintze, Bryan Brunner

#### **RESEARCH ARTICLES**

Estimation of Genetic Parameter for Quantitative Characters of Pepper (*Capsicum annuum* L.) Muhamad Syukur, Syaidatul Rosidah

Irrigation Volume Based on Pan Evaporation and Their Effects on Water Use Efficiency and Yield of Hydroponically Grown Chilli Eko Sulistyono, Abe Eiko Juliana

Evaluation of Commercial Sunflower (*Helianthus annuus* L.) Cultivars in Bogor, Indonesia, for Ornamental and Nursery Production Syarifah lis Aisyah, Khotimah, Krisantini

Different Growth Partitioning and Shoot Production of *Talinum triangulare* Treated with Organic and Inorganic Fertilizer

Sandra Arifin Aziz, Leo Mualim, Sitta Azmi Farchany

#### Cloning and Characterization of P5CS1 and P5CS2 Genes from *Saccharum* officinarum L. under Drought Stress

Hayati Minarsih Iskandar, Dwiyantari Widyaningrum, Sony Suhandono

Journal of Tropical Crop Science (ISSN 2356-0169; e-ISSN 2356-0177) is published four-monthly (one volume per year) by Department of Agronomy and Horticulture, Faculty of Agriculture, Bogor Agricultural University, IPB Darmaga Campus, Bogor, Indonesia 16680. Send all inquiries regarding printed copies and display advertising to info@j-tropical-crops.com or to Secretary, Department of Agronomy and Horticulture; telephone/fax 62-251-8629353.

**Permission to Reprint:** Permission to make digital or hard copies of part or all of a work published in *Journal of Tropical Crop Science* is granted for personal or educational/classroom use provided that copies are not made or distributed for profit or commercial advantage and that copies bear the full citation and the following notice on the first page: "Copyright Department of Agronomy and Horticulture, Faculty of Agriculture, Bogor Agricultural University". For all other kinds of copying, request permission in writing from Head of School, Department of Agronomy and Horticulture office, IPB Darmaga Campus, Bogor, Indonesia 16680.



© Department of Agronomy and Horticulture, Faculty of Agriculture, Bogor Agricultural University. All rights reserved. Printed in the Republic of Indonesia.

# Cloning and Characterization of *P5CS1* and *P5CS2* Genes from *Saccharum officinarum* L. under Drought Stress

Hayati Minarsih Iskandar<sup>AC</sup>, Dwiyantari Widyaningrum<sup>B</sup>, Sony Suhandono<sup>B</sup>

<sup>A</sup>Biotechnology Research Institute for Estate Crop, Jalan Taman Kencana No. 1, Bogor, Indonesia <sup>B</sup>Genetics and Molecular Biology Division, School of Life Science and Technology, Institut Teknologi Bandung, Jalan Ganesha No. 10, Bandung, Indonesia

<sup>c</sup> Corresponding author; email: hmiskan@yahoo.com

Abstract Increasing world sugar demand might be fulfilled with land extensification which include the use of dry area. Development of drought tolerance and high productivity sugarcane variety could be achieved by plant genetic engineering. Under drought condition, proline will be accumulated and functioned as an osmoregulator in plant.  $\Delta^1$ -pyrroline-5-carboxylate synthase (P5CS) is one of the important enzymes in proline biosynthesis. This enzyme is encoded by P5CS gene family. We cloned two homologous P5CS genes from sugarcane, SoP5CS1 (Accession Number : KF178299) and SoP5CS2 (Accession Number : KF178300), which encode 729 and 716 amino acid polypeptides. The identity between these two genes was 74% based on nucleotide sequences. The SoP5CS1 gene had 98% identity with SbP5CS1 (Accession Number : GQ377719.1) and SoP5CS2 had 99% identity with SaP5CS (Accession Number : EF113257.1). In this experiment, sugarcane plantlets were exposed to medium containing PEG 6000 (40%) for 12, 24, 48, and 72 hours. Proline concentration was measured after treatment and genes expression were analyzed by real time-qPCR. The results showed that the proline concentration was increased 12 folds (9.8 umol.g<sup>-1</sup>) after 48-hours stress treatment. The highest expression of SoP5CS1 occured at 24-hours treatment with approximately 16 times from plant without PEG (control plant) and decreased gradually at 48 and 72 hours treatment. The highest expression of SoP5CS2 occured at 24-hours drought stress with approximately 3.6 folds compared to control. In drought treatment, the expression level SoP5CS1 was higher than SoP5CS2 and has increased significantly at 12-hours treatment. It is suggested that the SoP5CS1 gene contributes more significantly to the production of proline during drought stress than SoP5CS2. Hence, SoP5CS1 could potentialy be used as a marker to screen sugarcane variety for drought tolerance and for the development of transgenic plant tolerant to drought.

**Keywords:** *cloning, drought, expression, P5CS, sugarcane* 

# Introduction

Sugarcane is mainly used as raw material for sugar and bioethanol production. This crop productivity and growth

has been influenced by enviromental factors such as climate and soil condition. Drought and salinity could decrease sugarcane productivity and growth (Silva et al., 2011). In contrast, the use of marginal and barren land for crop plantation is needed to fulfill high world sugar demand. Research to improve plant stress tolerance is crucial to boost the sugarcane productivity and extend its range. Plant genetic engineering is one of the potential methods for improving plant quality.

Proline accumulation is an adaptive response when plants are exposed to abiotic stresses. Proline acts as osmotic adjustment and osmoprotectant which function to maintain homeostasis condition, stabilize cell structure, and prevent protein degradation (Verbruggen and Hermans, 2006; Taiz and Zeiger, 2006). Glutamate (Glu) and ornithine (Orn) are the proline precursors (Verbruggen and Hermans, 2006; Roosens et al., 1998). Glutamate pathway is the main route for proline biosynthesis during abiotic stresses. In glutamate pathway, proline is synthesized from glutamate via yglutamic semialdehyde (GSA) and  $\Delta^1$ -pyrroline-5carboxylate. This process is catalyzed by two enzymes,  $\Delta^{1}$ -pyrroline-5-carboxylate synthethase (P5CS) and  $\Delta^{1}$ pyrroline-5-carboxylate reductase (P5CR) (Verbruggen and Hermans, 2008; Hare and Cress, 1997; Kishor et al., 2005).

P5CS, a rate-limiting enzyme, plays an important role in proline biosynthesis. P5CS is a bifunctional enzyme that exhibits  $\gamma$ -glutamyl kinase and glutamic- $\gamma$ -semialdehyde dehydrogenase activities. This enzyme is encoded by two homologous *P5CS* genes (Verbruggen and Hermans, 2008; Hare and Cress, 1997; Kishor et al., 2005). The *P5CS* genes had been cloned and characterized from several plants such as *Arabidopsis thaliana* (Savoüre et al., 1995), *Solanum licopersicum* (Fujita et al., 1998), *Oryza sativa* (Igarashi et al., 1997; Hur et al., 2004; Zhu et al., 1998), and *Sorghum bicolor* (Su et al., 2011). In some species, these genes showed different expression patterns. Both of *P5CS* genes had different functions in plant development stage and stress response (Verbruggen and Hermans, 2008).

In *A. thaliana*, the expression of *AtP5CS1* was induced by drought and salt stress while *AtP5CS2* was ubiquitously expressed in dividing and differentiating cells (Savoure et al., 1995). *S. licopersicum* had two closely related *P5CS* 

genes, *tomPRO1* and *tomPRO2*. The expression of *tomPRO1* was induced by salt stress, whilst the *tomPRO2* transcript was undetectable (Fujita et al., 1998). In *O.sativa*, *OsP5CS1* gene was a housekeeping gene, while OsP5CS2 was induced by salt, drought, and cold stress (Igarashi et al., 1997; Hur et al., 2004; Zhu et al., 1998). In *S. bicolor*, the *SbP5CS1* transcript was significantly up-regulated under abiotic stress while the *SbP5CS2* was a housekeeping gene which function in proline biosynthesis under normal condition (Su et al., 2011). Previous study showed that overexpression of *VaP5CSfrom Vigna aconitifolia* increased stress tolerance and proline content on transgenic tobacco (Kishoret al., 1995).

This study aims to clone and characterize two homologous P5CS genes and find the more potential canditate gene that might be used to improve drought tolerance in sugarcane. In this research, two homologous P5CS genes had been cloned from sugarcane followed by its characterization using bioinformatic analysis. We studied the expression pattern of *SoP5CS* genes during drought stress and demonstrated its relation with proline accumulation to find the more potential candidate among those genes for sugarcane genetic engineering.

# **Material and Method**

#### Plants materials and drought stress treatment

For cloning and full-length isolation of *SoP5CS1* and *SoP5CS2* genes, five month old after acclimatization of sugarcanes plants of PSJT 941 variety were not watered in seven days in order to simulate drought conditions. The sugarcanes were planted in polybags containing a mixture of soil, sand and manure. The control plants were watered until sampled

Three-month old sugarcane planlets were used for expression study of *SoP5CS1* and *SoP5CS2* genes under drought stress and proline measurement. The planlets were incubated in [MS+PEG] medium in 12, 24, 48, and 72 hours in order to simulate drought stress. We used PEG 6000 with 40% (w/v) concentration. For control, the planlets were incubated in MS medium in 12, 24, 48, and 72 hours. The leaf samples were collected after incubation with three biological replicates for each treatment.

#### Isolation of total RNA and cDNA synthesis

Total RNA was extracted from leaf samples using Total RNA (plant) Isolation Kit Geneaid following manufacturer's intruction. cDNA was synthesized using Revert-Aid cDNA synthesis Kit (Fermentas) and Super Script III cDNA Synthesis Kit Invitrogen according to the manufacturer's instruction.

#### Cloning of SoP5CS1 and SoP5CS2 genes

We used two different primer pairs (P5CS1-F: 5'-

GAGCCACTTAGCGAGGAAG-3'; P5CS1-R: 5'-GGTCCTTCTGCTTGTTACGA-3'; P5CS2-F: 5'-AGAGGGGAGACCGAA GACCAGGAG-3'; P5CS2-R: 5'-TACAGAATGAACCACCAGAATGAT-3') in order to clone the SoP5CS1 and SoP5CS2 genes from sugarcane. Primers were designed using Primer3 (www.frodo.wit.mit.edu). Primer P5CS1-F and P5CS1-R were designed based on EST database number T20007 : 9719 from KEGG (Kyoto Encyclopedia of Genes and Genomes) and nucleotide sequence of SbP5CS1 gene (Genbank Accession Number : GQ377719.1). Primer P5CS2-F and P5CS2-R were designed based on SoP5CS (Genbank Accession Number : EF155655.1). The 50 uL PCR mixture contained 2 uL (250 ng) cDNA, 0.2 mM dNTP, 0.5 uM primers, 5 uL 10X KAPA2G GC Buffer (contained 1.5 mM MgCl<sub>2</sub>), and 1 unit KAPA2G Robust Hotstart DNA Polymerase. We used touchdown PCR program that was set as followed: initial denaturation at 95°C for 5 minutes, 10 cycles of 95°C for 30 s, 60°C for 30 s, 72 °C for 3 minutes, 10 cycles of touchdown program (95°C in 30 s, annealing temperature between 60°C to 50°C in 30 s, 72 in 3 minutes), 10 cycles for 95°C for 30 s, 50°C for 30 s, 72°C for 3 minutes, followed by final extension of 72°C for 7 minutes. PCR were done using Veriti Thermal Cycler Applied Biosystem. The fragment of SoP5CS1 gene was cloned to pGEM-T easy vector (Promega) while fragment of SoP5CS2 gene was cloned to pJET 1.2/blunt vector (Fermentas) then transformed to E.coli DH5 competent cells. The positive recombinant plasmids were subjected for sequencing.

#### Bioinformatics

We used several bioinformatic analysis methods in order to analyze the sequences and predict the P5CS proteins. Homology analysis of *SoP5CS* nucleotide sequence was done using BLASTn. Multiple sequence alignment was made by ClustalW. Phylogenetic trees were made using clustalX and MEGA5 using Neighbor-Joining method. Amino acid sequences of *SoP5CS* protein were predicted using Bioedit. In order to predict *SoP5CS* proteins celular localization, we used TargetP and ProtComp from Softberry (www.softberry.com).

#### Real time quantitative PCR (RT-qPCR) analysis

RT-qPCR was used for expression analysis. The 20 uL RT-qPCR mixture contained 10 uL 2X Power Sybr Green (Applied Biosystem), 0.1 uM primers, and 2 uL cDNA template. We used different pairs of primer for each gene. For GAPDH gene, we used GAPDH-F (5'-TGCACCCATGTT CGTTGT-3') and GAPDH-R : 5'-CCATCAACAGTCTTCTGGGT-3'. *SoP5CS*-spesific primers were used as followed : (P5CSA-F: 5'-GAGCCACTTAGCGAGGAAG-3' ; P5CSA-R: 5'-TTCTGCCCAGTG ACAACAG-3') for *SoP5CS1* and (P5CSB-F: 5'-GGAGACCGAAGACCAGGA-3' and P5CSB-R: 5'-TCACAATGATCACCTCGTACC-3') for *SoP5CS2*. We used relative quantitative Real Time PCR program that was set as followed : initial denaturation at 95°C in 10 minutes, 40 cycle of RT-qPCR (95°C in 15s and 57°C in 15s), followed by melt curve program with different melting temperature ( $\Delta$ Tm = 0.3°C) at every cycle from 60°C to 90°C. Real time qPCR were done using Applied Biosystem Step One Plus Real Time PCR.

In RT-qPCR, we did three technical replicates for each genes. The relative expression ratio of *SoP5CS1* and *SoP5CS2* gene were calculated with pfaffl method (Pfaffl, 2001). The Pfaffl method was used because of the efficiency of the GAPDH primers as gene reference, was different with the efficiency of P5CS1 and P5CS2 primers. The efficiency of GAPDH, P5CS1, and P5CS2 primers were 1.8, 2.11, and 2.0.

#### Proline determination

Free proline was extracted and calculated using Bates (1973) method: 0.5 gram fresh leaves was homogenized in 10 mL of 3% sulfosalicylic acid. The homogenate was sentrifuged to separate supernatant (filtrate) and solid molecul. 2 mL of filtate was reacted with 2 mL acid-ninhidrin and 2 mL glacial acetic acid. The mixtures were boiled in 100°C for 1 hour, kept on ice, and then were extracted using 4 mL toluene. Proline absorbance was measured using Life Science Spectrophotometer at  $\lambda$  520 nm.

Proline concentration was calculated using equation (i): v = 0.0051 v = 0.0201

y = 0,0051x - 0,0201

y =  $OD_{520}$ ; x = proline concentration ( $\mu$ M). The equation was based on proline standard curve with R<sup>2</sup> = 0.9987.

We continued to measure proline concentration using equation (ii) based on Bates (1973):

$l(ug \ proline \ /ml \  imes \ ml \ toluen) \ / \ 115,5 \ ug \ /umo$	e] umole proline
[(gr sample)/5]	$\frac{1}{g}$ of fresh weight material

# Results

#### Sequence Analysis and Phylogenetic Tree

Two sugarcane *P5CS* genes were isolated from 5' UTR to 3' UTR region by RT-PCR and registered in NCBI (Genebank Accession Number : KF178299 and Genebank Accession Number : KF178300). The *SoP5CS1* and *SoP5CS2* encoded 716 and 729 amino acid polypeptides which was predicted would be located in cytoplasm. Sequence analysis showed that *SoP5CS1* shared 75.6% identity in nucleotide sequences and shared 75.7% similarity protein sequences with *SoP5CS2*. BLASTn results showed that *SoP5CS1* shared 96% similarity with *SbP5CS1* (Genebank Accession Number : GQ377719.1; protein id : ACU65226) while *SoP5CS2* had 98% identity with *SoP5CS* (Genebank Accession Number : EF155655), 98% identity with *SaP5CS* (Genebank Accession Number : EU113257), and 93% identity with *SbP5CS2* (Genebank Accession Number : GQ377720).

The two *SoP5CS* protein sequences were aligned with AtP5CS, OsP5CS, and SbP5CS. Multiple sequence alignment result (Figure 1) showed that both of *SoP5CS* protein sequences had conserved regions such as ATP binding site, glutamate-5-kinase (G5K) domain, NAD(P)H binding site, putative leucine zipper domain, and glutamate semialdehyde dehydrogenase (GSA-DH) domain. The conserved Phe (F) residue also found in *SoP5CS1* (position 141) and *SoP5CS2* (position 128) protein sequence. The residue was functioned in proline feedback inhibition regulation (Hong et al., 2000).

Phylogenetic tree (Figure 2) was made based on the P5CS protein sequences in order to study the evolutionary relationship. It was constructed by ClustalX and MEGA5 using NJ method with 1000 bootstraps. It shows that there were two clusters separating monocots and dicots of P5CS protein. Two *SoP5CS* proteins are located within the monocot cluster. However, these proteins were in different sub-clusters which divided monocot P5CS1 and P5CS2. The *SoP5CS1* shared homology with SbP5CS1, ZmP5CS, and OsP5CS2 while SoP5CS2 is similar to SoP5CS, SaP5CS, and SbP5CS2.

#### Expression Analysis

Real time quantitative PCR (RT-qPCR) was performed in order to analyze the expression of *SoP5CS1* and *SoP5CS2* genes during drought stress. The expression of *SoP5CS* genes on drought treatment plants were compared to control plant. Both genes were induced by drought stress. The expression of *SoP5CS1* were increased significantly up to 11 folds at 12-hours drought treatment then continously increased to achive the highest ratio, 16 folds, at 24-hours treatment. However, *SoP5CS1* transcript gradually decreased to 13 folds and 10 folds at 48-hours and 72 hours drought treatment (Figure 3a.).

The expression of *SoP5CS2* did not significantly increase during drought stress. *SoP5CS2* transcript was induced to achieve the highest ratio, 3.3 folds, at 24-hours drought stress. The expression of *SoP5CS2* transcript was down-regulated to 1.4 folds at 48-hours drought stress. The gene expression was increased again up to 2.8 folds at 72-hours treatment (Figure 3b.). The expression of *SoP5CS1* was compared to *SoP5CS2* of treated plant during drought condition (Figure 4). Hence, the expression of *SoP5CS2*. The expression pattern of *SoP5CS2* genes were similar to *SbP5CS3* genes.

# Journal of Tropical Crop Science Vol. 1 No. 1, June 2014 www.j-tropical-crops.com

a staat		
SOF5CS1	MGRGGIGGSAGMTMENADSARAFVKDVKRIIIKVGTAVVTGONGRLAMDRLGSLCEOVKOLNFOGYEVILVTSGAVGVGRORLOVRKLIHSSFADLONPOMNFDGKACAAVGOS	114
	MGRGGIGGAVGMAMENADSARAFVKDVKRIIIKVGTAVVTGQNGRLAMGGLGSLCEQVKQLNFQGYEVILVTSGAVGVGRQRLQYRKLIHSSFADLQNPQMNFDGKACAAVGQS	
		114
	MGRGGIGGAGLVAAVAKADVENTDSTRGFVKDVKRIIIKVGTAVVTGPNGRLAMGRLGALCEQVKQLNFEGYEVILVTSGAVGVGRQRLKYRKLVNSSFADLQNPQMDMDGKACAAVGQS	120
SoP5CS2	MATADRTRAFMKDVKRVIIKVGTAVVTRHDGRLALGRLGALCEQVKELNALGYEVIIVTSGAVGVGKQRLKYRKLVNSSFADLQKPQMELDGKACAAVGQS	101
SbP5CS2		101
OsP5CS1		101
AtP5CS1		
	MEELDRSRAFARDVKRIVVKVGTAVVTGKGGRLALGRLGALCEQLAELNSDGFEVILVSGAVGLGRQELRYRQLVNSSFADLQKPQTELDGKACAGVGQS	101
AtP5CS2		101
	ATP Binding Site	
0.05001		0.24
	GLMAIYDTLFSQLDVTSSQLLVTDRUFKDPSFGDQLRETVFPLLNLKVIPLFNENDAIST RRQPYEDSSGIFWDNDSLAALLAAELNADLLIMLSDVEGLYSGPPSDPQSKIIHTYVNEK	
	GLMAICDTLFSQLDVTSSQLLVTDRDFDP5FGDQLRETVFALLNLKVIPLFNENDAIST RRQSDEDSSGVFWDNDSLAALLAAELNADLLIMLSDVEGLYSGPPSDPQSKTIHTYVNEK	234
OsP5CS2	VIMAIYDTLFSQLDVTSSQLLVTDRIFMDPSFGNQLRETVNSLLDLKVIPVFNENDAIST RRQPYEDSSGIFMDNDSLARLLAQELKADLLIMLSDVEGLYSGPPSDPQSKIIHTYVHEQ	240
SoP5CS2	GIMALYDMLFTQLDVSSSQLLVTDSIFENPNFRERLRETVESLLDLKVVPIFNENDAISTRKAPYEDSSGIFRDNDSLAGLLAIELKADLLVLLSDVDGLYNGPPSEPQSKIIHTYIKEK	221
SbP5CS2	GLMALYDMLFTQLDVSSSQLLVTDSDFENPNFRERLRETVESLLDLKVVPIFNENDAIST RKAPYEDSSGIFWDNDSLAGLLAIELKADLLVLLSDVDGLYSGPPSEPQSKIIHTYIKEK	221
	GLMALYDMLFNQLDVSSSQLLVTDSIFENPKFREQLTETVESLLDLKVIPIFNENDAIST RKAPYEDSSGIFWDWDSLAGLLALELKADLLILLSDVDGLYSGPPSEPSSKIIHTYIKEK	
	SLMAYYETMFDQLDVTAAQLLVNDSSFRDKDFRKQLNETVKSMLDLRVIPIFNENDAIST RRAPYQDSSGIFWDNDSLAALLALELKADLLILLSDVEGLYTGPPSDPNSKLIHTFVKEK	
AtP5CS2	SLMAYYETMFDQLDVTVAQMLVTDS4FRDKDFRKQLSETVKAMLRMRVIPVFNENDAIST RRAPYKDSTGIFWDNDSLAALLSLELKADLLILLSDVEGLYTGPPSDSTSKLIHTFIKEK	221
	feedback inhibition Leu Zipper Domain residu	
0.05001		254
	HGKLISFGEKSNVGRGGMQAKVAATANAASKGVPVVIASGFATDSIIKVLKGEKIGTLFH NEANLWECSKEATAREMAVAARDCSRRLQKLSSEERKKILLDIADALEANEDAIRSENEA	1.
	HGKLISFGEKSNVGRGGMQAKVAAAANAASKGVPVVIASGFATDSIIKVLKGEKIGTLFH NEANLWECSKEATAREMAVAARDCSRRLQKLSPDERKKILLDIADALEANEGAIRSENEA	
	HGKLISFGEKSRVGRGGMQAKVAAAFTASSKGIPVVIASGFAIDSIIKVMRGEKIGTLFH REANQMGCSKEATAREMAVAARDCSRHLQKLSSEERKKILLDIADALEANEDLITSENQA	
SoP5CS2	HHNEITFGDK\$RVGRGGMTÄKVKAAFVASNSGTPVVITSGFASQSILRVLQGEKIGTLFH KDASLWEPSKDVSAREMAVSARECSRRLQNLSSDERKKILLDVADALEENEDLIKTENEA	341
SbP5CS2	HHNEITFGDKSRVRRGGMTAKVKAAFVASNSGTPVVITR-FASQSIVRVLQGEKIGTLFH KDASLWEPSKDVSAREMALGARESSRRLQNLSSDERKKILLDVADALEENVDLIRTENEI	340
	HQQEITFGDXSRVGRGGMTAKVKAAVLASNSGTPVVITSGFENRSILKVLHGEKIGTLFH KNANLWESSKDVSTREMAVAARDCSRHLQNLSSEERKKILLDVADALEANEDLIKSENEA	
	HQDEITFGDKSRLGRGGMTAKVKAAVNAAYAGIPVIITSGYSAENIDKVLRGLRVGTLFH QDARLMAPITDSNARDMAVAARESSRKLQALSSEDRKKILLDIADALEANVTTIKAENEL	
AtP5CS2	HQDEITFGEKSKLGRGGMTAKVKAAVNAAYGGVPVIITSGYAAENISKVLRGLRVGTLFH QDAHLWAPVVDTTSRDMAVAARESSRKLQALSSEDRKQILHDIANALEVNEKTIKAENDL	341
	Glu-5-Kinase Domain	
SoP5CS1	DVEAAQAAGYEKSLVARMTLKPGKITNLARSICAIADMEDPISHTLKRTEVAKDLVFEKA YCPLGVLLIIFESRPDALVQIASLAIRSGNGLLLKGGKEAMRSNTILHKVITGVIPDIVG	474
Shp5cs1	DVEAAQGAGYEKSLVARMTLKPGKITNLARSIRAIADMEDPISHTLKRTEVAKDLVFEKA YCPLGVLLIIFESRPDALVQIASLAIRSGNGLLLKGGKEAMRSNAILHKVITGVIPDIVG	
OoDECCO	DLDLAQDIGYDKSLVARMTIKPGKIKSLAGSIREIADMEDPISHTLKRTEVAKDLVFEKTYCPLGVLLIIFESRPDALVQIASLAIRSGNGLLLKGGKEAMRSNTILHKVITGAIPDVVG	4/4
0313032	DEDUCTORDAWANT AF ON A SUBJOACE ADVECTOR SUBJOACE AND A	480
SOP5CS2	DVAAAQDAGYERSLIARLTLKPGEIASLVKSIRTLAHMEDPINQILKRTEVAEDLVLEKT SCPLGVLLIVFESRPDALVQIASLAIRSGNGLLLKGGKEAMRSNTVLHKVITGAIPSNVG	461
SbP5CS2	DVSAAQEAGYEPSLVARLTLKPGKIASLAKSIRTLAYMEDPINQIIKRTEVAEDLVLEKT SCPLGVLLIVFESRPDALVQIASLAIRSGNGLLLKGGKEAMRSNTILHKVITSAIPSNVG	460
ALBERCH!		1.0.0
OSF2C21	DVAAAQVAGYEKPLVARLTIKPGKIASLAKSIRTLANMEDPINQILKKTEVADDLVLEKT SCPLGVLLIVFESRPDALVQIASLAIRSGNGLLKGGKEAIRSNTILHKVITDAIPPNVG	461
AtP5CS1	DVAAAQVAGIEKPLVAKLIIKPGKIASLAKSIKILANMEDPINQILKKIEVADDLVLEKI SCPLGVLLIVFESRPDALVQIASLAIRSGNGLLLKGGKEAIRSNIILHKVIIDAIPENVG DVAAAQVAGIEKPLVAKLIIKPGKIASLAKSIKILANMEDPIGRVLKKIEVADGLVLEKI SSPLGVLLIVFESRPDALVQIASLAIRSGNGLLLKGGKEARRSNAILHKVIIDAIPETVG	461
AtP5CS1	DVAAAQVAGIEKPLVARLTIKPSKIASLARSINTLARMEDPINQILKKIEVADDUVLENT SCPLGVLLIVFESRPDALVQIASLAIRSSNGLLLKGGKEAIRSNTILHKVITDAIPENVG DVASAQEAGLEESMVARLVMTPGKISSLAASVRKLALMEDPIGRVLKKTEVADGLVLEKT SSPLGVLLIVFESRPDALVQIASLAIRSGNGLLLKGGKEARRSNAILHKVITDAIPETVG DVAAAQEAGYEESLVARLVMKPGKISSLAASVRQLAEMEDPIGRVLKKTQVADDLILEKT SSPIGVLLIVFESRPDALVQIASLAIRSGNGLLLKGGKEARRSNAILHKVITDAIPETVG	461 461
AtP5CS1	DVASAQEAGLEESMVARLVMTPGKISSLAASVRKLADMEDPIGRVLKKTEVADGLVLEKT SSPLGVLLIVFESRPDALVQIASLAIRSGNGLLLKGGKEARRSNAILHKVITDAIPETVG DVAAAQEAGYEESLVARLVMKPGKISSLAASVRQLAEMEDPIGRVLKKTQVADDLILEKT SSPIGVLLIVFESRPDALVQIASLAIRSGNGLLLKGGKEARRSNAILHKVITDAIPETVG	461 461
AtP5CS1 AtP5CS2	DVASAQEAGLEESMVARLVMTPGKISSLAASVRKLADMEDPIGRVLKKTEVADGLVLEKT SSPLGVLLIVFESRPDALVQIASLAIRSGNGLLLKGGKEARRSNAILHKVITDAIPETVG DVAAAQEAGYEESLVARLVMKPGKISSLAASVRQLAEMEDPIGRVLKKTQVADDLILEKT SSPIGVLLIVFESRPDALVQIASLAIRSGNGLLLKGGKEARRSNAILHKVITDAIPETVG NAD(P)H Binding Site	461 461 461
AtP5CS1 AtP5CS2 SoP5CS1	DVASAQEAGLEESMVARLVMTPGKISSLAASVRKLADMEDPIGRVLKKTEVADGLVLEKT SSPLGVLLIVFESRPDALVQIASLAIRSGNGLLLKGGKEARRSNAILHKVITDAIPETVG DVAAAQEAGYEESLVARLVMKPGKISSLAASVRQLAEMEDPIGRVLKKTQVADDLILEKT SSPIGVLLIVFESRPDALVQIASLAIRSGNGLLLKGGKEARRSNAILHKVITDAIPETVG NAD(P)H Binding Site KKLIGHVTSKDEIADLLALDDVIDLVIPRGSKNLVSQIKATTKIPVLGHADGICHVYIDK SADMDMAKRIVLDAKVDYPAACNAMETLLVHKDLNKSEGLDDLLVELEKEGVVIYGGPVA	461 461 461
AtP5CS1 AtP5CS2 SoP5CS1	DVASAQEAGLEESMVARLVMTPGKISSLAASVRKLADMEDPIGRVLKKTEVADGLVLEKT SSPLGVLLIVFESRPDALVQIASLAIRSGNGLLLKGGKEARRSNAILHKVITDAIPETVG DVAAAQEAGYEESLVARLVMKPGKISSLAASVRQLAEMEDPIGRVLKKTQVADDLILEKT SSPIGVLLIVFESRPDALVQIASLAIRSGNGLLLKGGKEARRSNAILHKVITDAIPETVG NAD(P)H Binding Site KKLIGHVTSKDEIADLLALDDVIDLVIPRGSKNLVSQIKATTKIPVLGHADGICHVYIDK SADMDMAKRIVLDAKVDYPAACNAMETLLVHKDLNKSEGLDDLLVELEKEGVVIYGGPVA KKLIGHVTSKDEIADLLALDDVIDLVIPRGSKNLVSQIKATTKIPVLGHAGGICHVYIDK SADMDMAKRIVLGAKVDYPAACNAMETLLVHKDLNKSEGLDDLLVELEKEGVVIYGGPVA	461 461 461 594 594
AtP5CS1 AtP5CS2 SoP5CS1 SbP5CS1	DVASAQEAGLEESMVARLVMTPGKISSLAASVRKLADMEDPIGRVLKKTEVADGLVLEKT SSPLGVLLIVFESRPDALVQIASLAIRSGNGLLLKGGKEARRSNAILHKVITDAIPETVG DVAAAQEAGYEESLVARLVMKPGKISSLAASVRQLAEMEDPIGRVLKKTQVADDLILEKT SSPIGVLLIVFESRPDALVQIASLAIRSGNGLLLKGGKEARRSNAILHKVITDAIPETVG NAD(P)H Binding Site KKLIGHVTSKDEIADLLALDDVIDLVIPRGSKNLVSQIKATTKIPVLGHADGICHVYIDK SADMDMAKRIVLDAKVDYPAACNAMETLLVHKDLNKSEGLDDLLVELEKEGVVIYGGPVA	461 461 461 594 594
AtP5CS1 AtP5CS2 SoP5CS1 SbP5CS1 OsP5CS2	DVASAQEAGLEESMVARLVMTPGKISSLAASVRKLADMEDPIGRVLKKTEVADGLVLEKT SSPLGVLLIVFESRPDALVQIASLAIRSGNGLLLKGGKEARRSNAILHKVITDAIPETVG DVAAAQEAGYEESLVARLVMKPGKISSLAASVRQLAEMEDPIGRVLKKTQVADDLILEKT SSPIGVLLIVFESRPDALVQIASLAIRSGNGLLLKGGKEARRSNAILHKVITDAIPETVG NAD(P)H Binding Site KKLIGHVTSKDEIADLLALDDVIDLVIPRGSKNLVSQIKATTKIPVLGHADGICHVYIDK SADMDMAKRIVLDAKVDYPAACNAMETLLVHKDLNKSEGLDDLLVELEKEGVVIYGGPVA KKLIGHVTSKDEIADLLALDDVIDLVIPRGSKNLVSQIKATTKIPVLGHAGGICHVYIDK SADMDMAKRIVLGAKVDYPAACNAMETLLVHKDLNKSEGLDDLLVELEKEGVVIYGGPVA	461 461 594 594
AtP5CS1 AtP5CS2 SoP5CS1 SbP5CS1 DsP5CS2 SoP5CS2	DVASAQEAGLEESMVARLVMTPGKISSLAASVRKLADMEDPIGRVLKKTEVADGLVLEKT SSPLGVLLIVFESRPDALVQIASLAIRSGNGLLLKGGKEARRSNAILHKVITDAIPETVG DVAAAQEAGYEESLVARLVMKPGKISSLAASVRQLAEMEDPIGRVLKKTQVADDLILEKT SSPIGVLLIVFESRPDALVQIASLAIRSGNGLLLKGGKEARRSNAILHKVITDAIPETVG NAD(P)H Binding Site KKLIGEVTSKDEIADLLALDDVIDLVIPRGSKNLVSQIKATTKIPVLGHADGICHVYIDK SADMDMAKRIVLDAKVDYPAACNAMETLLVHKDLNKSEGLDDLLVELEKEGVVIYGGPVA KKLIGEVTSKDEIADLLALDDVIDLVIPRGSKNLVSQIKATTKIPVLGHADGICHVYIDK SADMDMAKRIVLGAKVDYPAACNAMETLLVHKDLNKSEGLDDLLVELEKEGVVIYGGPVA KKLIGEVTSKDEIADLLALDDVIDLVIPRGSKNLVSQIKATTKIPVLGHADGICHVYIDK SADMDMAKRIVLGAKVDYPAACNAMETLLVHKDLNKSEGLDDLLVELEKEGVVIYGGPVA KKLIGEVTSKDEIADLLKLDDVIDLVIPRGSKNLVSQIKATTKIPVLGHADGICHVYIDK SADMDMAKRIVLGAKVDYPAACNAMETLLVHKDLNKSEGLDDLLVELEKEGVVIYGGPVA	461 461 594 594 600 581
AtP5CS1 AtP5CS2 SoP5CS1 SbP5CS1 OsP5CS2 SoP5CS2 SbP5CS2	DVAAAQEAGLEESMVARLVMTPGKISSLAASVRKLADMEDPIGRVLKKTEVADGLVLEKT SSPLGVLLIVFESRPDALVQIASLAIRSGNGLLLKGGKEARRSNAILHKVITDAIPETVG DVAAAQEAGYEESLVARLVMKPGKISSLAASVRQLAEMEDPIGRVLKKTQVADDLILEKT SSPIGVLLIVFESRPDALVQIASLAIRSGNGLLLKGGKEARRSNAILHKVITDAIPETVG NAD(P)H Binding Site KKLIGEVTSKDEIADLLALDDVIDLVIPRGSKNLVSQIKATTKIPVLGHADGICHVYIDK SADMDMAKRIVLDAKVDYPAACNAMETLLVHKDLNKSEGLDDLLVELEKEGVVIYGGPVA KKLIGEVTSKDEIADLLALDDVIDLVIPRGSKNLVSQIKATTKIPVLGHAGGICHVYIDK SADMDMAKRIVLGAKVDYPAACNAMETLLVHKDLNKSEGLDDLLVELEKEGVVIYGGPVA KKLIGEVTSKDEIADLLALDDVIDLVIPRGSKNLVSQIKATTKIPVLGHAGGICHVYIDK SADMDMAKRIVLGAKVDYPAACNAMETLLVHKDLNKSEGLDDLLVELEKEGVVIYGGPVA KKLIGEVTSKDEIADLLKLDDVIDLVIPRGSNKLVSQIKATTKIPVLGHADGICHVYIDK SADMDMAKRIVLGAKVDYPAACNAMETLLVHKDLNKSEGLDDLLVELEKEGVVIYGGPVA EKLIGEVTSRDEIADLLKLDDVIDLVIPRGSNKLVSQIKTSTKIPVLGHADGICHVYIDK SADMNMAKRIVLDAKVDYPAACNAMETLLVHKDLIKRPGLEDLLLSLKTEGVTIYGGPVA	461 461 594 594 600 581 580
AtP5CS1 AtP5CS2 SoP5CS1 SbP5CS1 OsP5CS2 SoP5CS2 SbP5CS2 OsP5CS2 OsP5CS1	DVAAAQEAGLEESMVARLVMTPGKISSLAASVRKLADMEDPIGRVLKKTEVADGLVLEKT SSPLGVLLIVFESRPDALVQIASLAIRSGNGLLLKGGKEARRSNAILHKVITDAIPETVG DVAAAQEAGYEESLVARLVMKPGKISSLAASVRQLAEMEDPIGRVLKKTQVADDLILEKT SSPIGVLLIVFESRPDALVQIASLAIRSGNGLLLKGGKEARRSNAILHKVITDAIPETVG NAD(P)H Binding Site KKLIGHVTSKDEIADLLALDDVIDLVIPRGSKNLVSQIKATTKIPVLGHADGICHVYIDK SADMDMAKRIVLDAKVDYPAACNAMETLLVHKDLNKSEGLDDLLVELEKEGVVIYGGPVA KKLIGHVTSKDEIADLLALDDVIDLVIPRGSKNLVSQIKATTKIPVLGHADGICHVYIDK SADMDMAKRIVLGAKVDYPAACNAMETLLVHKDLNKSEGLDDLLVELEKEGVVIYGGPVA KKLIGHVTSKDEIADLLALDDVIDLVIPRGSKNLVSQIKATTKIPVLGHADGICHVYIDK SADMDMAKRIVLGAKVDYPAACNAMETLLVHKDLNKSEGLDDLLVELEKEGVVIYGGPVA KKLIGLVTSKDEIADLLKLDDVIDLVIPRGSNKLVSQIKATTKIPVLGHADGICHVYIDK SADMDMAKRIVLGAKVDYPAACNAMETLLVHKDLNRFEGLDDLLVELEKEGVVIYGGPVA EKLIGLVTSRDEIADLLKLDDVIDLVIPRGSNKLVSQIKTSTKIPVLGHADGICHVYIDK SADMNMAKRIVLDAKVDYPAACNAMETLLVHKDLINRFGLDLLLSLKTEGVTIYGGPVA EKLIGLVTSRDEIADLLKLDDVIDLVIPRGSNKLVSQIKSTKIPVLGHADGICHVYIDK SADMNMAKRIVLDAKIDYPAACNAMETLLVHKDLINRFGLDLLLALKTEGVTIYGGPVA EKLIGLVTSRDEIADLLKLDDVIDLVIPRGSNKLVSQIKSTKIPVLGHADGICHVYIDK SADMNMAKRIVLDAKIDYPAACNAMETLLVHKDLINRFGLDLLLALKTEGVAIYGGPVA	461 461 594 594 600 581 580 581
AtP5CS1 AtP5CS2 SoP5CS1 SbP5CS1 OsP5CS2 SoP5CS2 SbP5CS2 OsP5CS2 OsP5CS1 AtP5CS1	DVAAAQEAGLEESMVARLVMTPGKISSLAASVRKLADMEDPIGRVLKKTEVADGLVLEKT SSPLGVLLIVFESRPDALVQIASLAIRSGNGLLLKGGKEARRSNAILHKVITDAIPETVG DVAAAQEAGYEESLVARLVMKPGKISSLAASVRQLAEMEDPIGRVLKKTQVADDLILEKT SSPIGVLLIVFESRPDALVQIASLAIRSGNGLLLKGGKEARRSNAILHKVITDAIPETVG NAD(P)H Binding Site KKLIGEVTSKDEIADLLALDDVIDLVIPRGSKNLVSQIKATTKIPVLGHADGICHVYIDK SADMDMAKRIVLDAKVDYPAACNAMETLLVHKDLNKSEGLDDLLVELEKEGVVIYGGPVA KKLIGEVTSKDEIADLLALDDVIDLVIPRGSKNLVSQIKATTKIPVLGHAGGICHVYIDK SADMDMAKRIVLGAKVDYPAACNAMETLLVHKDLNKSEGLDDLLVELEKEGVVIYGGPVA KKLIGEVTSKDEIADLLALDDVIDLVIPRGSKNLVSQIKATTKIPVLGHAGGICHVYIDK SADMDMAKRIVLGAKVDYPAACNAMETLLVHKDLNKSEGLDDLLVELEKEGVVIYGGPVA KKLIGEVTSKDEIADLLKLDDVIDLVIPRGSNKLVSQIKATTKIPVLGHADGICHVYIDK SADMDMAKRIVLGAKVDYPAACNAMETLLVHKDLNKSEGLDDLLVELEKEGVVIYGGPVA EKLIGEVTSRDEIADLLKLDDVIDLVIPRGSNKLVSQIKSTKIPVLGHADGICHVYIDK SADMNMAKRIVLDAKVDYPAACNAMETLLVHKDLIKAPGLEDLLLSLKTEGVTIYGGPVA EKLIGEVTSRDEIADLLKLDDVIDLVIPRGSNKLVSQIKSTKIPVLGHADGICHVYIDK SADMNMAKRIVLDAKIDYPAACNAMETLLVHKDLIKAPGLEDLLLSLKTEGVTIYGGPVA EKLIGEVTSRDEIADLLKLDDVIDLVIPRGSNKLVSQIKSTKIPVLGHADGICHVYIDK SADMNMAKRIVLDAKIDYPAACNAMETLLVHKDLIKAPGLEDLLLALKTEGVAIYGGPVA EKLIGEVTSRDEIADLLKLDDVIDLVIPRGSNKLVSQIKSTKIPVLGHADGICHVYIDK SADMNMAKRIVLDAKIDYPAACNAMETLLVHKDLIKAPGLEDLLLALKTEGVAIYGGPVA	461 461 594 594 600 581 580 581 578
AtP5CS1 AtP5CS2 SoP5CS1 SbP5CS1 OsP5CS2 SoP5CS2 SbP5CS2 OsP5CS2 OsP5CS1 AtP5CS1	DVAAAQEAGLEESMVARLVMTPGKISSLAASVRKLADMEDPIGRVLKKTEVADGLVLEKT SSPLGVLLIVFESRPDALVQIASLAIRSGNGLLLKGGKEARRSNAILHKVITDAIPETVG DVAAAQEAGYEESLVARLVMKPGKISSLAASVRQLAEMEDPIGRVLKKTQVADDLILEKT SSPIGVLLIVFESRPDALVQIASLAIRSGNGLLLKGGKEARRSNAILHKVITDAIPETVG NAD(P)H Binding Site KKLIGHVTSKDEIADLLALDDVIDLVIPRGSKNLVSQIKATTKIPVLGHADGICHVYIDK SADMDMAKRIVLDAKVDYPAACNAMETLLVHKDLNKSEGLDDLLVELEKEGVVIYGGPVA KKLIGHVTSKDEIADLLALDDVIDLVIPRGSKNLVSQIKATTKIPVLGHADGICHVYIDK SADMDMAKRIVLGAKVDYPAACNAMETLLVHKDLNKSEGLDDLLVELEKEGVVIYGGPVA KKLIGHVTSKDEIADLLALDDVIDLVIPRGSKNLVSQIKATTKIPVLGHADGICHVYIDK SADMDMAKRIVLGAKVDYPAACNAMETLLVHKDLNKSEGLDDLLVELEKEGVVIYGGPVA KKLIGLVTSKDEIADLLKLDDVIDLVIPRGSNKLVSQIKATTKIPVLGHADGICHVYIDK SADMDMAKRIVLGAKVDYPAACNAMETLLVHKDLNRFEGLDDLLVELEKEGVVIYGGPVA EKLIGLVTSRDEIADLLKLDDVIDLVIPRGSNKLVSQIKTSTKIPVLGHADGICHVYIDK SADMNMAKRIVLDAKVDYPAACNAMETLLVHKDLINRFGLDLLLSLKTEGVTIYGGPVA EKLIGLVTSRDEIADLLKLDDVIDLVIPRGSNKLVSQIKSTKIPVLGHADGICHVYIDK SADMNMAKRIVLDAKIDYPAACNAMETLLVHKDLINRFGLDLLLALKTEGVTIYGGPVA EKLIGLVTSRDEIADLLKLDDVIDLVIPRGSNKLVSQIKSTKIPVLGHADGICHVYIDK SADMNMAKRIVLDAKIDYPAACNAMETLLVHKDLINRFGLDLLLALKTEGVAIYGGPVA	461 461 594 594 600 581 580 581 578
AtP5CS1 AtP5CS2 SoP5CS1 SbP5CS1 OsP5CS2 SoP5CS2 SbP5CS2 OsP5CS2 OsP5CS1 AtP5CS1	DVAAAQEAGLEESMVARLVMTPGKISSLAASVRKLADMEDPIGRVLKKTEVADGLVLEKT SSPLGVLLIVFESRPDALVQIASLAIRSGNGLLLKGGKEARRSNAILHKVITDAIPETVG DVAAAQEAGYEESLVARLVMKPGKISSLAASVRQLAEMEDPIGRVLKKTQVADDLILEKT SSPIGVLLIVFESRPDALVQIASLAIRSGNGLLLKGGKEARRSNAILHKVITDAIPETVG NAD(P)H Binding Site KKLIGEVTSKDEIADLLALDDVIDLVIPRGSKNLVSQIKATTKIPVLGHADGICHVYIDK SADMDMAKRIVLDAKVDYPAACNAMETLLVHKDLNKSEGLDDLLVELEKEGVVIYGGPVA KKLIGEVTSKDEIADLLALDDVIDLVIPRGSKNLVSQIKATTKIPVLGHAGGICHVYIDK SADMDMAKRIVLGAKVDYPAACNAMETLLVHKDLNKSEGLDDLLVELEKEGVVIYGGPVA KKLIGEVTSKDEIADLLALDDVIDLVIPRGSKNLVSQIKATTKIPVLGHAGGICHVYIDK SADMDMAKRIVLGAKVDYPAACNAMETLLVHKDLNKSEGLDDLLVELEKEGVVIYGGPVA KKLIGEVTSKDEIADLLKLDDVIDLVIPRGSNKLVSQIKATTKIPVLGHADGICHVYIDK SADMDMAKRIVLGAKVDYPAACNAMETLLVHKDLNKSEGLDDLLVELEKEGVVIYGGPVA EKLIGEVTSRDEIADLLKLDDVIDLVIPRGSNKLVSQIKSTKIPVLGHADGICHVYIDK SADMNMAKRIVLDAKVDYPAACNAMETLLVHKDLIKAPGLEDLLLSLKTEGVTIYGGPVA EKLIGEVTSRDEIADLLKLDDVIDLVIPRGSNKLVSQIKSTKIPVLGHADGICHVYIDK SADMNMAKRIVLDAKIDYPAACNAMETLLVHKDLIKAPGLEDLLLSLKTEGVTIYGGPVA EKLIGEVTSRDEIADLLKLDDVIDLVIPRGSNKLVSQIKSTKIPVLGHADGICHVYIDK SADMNMAKRIVLDAKIDYPAACNAMETLLVHKDLIKAPGLEDLLLALKTEGVAIYGGPVA EKLIGEVTSRDEIADLLKLDDVIDLVIPRGSNKLVSQIKSTKIPVLGHADGICHVYIDK SADMNMAKRIVLDAKIDYPAACNAMETLLVHKDLIKAPGLEDLLLALKTEGVAIYGGPVA	461 461 594 594 600 581 580 581 578
AtP5CS1 AtP5CS2 SoP5CS1 SbP5CS1 OsP5CS2 SoP5CS2 SbP5CS2 OsP5CS2 OsP5CS1 AtP5CS2 AtP5CS2	DVASAQEAGLEESMVARLVMTPGKISSLAASVRKLADMEDPIGRVLKKTEVADGLVLEKT SSPLGVLLIVFESRPDALVQIASLAIRSGNGLLLKGGKEARRSNAILHKVITDAIPETVG DVAAAQEAGYEESLVARLVMKPGKISSLAASVRQLAEMEDPIGRVLKKTQVADDLILEKT SSPIGVLLIVFESRPDALVQIASLAIRSGNGLLLKGGKEARRSNAILHKVITDAIPETVG NAD(P)H Binding Site KKLIGHVTSKDEIADLLALDDVIDLVIPRGSKNLVSQIKATTKIPVLGHADGICHVYIDK SADMDMAKRIVLDAKVDYPAACNAMETLLVHKDLNKSEGLDDLLVELEKEGVVIYGGPVA KKLIGHVTSKDEIADLLALDDVIDLVIPRGSKNLVSQIKATTKIPVLGHADGICHVYIDK SADMDMAKRIVLDAKVDYPAACNAMETLLVHKDLNKSEGLDDLLVELEKEGVVIYGGPVA KKLIGHVTSKDEIADLLKLDDVIDLVIPRGSKNLVSQIKATTKIPVLGHADGICHVYIDK SADMDMAKRIVLGAKVDYPAACNAMETLLVHKDLNKSEGLDDLLVELEKEGVVIYGGPVA KKLIGLVTSKDEIADLLKLDDVIDLVIPRGSNKLVSQIKSTKIPVLGHADGICHVYIDK SADMDMAKRIVLDAKVDYPAACNAMETLLVHKDLNRFEGLDDLLVELEKEGVVIYGGPVA EKLIGLVTSRDEIADLLKLDDVIDLVIPRGSNKLVSQIKSTKIPVLGHADGICHVYIDK SADMNMAKRIVLDAKIDYPAACNAMETLLVHKDLINRFEGLDDLLLALKTEGVIYGGPVA EKLIGLVTSRDEIADLLKLDDVIDLVIPRGSNKLVSQIKSTKIPVLGHADGICHVYIDK SADMDMAKRIVLDAKIDYPAACNAMETLLVHKDLINRFGLDDLLLALKTEGVIYGGPVA EKLIGLVTSRDEIADLLKLDDVIDLVIPRGSNKLVSQIKSTKIPVLGHADGICHVYIDK SADMDMAKRIVLDAKIDYPAACNAMETLLVHKDLINRFGLDDLLLALKTEGVIYGGPVA EKLIGLVTSREEIPDLLKLDDVIDLVIPRGSNKLVSQIKNSTKIPVLGHADGICHVYIDK SADMDMAKRIVSDAKLDVPAACNAMETLLVHKDLINRFGLDDLLALKTEGVIYGGPVA EKLIGLVTSREEIPDLLKLDDVIDLVIPRGSNKLVSQIKNSTKIPVLGHADGICHVYIDK SADMDMAKRIVSDAKLDVPAACNAMETLLVHKDLINRFGLDDLLALKTEGVNIYGGPTA GKLIGLVTSREEIPDLLKLDDVIDLVIPRGSNKLVSQIKNSTKIPVLGHADGICHVYDK SGKLDMAKRIVSDAKLDVPAACNAMETLLVHKDLEQNGVTLVQTKGVTLYGGPRA EKLIGLVTSREEIPDLLKLDDVIDLVIPRGSNKLVSQIKNSTKIPVLGHADGICHVYDK SGKLDMAKRIVSDAKLDVPAACNAMETLLVHKDLEQNGVLNELIFALQSNGVTLYGGPRA GKLIGLVTSREEIPDLLKLDDVIDLVIPRGSNKLVSQIKNSTKIPVLGHADGICHVYDK SGKLDMAKRIVSDAKLDVPAACNAMETLLVHKDLEQNGVLNELIFALQSNGVTLYGGPRA LEUZIPPE DOMAIN	461 461 594 594 600 581 580 581 578 581
AtP5CS1 AtP5CS2 SoP5CS1 SbP5CS1 OsP5CS2 SoP5CS2 SoP5CS2 OsP5CS1 AtP5CS2 SoP5CS1	DVASAQEAGLEESMVARLVMTPGKISSLAASVRKLADMEDPIGRVLKKTEVADGLVLEKT SSPLGVLLIVFESRPDALVQIASLAIRSGNGLLLKGGKEARRSNAILHKVITDAIPETVG DVAAAQEAGYEESLVARLVMKPGKISSLAASVRQLAEMEDPIGRVLKKTQVADDLILEKT SSPIGVLLIVFESRPDALVQIASLAIRSGNGLLLKGGKEARRSNAILHKVITDAIPETVG NAD(P)H Binding Site KKLIGHVTSKDEIADLLALDDVIDLVIPRGSKNLVSQIKATTKIPVLGHADGICHVYIDK SADMDMAKRIVLDAKVDYPAACNAMETLLVHKDLNKSEGLDDLLVELEKEGVVIYGGPVA KKLIGHVTSKDEIADLLALDDVIDLVIPRGSKNLVSQIKATTKIPVLGHADGICHVYIDK SADMDMAKRIVLDAKVDYPAACNAMETLLVHKDLNKSEGLDDLLVELEKEGVVIYGGPVA KKLIGHVTSKDEIADLLKLDDVIDLVIPRGSNKLVSQIKATTKIPVLGHADGICHVYIDK SADMDMAKRIVLDAKVDYPAACNAMETLLVHKDLNKSEGLDDLLVELEKEGVVIYGGPVA EKLIGLVTSRDEIADLLKLDDVIDLVIPRGSNKLVSQIKATTKIPVLGHADGICHVYIDK SADMDMAKRIVLDAKVDYPAACNAMETLLVHKDLNRFEGLDDLLVELEKEGVVIYGGPVA EKLIGLVTSRDEIADLLKLDDVIDLVIPRGSNKLVSQIKASTKIPVLGHADGICHVYIDK SADMNMAKRIVLDAKIDYPAACNAMETLLVHKDLINRFGLEDLLLLALKTEGVIYGGPVA EKLIGLVTSRDEIADLLKLDDVIDLVIPRGSNKLVSQIKASTKIPVLGHADGICHVYIDK SADMNMAKRIVLDAKIDYPAACNAMETLLVHKDLINRFGLEDLLLALKTEGVIYGGPVA EKLIGLVTSRDEIADLLKLDDVIDLVIPRGSNKLVSQIKNSTKIPVLGHADGICHVYIDK SADMNMAKRIVLDAKIDIPAACNAMETLLVHKDLINRFGLEDLLLALKTEGVIYGGPVA GKLIGLVTSREEIPDLLKLDDVIDLVIPRGSNKLVSQIKNSTKIPVLGHADGICHVYDK SGKLDMAKRIVSDAKLDYPAACNAMETLLVHKDLINRFGLEDLLALKTEGVIYGGPVA GKLIGLVTSREEIPDLLKLDDVIDLVIPRGSNKLVSQIKNSTKIPVLGHADGICHVYDK SGKLDMAKRIVSDAKLDYPAACNAMETLLVHKDLEQNGVTLYGGPVA Leu Zipper Domain HDKLKVPKVDSFRHEYSSMACTLEFVDDVQSAIDHINRYGSAHTDCIITTDESAAEAFLQ QVDSAAVFMNASTRFCDGARFGLGAEVGISTGRIHARGPVGVDJLLTRCILRGSGQVVN	461 461 594 594 600 581 580 581 578 581 714
AtP5CS1 AtP5CS2 SoP5CS1 SDP5CS1 OSP5CS2 SoP5CS2 SbP5CS2 AtP5CS2 AtP5CS2 SoP5CS1 SbP5CS1	DVASAQEAGLEESMVARLVMTPGKISSLAASVRKLALMEDPIGRVLKKTEVADGLVLEKT SSPLGVLLIVFESRPDALVQIASLAIRSGNGLLLKGGKEARRSNAILHKVITDAIPETVG DVAAAQEAGYEESLVARLVMKPGKISSLAASVRQLAEMEDPIGRVLKKTQVADDLILEKT SSPIGVLLIVFESRPDALVQIASLAIRSGNGLLLKGGKEARRSNAILHKVITDAIPETVG NAD(P)H Binding Site KKLIGHVTSKDEIADLLALDDVIDLVIPRGSKNLVSQIKATTKIPVLGHADGICHVYIDK SADMDMAKRIVLDAKVDYPAACNAMETLLVHKDLMKSEGLDDLLVELEKEGVVIYGGPVA KKLIGHVTSKDEIADLLALDDVIDLVIPRGSKNLVSQIKATTKIPVLGHADGICHVYIDK SADMDMAKRIVLDAKVDYPAACNAMETLLVHKDLMKSEGLDDLLVELEKEGVVIYGGPVA KKLIGHVTSKDEIADLLKLDDVIDLVIPRGSNKLVSQIKATTKIPVLGHADGICHVYIDK SADMDMAKRIVLDAKVDYPAACNAMETLLVHKDLMKSEGLDDLLVELEKEGVVIYGGPVA EKLIGIVTSRDEIADLLKLDDVIDLVIPRGSNKLVSQIKATTKIPVLGHADGICHVYIDK SADMDMAKRIVLDAKVDYPAACNAMETLLVHKDLMKSEGLDDLLVELEKEGVVIYGGPVA EKLIGIVTSRDEIADLLKLDDVIDLVIPRGSNKLVSQIKASTKIPVLGHADGICHVYIDK SADMDMAKRIVLDAKVDYPAACNAMETLLVHKDLIKRGLIKPGLEDLLLSLKTEGVIYGGPVA EKLIGIVTSRDEIADLLKLDDVIDLVIPRGSNKLVSQIKASTKIPVLGHADGICHVYIDK SADMDMAKRIVLDAKIDHPAACNAMETLLVHKDLINAFGLEDLLLALKTEGVIYGGPVA EKLIGIVTSRDEIADLLKLDDVIDLVIPRGSNKLVSQIKNSTKIPVLGHADGICHVYIDK SADMNMAKRIVDAKIDYPAACNAMETLLVHKDLIKADLIKPGLEDLLLALKTEGVIYGGPVA GKLIGIVTSREEIPDLLKLDDVIDLVIPRGSNKLVSQIKNSTKIPVLGHADGICHVYIDK SADMNMAKRIVSDAKLDYPAACNAMETLLVHKDLIKADLAKDVINGGVIYGGPVA GKLIGIVTSREEIPDLLKLDDVIDLVIPRGSNKLVSQIKNSTKIPVLGHADGICHVYDK SGKLDMAKRIVSDAKLDYPAACNAMETLLVHKDLEQNGVTLNGGPTA GKLIGIVTSREEIPDLLKLDDVIDLVIPRGSNKLVSQIKNSTKIPVLGHADGICHVYDK SGKLDMAKRIVSDAKLDYPAACNAMETLLVHKDLEQNGFLDLLVALKTEGVNIYGGPRA HDKLKVPKVDSFRHEYSSMACTLEFVDDVQSAIDHINRYGSAHTDCIITTDESAAEAFLQ QVDSAAVFMNASTRFCDGARFGLGAEVGISTGRIHARGPVGVDSLLTRCILRGSGQVVN HDKLKVPKVDSFRHEYSSMACTLEFVDDVQSAIDHINRYGSAHTDCIITTDESAAEAFLQ QVDSAAVFMNASTRFCDGTRFGLGAEVGISTGRIHARGPVGVDSLLTRCILRGSGQVVN	461 461 594 594 600 581 580 581 578 581 714 714
AtP5CS1 AtP5CS2 SoP5CS1 SbP5CS1 OsP5CS2 SoP5CS2 SbP5CS2 OsP5CS1 AtP5CS2 SoP5CS1 SbP5CS1 SbP5CS1 OsP5CS2	DVASAQEAGLEESMVARLVMTPGKISSLAASVRKLALMEDPIGRVLKKTEVADGLVLEKT SSPLGVLLIVFESRPDALVQIASLAIRSGNGLLLKGGKEARRSNAILHKVITDAIPETVG DVAAAQEAGYEESLVARLVMKPGKISSLAASVRQLAEMEDPIGRVLKKTQVADDLILEKT SSPIGVLLIVFESRPDALVQIASLAIRSGNGLLLKGGKEARRSNAILHKVITDAIPETVG NAD(P)H Binding Site KKLIGHVTSKDEIADLLALDDVIDLVIPRGSKNLVSQIKATTKIPVLGHADGICHVYIDK SADMDMAKRIVLDAKVDYPAACNAMETLLVHKDLNKSEGLDDLLVELEKEGVVIYGGPVA KKLIGHVTSKDEIADLLALDDVIDLVIPRGSKNLVSQIKATTKIPVLGHADGICHVYIDK SADMDMAKRIVLGAKVDYPAACNAMETLLVHKDLNKSEGLDDLLVELEKEGVVIYGGPVA KKLIGHVTSKDEIADLLKLDDVIDLVIPRGSKNLVSQIKATTKIPVLGHADGICHVYIDK SADMDMAKRIVLGAKVDYPAACNAMETLLVHKDLNKSEGLDDLLVELEKEGVVIYGGPVA EKLIGUVTSKDEIADLLKLDDVIDLVIPRGSNKLVSQIKATKIPVLGHADGICHVYIDK SADMDMAKRIVLDAKVDYPAACNAMETLLVHKDLNKSEGLDDLLVELEKEGVVIYGGPVA EKLIGUVTSKDEIADLLKLDDVIDLVIPRGSNKLVSQIKASTKIPVLGHADGICHVYIDK SADMDMAKRIVLDAKVDYPAACNAMETLLVHKDLIKPGLDDLLALKTEGVIYGGPVA EKLIGUVTSRDEIADLLKLDDVIDLVIPRGSNKLVSQIKASTKIPVLGHADGICHVYIDK SADMDMAKRIVLDAKIDHPAACNAMETLLVHKDLIKPGLDDLLALKTEGVAIYGGPVA EKLIGUVTSRDEIADLLKLDDVIDLVIPRGSNKLVSQIKNSTKIPVLGHADGICHVYIDK SADMDMAKRIVSDAKLDYPAACNAMETLLVHKDLINRSGLDDLLALKTEGVNIYGGPVA EKLIGUVTSRDEIADLLKLDDVIDLVIPRGSNKLVSQIKNSTKIPVLGHADGICHVYIDK SADMDMAKRIVSDAKLDYPAACNAMETLLVHKDLINRSGLDDLLALKTEGVNIYGGPVA GKLIGUVTSREEIPDLLKLDDVIDLVIPRGSNKLVSQIKNSTKIPVLGHADGICHVYIDK SGKLDMAKRIVSDAKLDYPAACNAMETLLVHKDLEQNAVLNELIFALQSNGVTLVGGPVA GKLIGUVTSREEIPDLLKLDDVIDLVIPRGSNKLVSQIKNSTKIPVLGHADGICHVYDK SGKLDMAKRIVSDAKLDYPAACNAMETLLVHKDLEQNAVLNELIFALQSNGVTLVGGPVA HDKKVPKVDSFRHEYSSMACTLEFVDDVQSAIDHINRYGSAHTDCIITTDESAAEAFLQ QVDSAAVFHNASTRFCDGARFGLGAEVGISTGRIHARGPVGVDSLLTTRCILRGSQVVN HDTKLPKVDSFRHEYSSMACTLEFVDDVQSAIDHINRYGSAHTDCIITTDESAAEAFLQ QVDSAAVFHNASTRFCDGARFGLGAEVGISTGRIHARGPVGVDSLLTTRCILRGSGQVN	461 461 594 594 600 581 580 581 578 581 714 714 720
AtP5CS1 AtP5CS2 SoP5CS1 SbP5CS1 OSP5CS2 SoP5CS2 SbP5CS2 OSP5CS1 AtP5CS2 SoP5CS1 SbP5CS1 OSP5CS1 OSP5CS2 SoP5CS2	DVASAQEAGLEESMVARLVMTPGKISSLAASVRKLADMEDPIGRVLKKTEVADGLVLEKT SSPLGVLLIVFESRPDALVQIASLAIRSGNGLLLKGGKEARRSNAILHKVITDAIPETVG DVAAAQEAGYEESLVARLVMKPGKISSLAASVRQLAEMEDPIGRVLKKTQVADDLILEKT SSPIGVLLIVFESRPDALVQIASLAIRSGNGLLKGGKEARRSNAILHKVITDAIPETVG NAD(P)H Binding Site KKLIGH/TSKDEIADLLALDDVIDLVIPRGSKNLVSQIKATTKIPVLGHADGICHVYIDK SADMDMAKRIVLDAKVDYPAACNAMETLLVHKDLNKSEGLDDLLVELEKEGVVIYGGPVA KKLIGH/TSKDEIADLLKLDDVIDLVIPRGSKNLVSQIKATTKIPVLGHADGICHVYIDK SADMDMAKRIVLDAKVDYPAACNAMETLLVHKDLNKSEGLDDLLVELEKEGVVIYGGPVA KKLIGH/TSKDEIADLLKLDDVIDLVIPRGSKNLVSQIKATTKIPVLGHADGICHVYIDK SADMDMAKRIVLDAKVDYPAACNAMETLLVHKDLNKSEGLDDLLVELEKEGVVIYGGPVA EKLIGLVTSRDEIADLKLDDVIDLVIPRGSKLVSQIKSTKIPVLGHADGICHVYIDK SADMMAKRIVLDAKVDYPAACNAMETLLVHKDLINKSEGLDDLLVELEKEGVVIYGGPVA EKLIGLVTSRDEIADLKLDDVIDLVIPRGSNKLVSQIKSTKIPVLGHADGICHVYIDK SADMNAKRIVLDAKDVPAACNAMETLLVHKDLINKSPGLDDLLLALKTEGVAIYGGPVA EKLIGLVTSRDEIADLKLDDVIDLVIPRGSNKLVSQIKSTKIPVLGHADGICHVYIDK SADMMAKRIVLDAKLDYPAACNAMETLLVHKDLINKSPGLDDLLLALKTEGVAIYGGPVA EKLIGLVTSREEIPDLLKLDDVIDLVIPRGSNKLVSQIKSTKIPVLGHADGICHVYIDK SADMMAKRIVLDAKNDYPAACNAMETLLVHKDLINKSPGLDDLLLALKTEGVAIYGGPVA EKLIGLVTSREEIPDLLKLDDVIDLVIPRGSNKLVSQIKASTKIPVLGHADGICHVYDK SGKLDMAKRIVSDAKLDYPAACNAMETLLVHKDLENAVINELIFALQSNGVTLYGGPVA GKLIGLVTSREEIPDLLKLDDVIDLVIPRGSNKLVSQIKNSTKIPVLGHADGICHVYDK SGKLDMAKRIVSDAKLDYPAACNAMETLLVHKDLENAVINELIFALQSNGVTLYGGPVA HDKLKVPKVDSFRHEYSSMACTLEFVDDVQSAIDHINRYGSAHTDCIITTDESAAEAFLQ QVDSAAVFINASTRFCDGARFGLGAEVGISTGRIHARGPVGVDGLLTTRCILRGSGQVVN HDTKLPKVDSFRHEYSSMACTLEFVDDVQSAIDHINRYGSAHTDCIITTDESAAEAFLQ QVDSAAVFINASTRFCDGARFGLGAEVGISTGRIHARGPVGVDGLLTTRCILRGSGQVVN HDTKLPKNDSFHHEYSSMACTLEFVDDVQSAIDHINRYGSAHTDCIITTDESAAEAFLQ QVDSAAVFINASTRFCDGARFGLGAEVGISTGRIHARGPVGVDGLLTTRCILRGSGQVVN HDTKLPKNDSFHHEYSSMACTLEFVDDVQSAIDHINRYGSAHTDCIITTDGKAAETFLQ VDSAAVFINASTRFCDGARFGLGAEVGISTGRIHARGPVGVGSLLTTRCILRGSGQVVN QELLCIPKADSFHHEYSSMACTLEFVDDVQSAIDHINRYGSAHTDCIITTDGKAAETFLQ QVSAAVFINASTRFCDGARFGLGAEVGISTGRIHARGPVGVGSLLTTRVIMRGSGQVVN	461 461 461 594 594 600 581 580 581 578 581 714 714 720 701
AtP5CS1 AtP5CS2 SoP5CS1 SbP5CS1 OSP5CS2 SoP5CS2 SbP5CS2 OSP5CS1 AtP5CS2 SoP5CS1 SbP5CS1 OSP5CS1 OSP5CS2 SoP5CS2	DVASAQEAGLEESMVARLVMTPGKISSLAASVRKLALMEDPIGRVLKKTEVADGLVLEKT SSPLGVLLIVFESRPDALVQIASLAIRSGNGLLLKGGKEARRSNAILHKVITDAIPETVG DVAAAQEAGYEESLVARLVMKPGKISSLAASVRQLAEMEDPIGRVLKKTQVADDLILEKT SSPIGVLLIVFESRPDALVQIASLAIRSGNGLLLKGGKEARRSNAILHKVITDAIPETVG NAD(P)H Binding Site KKLIGHVTSKDEIADLLALDDVIDLVIPRGSKNLVSQIKATTKIPVLGHADGICHVYIDK SADMDMAKRIVLDAKVDYPAACNAMETLLVHKDLNKSEGLDDLLVELEKEGVVIYGGPVA KKLIGHVTSKDEIADLLALDDVIDLVIPRGSKNLVSQIKATTKIPVLGHADGICHVYIDK SADMDMAKRIVLGAKVDYPAACNAMETLLVHKDLNKSEGLDDLLVELEKEGVVIYGGPVA KKLIGHVTSKDEIADLLKLDDVIDLVIPRGSKNLVSQIKATTKIPVLGHADGICHVYIDK SADMDMAKRIVLGAKVDYPAACNAMETLLVHKDLNKSEGLDDLLVELEKEGVVIYGGPVA EKLIGUVTSKDEIADLLKLDDVIDLVIPRGSNKLVSQIKATKIPVLGHADGICHVYIDK SADMDMAKRIVLDAKVDYPAACNAMETLLVHKDLNKSEGLDDLLVELEKEGVVIYGGPVA EKLIGUVTSKDEIADLLKLDDVIDLVIPRGSNKLVSQIKASTKIPVLGHADGICHVYIDK SADMDMAKRIVLDAKVDYPAACNAMETLLVHKDLIKPGLDDLLALKTEGVIYGGPVA EKLIGUVTSRDEIADLLKLDDVIDLVIPRGSNKLVSQIKASTKIPVLGHADGICHVYIDK SADMDMAKRIVLDAKIDHPAACNAMETLLVHKDLIKPGLDDLLALKTEGVAIYGGPVA EKLIGUVTSRDEIADLLKLDDVIDLVIPRGSNKLVSQIKNSTKIPVLGHADGICHVYIDK SADMDMAKRIVSDAKLDYPAACNAMETLLVHKDLINRSGLDDLLALKTEGVNIYGGPVA EKLIGUVTSRDEIADLLKLDDVIDLVIPRGSNKLVSQIKNSTKIPVLGHADGICHVYIDK SADMDMAKRIVSDAKLDYPAACNAMETLLVHKDLIRAGSUNIVGUNINGGPA GKLIGUVTSREEIPDLLKLDDVIDLVIPRGSNKLVSQIKNSTKIPVLGHADGICHVYDK SGKLDMAKRIVSDAKLDYPAACNAMETLLVHKDLEQNAVINELIFALQSNGVTLVGGPRA GKLIGUVTSREEIPDLLKLDDVIDLVIPRGSNKLVSQIKNSTKIPVLGHADGICHVYDK SGKLDMAKRIVSDAKLDYPAACNAMETLLVHKDLEQNAVLNELIFALQSNGVTLVGGPRA HDKLKVPKVDSFRHEYSSMACTLEFVDDVQSAIDHINRYGSAHTDCIITTDESAAEAFLQ QVDSAAVFHNASTRFCDGARFGLGAEVGISTGRIHARGPVGVDSLLTTRCILRGSQVVN HDTKLPKVDSFRHEYSSMACTLEFVDDVQSAIDHINRYGSAHTDCIITTDESAAEAFLQ QVDSAAVFHNASTRFCDGARFGLGAEVGISTGRIHARGPVGVDSLLTTRCILRGSGQVN	461 461 461 594 594 600 581 580 581 578 581 714 714 720 701
AtP5CS1 AtP5CS2 SoP5CS1 SbP5CS1 OsP5CS2 SoP5CS2 SbP5CS2 OsP5CS1 AtP5CS1 SbP5CS1 SbP5CS1 SbP5CS2 SoP5CS2 SoP5CS2 SbP5CS2	DVASAQEAGLEESMVARLVMTPGKISSLAASVRKLADMEDPIGRVLKKTEVADGLVLEKT SSPLGVLLIVFESRPDALVQIASLAIRSGNGLLLKGGKEARRSNAILHKVITDAIPETVG DVAAAQEAGYEESLVARLVMKPGKISSLAASVRQLAEMEDPIGRVLKKTQVADDLILEKT SSPIGVLLIVFESRPDALVQIASLAIRSGNGLLKGGKEARRSNAILHKVITDAIPETVG NAD(P)H Binding Site KKLIGH/TSKDEIADLLALDDVIDLVIPRGSKNLVSQIKATTKIPVLGHADGICHVYIDK SADMDMAKRIVLDAKVDYPAACNAMETLLVHKDLNKSEGLDDLLVELEKEGVVIYGGPVA KKLIGH/TSKDEIADLLKLDDVIDLVIPRGSKNLVSQIKATTKIPVLGHADGICHVYIDK SADMDMAKRIVLDAKVDYPAACNAMETLLVHKDLNKSEGLDDLLVELEKEGVVIYGGPVA KKLIGH/TSKDEIADLLKLDDVIDLVIPRGSKNLVSQIKATTKIPVLGHADGICHVYIDK SADMDMAKRIVLDAKVDYPAACNAMETLLVHKDLNKSEGLDDLLVELEKEGVVIYGGPVA EKLIGLVTSRDEIADLKLDDVIDLVIPRGSKLVSQIKSTKIPVLGHADGICHVYIDK SADMMAKRIVLDAKVDYPAACNAMETLLVHKDLINKSEGLDDLLVELEKEGVVIYGGPVA EKLIGLVTSRDEIADLKLDDVIDLVIPRGSNKLVSQIKSTKIPVLGHADGICHVYIDK SADMNAKRIVLDAKDVPAACNAMETLLVHKDLINKSPGLDDLLLALKTEGVAIYGGPVA EKLIGLVTSRDEIADLKLDDVIDLVIPRGSNKLVSQIKSTKIPVLGHADGICHVYIDK SADMMAKRIVLDAKLDYPAACNAMETLLVHKDLINKSPGLDDLLLALKTEGVAIYGGPVA EKLIGLVTSREEIPDLLKLDDVIDLVIPRGSNKLVSQIKSTKIPVLGHADGICHVYIDK SADMMAKRIVLDAKNDYPAACNAMETLLVHKDLINKSPGLDDLLLALKTEGVAIYGGPVA EKLIGLVTSREEIPDLLKLDDVIDLVIPRGSNKLVSQIKASTKIPVLGHADGICHVYDK SGKLDMAKRIVSDAKLDYPAACNAMETLLVHKDLENAVINELIFALQSNGVTLYGGPVA GKLIGLVTSREEIPDLLKLDDVIDLVIPRGSNKLVSQIKNSTKIPVLGHADGICHVYDK SGKLDMAKRIVSDAKLDYPAACNAMETLLVHKDLENAVINELIFALQSNGVTLYGGPVA HDKLKVPKVDSFRHEYSSMACTLEFVDDVQSAIDHINRYGSAHTDCIITTDESAAEAFLQ QVDSAAVFINASTRFCDGARFGLGAEVGISTGRIHARGPVGVDGLLTTRCILRGSGQVVN HDTKLPKVDSFRHEYSSMACTLEFVDDVQSAIDHINRYGSAHTDCIITTDESAAEAFLQ QVDSAAVFINASTRFCDGARFGLGAEVGISTGRIHARGPVGVDGLLTTRCILRGSGQVVN HDTKLPKNDSFHHEYSSMACTLEFVDDVQSAIDHINRYGSAHTDCIITTDESAAEAFLQ QVDSAAVFINASTRFCDGARFGLGAEVGISTGRIHARGPVGVDGLLTTRCILRGSGQVVN HDTKLPKNDSFHHEYSSMACTLEFVDDVQSAIDHINRYGSAHTDCIITTDGKAAETFLQ VDSAAVFINASTRFCDGARFGLGAEVGISTGRIHARGPVGVGSLLTTRCILRGSGQVVN QELLCIPKADSFHHEYSSMACTLEFVDDVQSAIDHINRYGSAHTDCIITTDGKAAETFLQ QVSAAVFINASTRFCDGARFGLGAEVGISTGRIHARGPVGVGSLLTTRVIMRGSGQVVN	461 461 461 594 594 600 581 580 581 578 581 714 714 720 701 700
AtP5CS1 AtP5CS2 SoP5CS1 SbP5CS1 osP5CS2 SoP5CS2 SbP5CS2 OsP5CS1 AtP5CS1 AtP5CS1 SoP5CS1 SbP5CS1 OsP5CS2 SbP5CS2 SbP5CS2 SbP5CS2 SbP5CS2 SbP5CS2 SbP5CS2	DVASAQEAGLEESMVARLVMTPGKISSLAASVRKLADMEDPIGRVLKKTEVADGLVLEKT SSPLGVLLIVFESRPDALVQIASLAIRSGNGLLLKGGKEARRSNAILHKVITDAIPETVG DVAAAQEAGYEESLVARLVMKPGKISSLAASVRQLAEMEDPIGRVLKKTQVADDLILEKT SSPLGVLLIVFESRPDALVQIASLAIRSGNGLLLKGGKEARRSNAILHKVITDAIPETVG NAD(P)H Binding Site KKLIGHVTSKDEIADLLALDDVIDLVIPRGSKNLVSQIKATTKIPVLGHADGICHVYIDK SADMDMAKRIVLDAKVDYPAACNAMETLLVHKDLNKSEGLDDLLVELEKEGVVIYGGPVA KKLIGHVTSKDEIADLLALDDVIDLVIPRGSKNLVSQIKATTKIPVLGHADGICHVYIDK SADMDMAKRIVLDAKVDYPAACNAMETLLVHKDLNKSEGLDDLLVELEKEGVVIYGGPVA KKLIGHVTSKDEIADLLKLDDVIDLVIPRGSKNLVSQIKATTKIPVLGHADGICHVYIDK SADMDMAKRIVLDAKVDYPAACNAMETLLVHKDLNKSEGLDDLLVELEKEGVVIYGGPVA EKLIGHVTSKDEIADLLKLDDVIDLVIPRGSNKLVSQIKSTKIPVLGHADGICHVYIDK SADMDMAKRIVLDAKVDYPAACNAMETLLVHKDLNKSEGLDDLLVELEKEGVVIYGGPVA EKLIGHVTSRDEIADLLKLDDVIDLVIPRGSNKLVSQIKSTKIPVLGHADGICHVYIDK SADMDMAKRIVLDAKVDYPAACNAMETLLVHKDLNKSEGLDDLLVELEKEGVIYGGPVA EKLIGHVTSRDEIADLLKLDDVIDLVIPRGSNKLVSQIKSTKIPVLGHADGICHVYIDK SADMDMAKRIVDAACNAMETLLVHKDLNKSEGLDDLLVELEKEGVIYGGPVA EKLIGHVTSRDEIADLLKLDDVIDLVIPRGSNKLVSQIKSTKIPVLGHADGICHVYDK SADMDMAKRIVDAACNAMETLLVHKDLNKSEGLDDLLVALKTEGVNIYGGPVA EKLIGHVTSRDEIADLLKLDDVIDLVIPRGSNKLVSQIKSTKIPVLGHADGICHVYDK SADMDMAKLIVMDAKTDYPAACNAMETLLVHKDLEQNAVLNELIFALQSNGVTLYGGPVA EKLIGHVTSRDEIPDLLKLDDVIDLVIPRGSNKLVSQIKNSTKIPVLGHADGICHVYDK SACNAMAKRIVSDAKLDYPAACNAMETLLVHKDLEQNAVLNELIFALQSNGVTLYGGPVA GKLIGHVTSRDEIPDLKLDDVIDLVIPRGSNKLVSQIKNSTKIPVLGHADGICHVYDK SACNEMASKRFCDGARFGLGAEVGISTGRIHARGPVGVDGLLTTRCILRGSGQVVN HDKLVPFKVDSFRHEYSSMACTLEFVDDVQSAIDHINRYGSAHTDCIITTDESAAEAFLQ QVDSAAVFNNASTRFCDGARFGLGAEVGISTGRIHARGPVGVDGLLTTRCILRGSGQVVN HDTKLPFKVDSFHHEYSSMACTLEFVDDVQSAIDHINRYGSAHTDCIITTDESAAEAFLQ QVDSAAVFNNASTRFCDGARFGLGAEVGISTGRIHARGPVGVDGLLTTRCILRGSGQVVN HDTKLPFKNDSFHHEYSSMACTLEFVDDVQSAIDHINRYGSAHTDCIITTDGKAAETFLQ VDSVAVFNNASTRFSDGARFGLGAEVGISTGRIHARGPVGVDGLLTTRCILRGSGQVVN HDTKLPFKNDSFHHEYSSMACTLEFVDDVQSAIDHINRYGSAHTDCIVTDDKVAETFLR VDSVAVFNNASTRFSDGARFGLGAEVGISTGRIHARGPVGVDGLLTTRVINRGSQQVVN HKALGFFKNDSFHHEYSSMACTLEFVDDVQSAIDHINRYGSAHTDCIVTDDKVAETFLR VDSVAVFNNASTRFSDGARFGLGAEVGISTGRIHARGPVGVGSLLT	461 461 461 594 600 581 580 581 578 581 714 714 720 701 700 701
AtP5CS1 AtP5CS2 SoP5CS1 SbP5CS1 OsP5CS2 SoP5CS2 SoP5CS2 OsP5CS1 AtP5CS1 AtP5CS1 SoP5CS1 OsP5CS2 SoP5CS2 SoP5CS2 SbP5CS2 SbP5CS2 SbP5CS2 SbP5CS2 SbP5CS2 SbP5CS2 SbP5CS2 SbP5CS2	DVASAQEAGLEESMVARLVMTPGKISSLAASVRKLADMEDPIGRVLKKTEVADGLVLEKT SSPLGVLLIVFESRPDALVQIASLAIRSGNGLLLKGGKEARRSNAILHKVITDAIPETVG DVAAAQEAGYEESLVARLVMKPGKISSLAASVRQLAEMEDPIGRVLKKTQVADDLILEKT SSPLGVLLIVFESRPDALVQIASLAIRSGNGLLLKGGKEARRSNAILHKVITDAIPETVG NAD(P)H Binding Site KKLIGHVTSKDEIADLLALDDVIDLVIPRGSKNLVSQIKATTKIPVLGHADGICHVYIDK SADMDMAKRIVLDAKVDYPAACNAMETLLVHKDLNKSEGLDDLLVELEKEGVVIYGGFVA KKLIGHVTSKDEIADLLKLDDVIDLVIPRGSKNLVSQIKATTKIPVLGHADGICHVYIDK SADMDMAKRIVLDAKVDYPAACNAMETLLVHKDLNKSEGLDDLLVELEKEGVVIYGGFVA KKLIGHVTSKDEIADLLKLDDVIDLVIPRGSNKLVSQIKATTKIPVLGHADGICHVYIDK SADMDMAKRIVLDAKVDYPAACNAMETLLVHKDLNKSEGLDDLLVELEKEGVVIYGGFVA EKLIGLVTSRDEIADLLKLDDVIDLVIPRGSNKLVSQIKATKIPVLGHADGICHVYIDK SADMDMAKRIVLDAKVDYPAACNAMETLLVHKDLNKSEGLDDLLLELKEGVIYGGFVA EKLIGLVTSRDEIADLLKLDDVIDLVIPRGSNKLVSQIKSTKIPVLGHADGICHVYIDK SADMDMAKRIVDAKLDPAACNAMETLLVHKDLNKSPGLDDLLLALKTEGVIYGGFVA EKLIGLVTSRDEIADLLKLDDVIDLVIPRGSNKLVSQIKSTKIPVLGHADGICHVYIDK SADMDMAKRIVDAKLDYPAACNAMETLLVHKDLNKSPGLDDLLLALKTEGVIYGGFVA EKLIGLVTSRDEIADLLKLDDVIDLVIPRGSNKLVSQIKSTKIPVLGHADGICHVYIDK SADMDMAKLIVMDAKLDYPAACNAMETLLVHKDLQNAVLNELFALQSNGVTIYGGFVA GKLIGLVTSRDEIADLLKLDDVIDLVIPRGSNKLVSQIKNSTKIPVLGHADGICHVYDK SCHDMAKRIVSDAKLDYPAACNAMETLLVHKDLEQNAVLNELFALQSNGVTIYGGFVA MUDHKVVDSFRHEYSSMACTLEFVDDVQSAIDHINRYGSAHTDCIITTDESAAEAFLQ QVDSAAVFHNASTRFCDGARFGLGAEVGISTGRIHARGPVGVD GLLTTRCILRGSGQVVN HDKLKVPKVDSFRHEYSSMACTLEFVDDVQSAIDHINRYGSAHTDCIITTDESAAEAFLQ QVDSAAVFHNASTRFCDGARFGLGAEVGISTGRIHARGPVGVD GLLTTRCILRGSGQVVN HDKLLPKVDSFHHEYSSMACTLEFVDDVQSAIDHINRYGSAHTDCIITTDESAAEAFLQ QVDSAAVFHNASTRFCDGARFGLGAEVGISTGRIHARGPVGVD GLLTTRCILRGSGQVVN HDKLLPKNDSFHHEYSSMACTLEFVDDVQSAIDHINRYGSAHTDCIITTDEXAAEFLQ QVDSAAVFHNASTRFCDGARFGLGAEVGISTGRIHARGPVGVD GLLTTRCILRGSGQVVN HDKLLPKNDSFHHEYSSMACTLEFVDDVQSAIDHINRYGSAHTDCIVTTDDKVAEFFLR QVDSAAVFHNASTRFSDGARFGLGAEVGISTGRIHARGPVGVE GLLTTRVINGGGQVVN SKILPFAAVSFHHEYSSMACTLEFVDDVQSAIDHIHRYGSAHTDCIVTDDKVAEFFLR QVDSAAVFHNASTRFSDGARFGLGAEVGISTGRIHARGPVGVE GLLTTRVINGGGQVVN SKILPFAAVSFHHEYSSMACTLEFVDDVQSAIDHIHRYGSAHTDCIVTDDKVAEFFLR QVDSAAVFHNASTRFSDGARFGLGAEVGISTGRI	461 461 594 594 600 581 580 581 578 581 714 714 720 701 701 701 698
AtP5CS1 AtP5CS2 SoP5CS1 SbP5CS1 OsP5CS2 SoP5CS2 SoP5CS2 OsP5CS1 AtP5CS1 AtP5CS1 SoP5CS1 OsP5CS2 SoP5CS2 SoP5CS2 SbP5CS2 SbP5CS2 SbP5CS2 SbP5CS2 SbP5CS2 SbP5CS2 SbP5CS2 SbP5CS2	DVASAQEAGLEESMVARLVMTPGKISSLAASVRKLADMEDPIGRVLKKTEVADGLVLEKT SSPLGVLLIVFESRPDALVQIASLAIRSGNGLLLKGGKEARRSNAILHKVITDAIPETVG DVAAAQEAGYEESLVARLVMKPGKISSLAASVRQLAEMEDPIGRVLKKTQVADDLILEKT SSPLGVLLIVFESRPDALVQIASLAIRSGNGLLKGGKEARRSNAILHKVITDAIPETVG NAD(P)H Binding Site KKLIGHVTSKDEIADLLALDDVIDLVIPRGSKNLVSQIKATTKIPVLGHADGICHVYIDK SADMDMAKRIVLDAKVDYPAACNAMETLLVHKDLNKSEGLDDLLVELEKEGVVIYGGPVA KKLIGHVTSKDEIADLLALDDVIDLVIPRGSNKLVSQIKATTKIPVLGHADGICHVYIDK SADMDMAKRIVLGAKVDYPAACNAMETLLVHKDLNKSEGLDDLLVELEKEGVVIYGGPVA KKLIGUVSNDEIADLLKLDDVIDLVIPRGSNKLVSQIKATKIPVLGHADGICHVYIDK SADMDMAKRIVLGAKVDYPAACNAMETLLVHKDLNKSEGLDDLLVELEKEGVVIYGGPVA EKLIGUVTSRDEIADLLKLDDVIDLVIPRGSNKLVSQIKSTKIPVLGHADGICHVYIDK SADMDMAKRIVLDAKVDYPAACNAMETLLVHKDLINFSGLDDLLLSLKTEGVTLYGGPVA EKLIGUVTSRDEIADLLKLDDVIDLVIPRGSNKLVSQIKSTKIPVLGHADGICHVYIDK SADMDMAKRIVDAKTDYPAACNAMETLLVHKDLINFSGLDDLLLALKTEGVTIYGGFVA EKLIGUVTSRDEIADLKLDDVIDLVIPRGSNKLVSQIKSTKIPVLGHADGICHVYIDK SADMDMAKRIVDAKTDYPAACNAMETLLVHKDLINFSGLDDLLVALKTEGVTIYGGFVA EKLIGUVTSREEIPDLLKLDDVIDLVIPRGSNKLVSQIKSTKIPVLGHADGICHVYDK SADMDMAKRIVSDAKLDYPAACNAMETLLVHKDLINFSGLDDLLVALKTEGVTIYGGFVA EKLIGUVTSREEIPDLLKLDDVIDLVIPRGSNKLVSQIKNSTKIPVLGHADGICHVYDK SADMDMAKRIVSDAKLDYPAACNAMETLLVHKDLEQNAVINELIFALQSNGVTIYGGFVA GKLIGUVTSREEIPDLLKLDDVIDLVIPRGSNKLVSQIKNSTKIPVLGHADGICHVYDK SGKLDMAKRIVSDAKLDYPAACNAMETLLVHKDLEQNGVD GLLTTRCILRGSGQVVN HDIKKVPKVDSFRHEYSSMACTLEFVDDVQSAIDHINRYGSAHTDCIITTDESAAEAFLQ QVDSAAVFNNSTRFCDGTPFGLGAEVGISTGRIHARGFVGVD GLLTTRCILRGSGQVVN HDIKKVPKVDSFHHEYSSMACTLEFVDDVQSAIDHINRYGSAHTDCIITTDESAAEAFLQ QVDSAAVFNNSTRFCDGTPFGLGAEVGISTGRIHARGFVGVD GLLTTRCILRGSGQVVN HDIKKVPKVDSFHHEYSSMACTLEFVDDVQSAIDHINRYGSAHTDCIITTDEXAAETFLQ QVDSAAVFNNSTRFSDGARFGLGAEVGISTGRIHARGFVGVD GLLTTRCILRGSGQVVN HDIKLPYRADSLHHEVSSMACTLEFVDDVQSAIDHINRYGSAHTDCIVTTDDKVAETFLR QVDSAAVFNNSTRFSDGARFGLGAEVGISTGRIHARGFVGVD GLLTTRWINRGSQQVVN HKLLPFRADSHHEVSSMACTLEFVDDVQSAIDHINRYGSAHTDCIVTTDDKVAETFLR QVDSAAVFNNSTRFSDGARFGLGAEVGISTGRIHARGFVGVD GLLTTRWINRGSQQVVN HKLLPFRADSHHEVSSMACTLEFVDDVQSAIDHINRYGSAHTDCIVTTDDKVAETFLR QVDSAAVFNNSTRFSDGAFFGLGAEVGISTG	461 461 594 594 600 581 580 581 578 581 714 714 720 701 701 701 698
AtP5CS1 AtP5CS2 SoP5CS1 SbP5CS1 OSP5CS2 SoP5CS2 AtP5CS1 AtP5CS2 SoP5CS1 SbP5CS2 SoP5CS1 SbP5CS2 SoP5CS2 SoP5CS2 SoP5CS2 SbP5CS2 OSP5CS2 AtP5CS1 AtP5CS2	DVASAQEAGLEESMVARLVMTPGKISSLAASVRKLADMEDPIGRVLKKTEVADGLVLEKT SSPLGVLLIVFESRPDALVQIASLAIRSGNGLLLKGGKEARRSNAILHKVITDAIPETVG DVAAAQEAGYEESLVARLVMKPGKISSLAASVRQLAEMEDPIGRVLKKTQVADDLILEKT SSPLGVLLIVFESRPDALVQIASLAIRSGNGLLLKGGKEARRSNAILHKVITDAIPETVG NAD(P)H Binding Site KKLIGHVTSKDEIADLLALDDVIDLVIPRGSKNLVSQIKATTKIPVLGHADGICHVYIDK SADMDMAKRIVLDAKVDYPAACNAMETLLVHKDLNKSEGLDDLLVELEKEGVVIYGGFVA KKLIGHVTSKDEIADLLKLDDVIDLVIPRGSKNLVSQIKATTKIPVLGHADGICHVYIDK SADMDMAKRIVLDAKVDYPAACNAMETLLVHKDLNKSEGLDDLLVELEKEGVVIYGGFVA KKLIGHVTSKDEIADLLKLDDVIDLVIPRGSNKLVSQIKATTKIPVLGHADGICHVYIDK SADMDMAKRIVLDAKVDYPAACNAMETLLVHKDLNKSEGLDDLLVELEKEGVVIYGGFVA EKLIGLVTSRDEIADLLKLDDVIDLVIPRGSNKLVSQIKATKIPVLGHADGICHVYIDK SADMDMAKRIVLDAKVDYPAACNAMETLLVHKDLNKSEGLDDLLLELKEGVIYGGFVA EKLIGLVTSRDEIADLLKLDDVIDLVIPRGSNKLVSQIKSTKIPVLGHADGICHVYIDK SADMDMAKRIVDAKLDPAACNAMETLLVHKDLNKSPGLDDLLLALKTEGVIYGGFVA EKLIGLVTSRDEIADLLKLDDVIDLVIPRGSNKLVSQIKSTKIPVLGHADGICHVYIDK SADMDMAKRIVDAKLDYPAACNAMETLLVHKDLNKSPGLDDLLLALKTEGVIYGGFVA EKLIGLVTSRDEIADLLKLDDVIDLVIPRGSNKLVSQIKSTKIPVLGHADGICHVYIDK SADMDMAKLIVMDAKLDYPAACNAMETLLVHKDLQNAVLNELFALQSNGVTIYGGFVA GKLIGLVTSRDEIADLLKLDDVIDLVIPRGSNKLVSQIKNSTKIPVLGHADGICHVYDK SCHDMAKRIVSDAKLDYPAACNAMETLLVHKDLEQNAVLNELFALQSNGVTIYGGFVA MUDHKVVDSFRHEYSSMACTLEFVDDVQSAIDHINRYGSAHTDCIITTDESAAEAFLQ QVDSAAVFHNASTRFCDGARFGLGAEVGISTGRIHARGPVGVD GLLTTRCILRGSGQVVN HDKLKVPKVDSFRHEYSSMACTLEFVDDVQSAIDHINRYGSAHTDCIITTDESAAEAFLQ QVDSAAVFHNASTRFCDGARFGLGAEVGISTGRIHARGPVGVD GLLTTRCILRGSGQVVN HDKLLPKVDSFHHEYSSMACTLEFVDDVQSAIDHINRYGSAHTDCIITTDESAAEAFLQ QVDSAAVFHNASTRFCDGARFGLGAEVGISTGRIHARGPVGVD GLLTTRCILRGSGQVVN HDKLLPKNDSFHHEYSSMACTLEFVDDVQSAIDHINRYGSAHTDCIITTDEXAAEFLQ QVDSAAVFHNASTRFCDGARFGLGAEVGISTGRIHARGPVGVD GLLTTRCILRGSGQVVN HDKLLPKNDSFHHEYSSMACTLEFVDDVQSAIDHINRYGSAHTDCIVTTDDKVAEFFLR QVDSAAVFHNASTRFSDGARFGLGAEVGISTGRIHARGPVGVE GLLTTRVINGGGQVVN SKILPFAAVSFHHEYSSMACTLEFVDDVQSAIDHIHRYGSAHTDCIVTDDKVAEFFLR QVDSAAVFHNASTRFSDGARFGLGAEVGISTGRIHARGPVGVE GLLTTRVINGGGQVVN SKILPFAAVSFHHEYSSMACTLEFVDDVQSAIDHIHRYGSAHTDCIVTDDKVAEFFLR QVDSAAVFHNASTRFSDGARFGLGAEVGISTGRI	461 461 594 594 600 581 580 581 578 581 714 714 720 701 701 701 698
AtP5CS1 AtP5CS2 SoP5CS1 SbP5CS1 OsP5CS2 SoP5CS2 SoP5CS2 OsP5CS1 AtP5CS1 AtP5CS1 SoP5CS1 OsP5CS2 SoP5CS2 OsP5CS1 AtP5CS2 SoP5CS1 AtP5CS2	DVASAQEAGLEESMVARUVMTPCKISSIAASVRULADMEDPIGRVLKKTEVADGLVLEKT SSPLGVLLIVPESRPDALVQIASLAIRSONGLLKGGKEARRSNAILHKVITDAIPETVG DVAAAQEAGYEESLVARUVMKPGKISSIAASVRQLAEMEDPIGRVLKKTQVADDLILEKT SSPIGVLLIVPESRPDALVQIASLAIRSONGLLKGGKEARRSNAILHKVITDAIPETVG NAD(P)H Binding Site KKLIGHVTSKDEIADLLALDDVIDLVIPRGSKNLVSQIKATTKIPVLGHADGICHVYIDK SADMDMAKRIVLDAKVDYPAACNAMETLLVHKDLNKSEGLDDLLVELEKEGVVIYGGPVA KKLIGUVINKDEIADLLKLDDVIDLVIPRGSKNLVSQIKATTKIPVLGHADGICHVYIDK SADMDMAKRIVLDAKVDYPAACNAMETLLVHKDLNKSEGLDDLLVELEKEGVVIYGGPVA EKLIGUVINKDEIADLLKLDDVIDLVIPRGSKNLVSQIKATTKIPVLGHADGICHVYIDK SADMDMAKRIVLDAKVDYPAACNAMETLLVHKDLNKSEGLDDLLVELEKEGVVIYGGPVA EKLIGUVINKDEIADLLKLDDVIDLVIPRGSKNLVSQIKATTKIPVLGHADGICHVYIDK SADMMAKRIVDAKVDYPAACNAMETLLVHKDLNKSEGLDDLLALKTEGVIYGGPVA EKLIGUVISRDEIADLLKLDDVIDLVIPRGSKNLVSQIKSTKIPVLGHADGICHVYIDK SADMMAKRIVDAKTDYPAACNAMETLLVHKDLNKSEGLDDLLALKTEGVIYGGPVA EKLIGUVISRDEIADLLKLDDVIDLVIPRGSNKLVSQIKSTKIPVLGHADGICHVYIDK SADMMAKRIVDAKTDYPAACNAMETLLVHKDLINKSEGLDDLLALKTEGVNIYGGPVA EKLIGUVISRDEIADLLKLDDVIDLVIPRGSNKLVSQIKSTKIPVLGHADGICHVYIDK SADMMAKRIVSDAKLDYPAACNAMETLLVHKDLINKPGLDDLLALKTEGVNIYGGPVA EKLIGUVISRDEIADLLKLDDVIDLVIPRGSNKLVSQIKNSTKIPVLGHADGICHVYIDK SCHDMAKRIVSDAKLDYPAACNAMETLLVHKDLINKSPGLDDLLALKTEGVNIYGGPVA EKLIGUVISRDEIADLLKLDDVIDLVIPRGSNKLVSQIKNSTKIPVLGHADGICHVYDK SCHDMAKRIVSDAKLDYPAACNAMETLLVHKDLSQNAVLNELIFALQSNSYTYGGPVA EKLIGUVISRDEIADLLKLDDVIDLVIPRGSNKLVSQIKNSTKIPVLGHADGICHVYDK SCHDMAKRIVSDAKLDYPAACNAMETLLVHKDLSQNAVENSFGRA GKLIGUVISRDEIADLLKDDVIDLVIPRGSNKLVSQIKNSTKIPVLGHADGICHVYDK SCHDMAKRIVSDAKLDYPAACNAMETLLVHKDLSQNAVENSFGUSGEQQVQN UCLICIFKADSIHHEYSSMACTLEFVDDVQSAIDHINFYGSAHTDCIITTDESAAEAFLQ QVDSAAVFINASTRFCDGAFFGLGAEVGISTGRIHARGFVGVDSLLTTRCILRGSQVVN HDILKPVPNDSFHEYSSMACTLEFVDDVQSAIDHINFYGSAHTDCIITTDESAAEAFLQ QVDSAAVFINASTRFSDGAFFGLGAEVGISTGRIHARGFVGVSELLTTRWINGGQVVN MELLCIPKADSIHHEYSSMACTLEFVDDVQSAIDHINFYGSAHTDCIITTDEXAEFFLQ QVDSAAVFINASTRFSDGAFFGLGAEVGISTGRIHARGFVGVSELLTTRWINGGQVVN SKILFFFXNSFHEYSSMACTLEFVDDVQSAIDHINFYGSAHTDCIVTDDKVAEFFLR QVDSAAVFINASTRFSDGAFFGLGAEVGISTGRIHARGFVGVSELLTTRWINGKGQVVD SKILFFFX	461 461 594 594 600 581 580 581 578 581 714 714 720 701 701 701 698
AtP5CS1 AtP5CS2 SoP5CS1 SbP5CS1 OsP5CS2 SoP5CS2 OsP5CS2 OsP5CS1 AtP5CS2 OsP5CS1 AtP5CS2 SoP5CS2 SoP5CS2 SoP5CS2 SbP5CS2 OsP5CS1 AtP5CS2 SoP5CS1 SbP5CS1	DVASAQEAGLEESMVARLVMPTEGILSSLAASVRQLAEMEDPIGRVLKKTEVADGLVLEKT SSPLGVLLIVFESRPDALVQIASLAIRSGNGLLLKGGKEARRSNAILHKVITDAIPETVG DVAAAQEAGVEESLVARLVMKPGKISSLAASVRQLAEMEDPIGRVLKKTQVADDLILEKT SSPLGVLLIVFESRPDALVQIASLAIRSGNGLLKGGKEARRSNAILHKVITDAIPETVG NADQPH Binding Ste KKLIGHVTSKDEIADLLALDDVIDLVIPRGSKNLVSQIKATTKIPVLGHADGICHVYIDK SADMDMAKRIVLDAKVDYPAACNAMETLLVHKDLNKEGLDDLLVELEKEGVVIYGGPVA KKLIGHVTSKDEIADLLKLDDVIDLVIPRGSKNLVSQIKATTKIPVLGHADGICHVYIDK SADMDMAKRIVLDAKVDYPAACNAMETLLVHKDLNKEGLDDLLVELEKEGVVIYGGPVA KKLIGHVTSKDEIADLLKLDDVIDLVIPRGSKNLVSQIKATTKIPVLGHADGICHVYIDK SADMMAKRIVLDAKVDYPAACNAMETLLVHKDLNKEGLDDLLVELEKEGVVIYGGPVA EKLIGUVTSKDEIADLLKLDDVIDLVIPRGSNKLVSQIKSTKIPVLGHADGICHVYIDK SADMMAKRIVLDAKVDYPAACNAMETLLVHKDLINFGLDDLLLSLKEGVVIYGGPVA EKLIGLVTSKDEIADLLKLDDVIDLVIPRGSNKLVSQIKSTKIPVLGHADGICHVYIDK SADMMAKRIVLDAKKDYPAACNAMETLLVHKDLINFGLDDLLLSLKEGVAIYGGPVA EKLIGLVTSKDEIADLLKLDDVIDLVIPRGSNKLVSQIKSTKIPVLGHADGICHVYIDK SADMMAKRIVDNAKIDYPAACNAMETLLVHKDLSQNAVINGEVGOVIYGGPVA EKLIGLVTSKDEIADLKLDDVIDLVIPRGSNKLVSQIKSTKIPVLGHADGICHVYDK SADMMAKRIVNDAKIDVPAACNAMETLLVHKDLSQNAVINELIFALQSNGVIYGGPVA EKLIGLVTSKDEIADLKLDDVIDLVIPRGSNKLVSQIKSTKIPVLGHADGICHVYDK SADMMAKRIVSDAKLDYPAACNAMETLLVHKDLSQNAVINELIFALQSNGVIYGGPVA EKLIGLVTSKDEIADLKLDDVIDLVIPRGSNKLVSQIKNSTKIPVLGHADGICHVYDK SCHLDMAKRIVSDAKLDYPAACNAMETLLVHKDLSQNAVINELIFALQSNGVIYGGPVA HDVLKVPKVDSFRHEYSSMACTLEFVDDVQSAIDHINRYGSAHTDCIITTDESAAEAFLQ QVDSAAVFINASTRFCDGARFGLGAEVGISTGRIHARGPVGVD LLTRCILRGSGQVNN HDXLKVPKVDSFRHEYSSMACTLEFVDDVQSAIDHINRYGSAHTDCIITTDESAAEAFLQ QVDSAAVFINASTRFCDGARFGLGAEVGISTGRIHARGPVGVD LLTTRCILRGSGQVNN HDXLKVPKVDSFHHEYSSMACTLEFVDDVQSAIDHINRYGSAHTDCIITTDESAAEAFLQ QVDSAAVFINASTRFCDGARFGLGAEVGISTGRIHARGPVGVE LLTTRVINGKGQVVD KKLIKIPFADSSHHEYSSMACTLEFVDDVQSAIDHINRYGSAHTDCIITTDEXAEFFLQ QDSXAVFINASTRFSDGARFGLGAEVGISTGRIHARGPVGVE LLTTRVINGKGQVVD KKLIKIFFADSSHHEYSSMACTLEFVDDVQSAIDHINRYGSAHTDCIVTDDKVAEFFLR QVDSAAVFINASTRFSDGARFGLGAEVGISTGRIHARGPVGVE LLTTRVINGKGQVVD SAKLNIFFEASSMACTLEFVDDVQSAIDHINRYGSAHTDCIVTDDKVAEFFLR QVDSAAVFINASTRFSDGARFGLGAEVGISTGRIHARGPVGVE LLTTRVINGKGQVVD S	461 461 594 594 600 581 580 581 578 581 714 714 720 701 701 701 698
AtP5CS1 AtP5CS2 SoP5CS1 SbP5CS2 D3P5CS2 SoP5CS2 SoP5CS2 D3P5CS2 D3P5CS1 AtP5CS2 SoP5CS1 SbP5CS2 SoP5CS2 SoP5CS2 SbP5CS2 SbP5CS2 SbP5CS2 SoP5CS3 AtP5CS2 SoP5CS1 SbP5CS2 SoP5CS1 SbP5CS2	DVASAQEAGLEES#VARLWMPFCKISSLAASVRKLADMEDPIGRVLKKTEVADGLVLEKT SEPLGVLLIVFESRPDALVQIASLAIRSONGLLLKGGKEARRSNAILHKVITDAIPETVG DVAAAQEAGYEESLVARLVMKPGKISSLAASVRQLAEMEDPIGRVLKKTQVADDLLLEKT SEPIGVLLIVFESRPDALVQIASLAIRSONGLLLKGGKEARRSNAILHKVITDAIPETVG NADQPH Binding Ste KKLIGHVTSKDEIADLLALDDVIDLVIPRGSKNLVSQIKATTKIPVLGHADGICHVYIDK SADMDMAKRIVLDAKVDYPAACNAMETLLVHKDLNKSEGLDDLLVELEKEGVVIYGGFVA KKLIGHVTSKDEIADLLALDDVIDLVIPRGSKNLVSQIKATTKIPVLGHADGICHVYIDK SADMDMAKRIVLDAKVDYPAACNAMETLLVHKDLNKSEGLDDLLVELEKEGVVIYGGFVA KKLIGHVTSKDEIADLLKLDDVIDLVIPRGSKLVSQIKATKIPVLGHADGICHVYIDK SADMDMAKRIVLDAKVDYPAACNAMETLLVHKDLNKSEGLDDLLVELEKEGVVIYGGFVA KKLIGLVTSKDEIADLLKLDDVIDLVIPRGSKLVSQIKATKIPVLGHADGICHVYIDK SADMMAKRIVLDAKVDYPAACNAMETLLVHKDLNKSEGLDDLLVELEKEGVVIYGGFVA EKLIGLVTSKDEIADLLKLDDVIDLVIPRGSKLVSQIKASTKIPVLGHADGICHVYIDK SADMMAKRIVLDAKIDYPAACNAMETLLVHKDLNKSEGLDDLLVELEKEGVVIYGGFVA EKLIGLVTSKDEIADLLKLDDVIDLVIPRGSKLVSQIKASTKIPVLGHADGICHVYDK SADMMAKRIVLDAKIDYPAACNAMETLLVHKDLNKSEGLDDLLVELEKEGVVIYGGFVA EKLIGLVTSKEEIPDLLKLDDVIDLVIPRGSKLVSQIKASTKIPVLGHADGICHVYDK SADMMAKRIVLDAKIDYPAACNAMETLLVHKDLNKSEGLDDLLVALKTEGVNIYGGFVA EKLIGLVTSKEEIPDLLKLDDVIDLVIPRGSKLVSQIKSSTKIPVLGHADGICHVYDK SGKLDMAKRIVSDAKLDYPAACNAMETLLVHKDLNKSEGLDDLIVLGGVVIYGGFVA EKLIGLVTSKEEIPDLLKLDDVIDLVIPRGSKLVSQIKASTKIPVLGHADGICHVYDK SGKLDMAKRIVSDAKLDYPAACNAMETLLVHKDLEVAVLELIFALQSNGVILVGGFVA EKLIGLVTSKEEIPDLLKLDDVIDLVIPRGSKLVSQIKNSTKIPVLGHADGICHVYDK SGKLDMAKRIVSDAKLDYPAACNAMETLLVHKDLEVAVLELIFALQSNGVILVGGFVA EKLIGLVTSKEEIPDLKKLDDVIDLVIPRGSNKLVSQIKNSTKIPVLGHADGICHVYDK SGKLDMAKRIVSDAKLDYPAACNAMETLLVHKDLEVAUELIFALQSNGVILVGGFVA EKLIGLVTSKEEIPDLKKLDVIDLVIPRGSNKLVSQIKNSTKIPVLGHADGICHVYDK SGKLDMAKRIVSDAKLDYPAACNAMETLLVHKDLEVALLIFTKILESGQVVN HDKLKVPKVDSFRHEYSSMACTLEFVDDVQSAIDHINKGSAHTDCITTDESAAEAFLQ QVDSAAVFHNASTRFCDGARFGLGAEVGISTGRIHAGFVGVSDLLTTRCILRGSGQVN UPUKLKVPKVDSFRHEYSSMACTLEFVDDVQSAIDHINKGSAHTDCITTDGKAETFLR QVDSAAVFHNASTRFSDGARFGLGAEVGISTGRIHAGFVGVSDLLTTRCILRGSQVN MUKLKVPKVDSFRHEYSSMACTLEFVDDVQSAIDHINKGSAHTDCITTDGKAETFLR QVDSAAVFHNASTRFSDGARFGLGAEVGISTGRIHAGFVGVSDLLTTRVINGKGQVND SALLIFF	461 461 594 594 600 581 580 581 578 581 714 714 720 701 701 701 698
AtP5CS1 AtP5CS2 SoP5CS1 SDP5CS2 SoP5CS2 SoP5CS2 SoP5CS2 SoP5CS1 AtP5CS1 AtP5CS2 SoP5CS1 SbP5CS2 SoP5CS2 SoP5CS2 SoP5CS2 SoP5CS1 AtP5CS2 SoP5CS1 SbP5CS2 SoP5CS2 SoP5CS2 SoP5CS2	DVASAQEAGLEES#VARLVMYPGKISSLAASVRKLADMEDPIGRVLKKTEVADGLVLEKT SSPLGVLLIVFESRPDALVQIASLAIRSGNGLLLKGGKEARRSNAILHKVITDAIPETVG VAAAQEAGYEESLVARLVMKPGKISSLAASVRQLAEMEDPIGRVLKKTQVADDLLLEKT SSPIGVLLIVFESRPDALVQIASLAIRSGNGLLLKGGKEARRSNAILHKVITDAIPETVG NADQPH Binding Site KKLIGHVTSKDEIADLLALDDVIDLVIPRGSKNLVSQIKATTKIPVLGHADGICHVYIDK SADMDAKRIVLDAKVDYPAACNAMETLLVHKDLINKSEGLDDLLVELEKEGVVIYGGFVA KKLIGHVTSKDEIADLLALDDVIDLVIPRGSKNLVSQIKATTKIPVLGHADGICHVYIDK SADMDAKRIVLDAKVDYPAACNAMETLLVHKDLINKSEGLDDLLVELEKEGVVIYGGFVA KKLIGHVTSKDEIADLLKLDDVIDLVIPRGSKNLVSQIKATKIPVLGHADGICHVYIDK SADMDAKRIVLDAKVDYPAACNAMETLLVHKDLINKSEGLDDLLVELEKEGVVIYGGFVA KKLIGLVTSRDEIADLLKLDDVIDLVIPRGSKNLVSQIKATKIPVLGHADGICHVYIDK SADMMAKRIVANKKIDVPAACNAMETLLVHKDLINKSEGLDDLLVELEKEGVVIYGGFVA EKLIGLVTSRDEIADLLKLDDVIDLVIPRGSKNLVSQIKASTKIPVLGHADGICHVYIDK SADMMAKRIVANAKIDVPAACNAMETLLVHKDLINKEDGLADLLKLEGVAIYGGFVA EKLIGLVTSRDEIADLLKLDDVIDLVIPRGSKNLVSQIKSSTKIPVLGHADGICHVYDK SADMMAKRIVANAKIDVPAACNAMETLLVHKDLENKDLINKSDLALKTEGVAIYGGFVA EKLIGLVTSREEIPDLLKLDDVIDLVIPRGSKNLVSQIKSSTKIPVLGHADGICHVYDK SADMMAKRIVDAKIDVPAACNAMETLLVHKDLENKDLINKSPGLDDLIVALKTEGVAIYGGFVA EKLIGLVTSREEIPDLLKLDDVIDLVIPRGSKNLVSQIKNSTKIPVLGHADGICHVYDK SGKLDMAKRIVSDAKLDVPAACNAMETLLVHKDLENKDLINKSPGLDDLIVALKTEGVAIYGGFPA EKLIGLVTSREEIPDLLKLDDVIDLVIPRGSKNLVSQIKNSTKIPVLGHADGICHVYDK SGKLDMAKRIVSDAKLDVPAACNAMETLLVHKDLENKDLENKDLENKTURGVATUGGFPA EKLIGLVTSREEIPDLLKLDDVIDLVIPRGSKNLVSQIKNSTKIPVLGHADGICHVYDK SGKLDMAKRIVSDAKLDVPAACNAMETLLVHKDLENKDLENKTURGKGQVVN EKLIGLVTSREEIPDLLKLDDVIDLVIPRGSNKLVSQIKNSTKIPVLGHADGICHVYDK SGKLDMAKRIVSDAKLDVPAACNAMETLLVHKDLENKDLENKDENKTURGKGQVVN ELUEIPSNSMACTLEFVDDVQSAIDHINKYGSAHTDCIITTDESAAEAFLQ QVDSAAVFINASTRFCDGRFRGLGAEVGISTGRIHAGFVOVSELLTRKILRGSGQVVN ENDELKVPKVDSFRHEYSSMACTLEFVDDVQSAIDHINKYGSAHTDCIITTDEXAAEFFLQ QVDSAAVFINASTRFCDGRFGLGAEVGISTGRIHAGFVOVSELLTRKINKGSGQVVN ELLIPKANSFHHEYSSMACTLEFVDDVQSAIDHINKYGSAHTDCIITTDEXAEFFLR QVDSAAVFINASTRFSDGAFFGLGAEVGISTGRIHAGFVOVSELLTRKINGKGQVVD ELLIPKNDSFHHEYSSMACTLEFVDDVQSAIDHINKYGSAHTDCIITTDEXAEFFLR QVDSAAVFINASTRFSDGAFFGLGAEVGISTGRIHAGFVOVSELLTRKIN	461 461 594 594 600 581 580 581 578 581 714 714 720 701 701 701 698
AtP5CS1 AtP5CS2 SoP5CS1 D3P5CS2 SoP5CS2 SoP5CS2 SoP5CS2 SoP5CS2 AtP5CS1 AtP5CS1 D3P5CS1 D3P5CS1 D3P5CS1 D3P5CS1 D3P5CS1 AtP5CS1 SoP5CS1 SoP5CS1 SoP5CS1 SoP5CS1 SoP5CS1 SoP5CS2 SoP5CS2 SoP5CS2 SoP5CS2 SoP5CS2 SoP5CS2	DVASAQEAGLEESMVARUVMT9GKISSLAASVRKLAIMEDPIGRVLKKTEVADGLVLEKT SSPLOVLLIVPESRPDALVQIASLAIRESMALLLKGKREARRSNAILHKVITDAIPETVG VAAAQEAGYEESLVARUVMKPGKISSLAASVRQLAEMEDPIGRVLKKTQVADDLILEKT SSPIGVLLIVPESRPDALVQIASLAIRESMALLLKGKREARRSNAILHKVITDAIPETVG NAD(P)H Binding Ste KKLIGH/TSKDEIADLLALDDVIDLVIPRGSKNLVSQIKATTKIPVLGHAGGICHVYIDK SADMDMAKRIVLDAKVDYPAACNAMETLLVHKDLMKEGUDDLVELEKEGVVIYGGPVA KKLIGH/TSKDEIADLLALDDVIDLVIPRGSKNLVSQIKATTKIPVLGHAGGICHVYIDK SADMDMAKRIVLDAKVDYPAACNAMETLLVHKDLMKEGUDDLVELEKEGVVIYGGPVA KKLIGH/TSRDEIADLLKLDDVIDLVIPRGSKNLVSQIKATTKIPVLGHAGGICHVYIDK SADMMAKRIVLDAKVDYPAACNAMETLLVHKDLMKEGUDDLVELEKEGVVIYGGPVA KKLIGH/TSRDEIADLLKLDDVIDLVIPRGSKNLVSQIKATKIPVLGHAGGICHVYIDK SADMMAKRIVMAAKIVUDAKVDYPAACNAMETLVHKDLMKEGUDDLLVELEKEGVVIYGGPVA EKLIGL/TSRDEIADLLKLDDVIDLVIPRGSKNLVSQIKASTKIPVLGHAGGICHVYIDK SADMMAKRIVMAAKIVMAAKIVPAACNAMETLVHKKDLKFPGLDDLLLALKTGVTIYGGPVA EKLIGL/TSRDEIADLLKLDDVIDLVIPRGSKNLVSQIKASTKIPVLGHAGGICHVYIDK SADMMAKRIVMAAKIVVDAACNAMETLVHKKDLKFPGLDDLLVALKTEGVNIYGGPIA EKLIGL/TSRDEIADLLKLDDVIDLVIPRGSKNLVSQIKASTKIPVLGHAGGICHVYDK SADMMAKRIVVDAACNAMETLVHKKDLKFPGLDDLLVALKTEGVNIYGGPIA EKLIGL/TSRDEIADLKLDDVIDLVIPRGSKNLVSQIKASTKIPVLGHAGGICHVYDK SADMMAKRIVSDAKLDYPAACNAMETLVHKDLEQNGFLDDLIVALKTEGVNIYGGPIA BUDLVVVDSYRVDSFRHEYSSMACTLEFVDDVQSAIDHINRYGSAHTDCIITTDESAAEAFLQ QVDSAAVFINASTRFCDGAFFGLGAEVGISTGRIHARGFVGVD GLLTTRCILRGSQUVN HDTLKLPVVDSFRHEYSSMACTLEFVDDVQSAIDHINRYGSAHTDCIITTDESAAEAFLQ QVDSAAVFINASTRFCDGAFFGLGAEVGISTGRIHARGFVGVD GLLTTRCILRGSQUVN HDLLFYRVDSFRHEYSSMACTLEFVDDVQSAIDHINRYGSAHTDCIITTDESAAEAFLQ QVDSAAVFINASTRFCDGAFFGLGAEVGISTGRIHARGFVGVD GLLTTRCILRGSQUVN HDLLFYRVDSFRHEYSSMACTLEFVDDVQSAIDHINRYGSAHTDCIITTDESAAEAFLQ QVDSAAVFINASTRFCDGAFFGLGAEVGISTGRIHARGFVGVD GLLTTRCILRGSQUVN HKLLSFYRVDSFRHEYSSMACTLEFVDDVQSAIDHINRYGSAHTDCIVTDDVXAEFFLQ QVDSAAVFINASTRFSDGAFFGLGAEVGISTGRIHARGFVGVD GLLTTRCILRGSQUVN KKLIGERVSYRMACTLEFVDDVQSAIDHINRYGSAHTDCIVTDDVXAEFFLQ QVDSAAVFINASTRFSDGAFFGLGAEVGISTGRIHARGFVGVD GLLTTRCILRGSQUVD SAKLNIFEARSTRHEYCSMACTLEFVDDVQSAIDHINRGSAHTDCIVTDDVXAEFFLQ QVDSAAVFINASTRFSDGAFFGLGAEVGISTGRIHAGGVGVD	461 461 594 594 600 581 580 581 578 581 714 714 720 701 701 701 698
At P5CS1 At P5CS2 SoP5CS1 SDP5CS2 SoP5CS2 SoP5CS2 SDP5CS2 At P5CS2 SoP5CS1 At P5CS2 SoP5CS1 SDP5CS2 SoP5CS2 SoP5CS2 SoP5CS1 At P5CS2 SoP5CS1 SbP5CS1 SoP5CS1 SoP5CS2 SoP5CS2 SoP5CS2 SoP5CS2 SoP5CS2 SoP5CS2 SoP5CS2 SoP5CS2 SoP5CS2 SoP5CS2 SoP5CS2	DVAAQEAGLEESMVARUVMT9GKISSLAASVRKLAIMEDPIGRVLKKTEVADGLVLEKT SSPLGVLLIVPESRPDALVQIASLAIR-SKALLKGKEARRSNAILHKVITDAIPETVG VAAQEAGYEESLVARUVMKPGKISSLAASVRQLAEMEDPIGRVLKKTEVADGLVLEKT SSPLGVLLIVPESRPDALVQIASLAIR-SKALLKGKEARRSNAILHKVITDAIPETVG NAD(P)H Binding Site KKLIGHVTSKDEIADLLALDDVIDLVIPRGSKNLVSQIKATTKIPVLGHADGICHVYIDK SADMDMAKRIVLDAKVDYPAACNAMETLLVHKDLMKEGLDDLVELEKEGVVIYGGPVA KKLIGHVTSKDEIADLLALDDVIDLVIPRGSKNLVSQIKATTKIPVLGHADGICHVYIDK SADMDMAKRIVLGAKVDYPAACNAMETLVHKDLMKEGLDDLVELEKEGVVIYGGPVA KKLIGHVTSKDEIADLLALDDVIDLVIPRGSKNLVSQIKATTKIPVLGHADGICHVYIDK SADMDMAKRIVLGAKVDYPAACNAMETLVHKDLMKEGLDDLVELEKEGVVIYGGPVA EKLIGLVTSKDEIADLLKLDDVIDLVIPRGSKNLVSQIKATTKIPVLGHADGICHVYIDK SADMDMAKRIVLGAKVDYPAACNAMETLVHKDLMKEGLDDLVELEKEGVVIYGGPVA EKLIGLVTSKDEIADLLKLDDVIDLVIPRGSKNLVSQIKATTKIPVLGHADGICHVYIDK SADMMAKRIVMAKIVDYPAACNAMETLVHKKDLKPGELDDLLVELEKEGVVIYGGPVA EKLIGLVTSKDEIADLLKDDVIDLVIPRGSKNLVSQIKKSTKIPVLGHADGICHVYIDK SADMMAKRIVMAKIVDAAKDIVPAACNAMETLVHKKDLKPGELDDLLVELKEGVVIYGGPVA EKLIGLVTSKDEIADLLKDDVIDLVIPRGSKNLVSQIKKSTKIPVLGHADGICHVYIDK SADMMAKRIVMAAKIVDAAKDIVPAACNAMETLVHKKDLKPGLDDLLLALKTEGVAIYGGPVA EKLIGLVTSKEEIPDLLKLDDVIDLVIPRGSKNLVSQIKKSTKIPVLGHADGICHVYDK SACMAKRIVSDAKLDYPAACNAMETLVHKKDLKPGLDDLIVALKTEGVVI GKLIGLVTSKEEIPDLKKDMVGSLASTKIPVLGHADGICHVYDK SACMAKRIVSDAKLDYPAACNAMETLVHKKDLKPGUDDUILVALKTEGVVI GKLIGLVTSKEEIPDLKKDMVGSLASTKIVSQIKKSKIPVLGHADGICHVYDK SACMAVENNASTRFCDGARFGLGAEVGISTGRIHARGPVGVD BLITTRCILRGSGQVN HDVLKVPKVDSFRHEYSSMACTLEFVDDVQSAIDHINKYGSAHTDCIITTDESAAEAFLQ QVDSAAVENNASTRFCDGARFGLGAEVGISTGRIHARGPVGVD BLITTRCILRGSGQVN HDVLKVPKVDSFRHEYSSMACTLEFVDDVQSAIDHINKYGSAHTDCIITTDGKAAEFLQ QVDSAAVENNASTRFSDGARFGLGAEVGISTGRIHARGPVGVD BLITTRCILRGSGQVN HKALGFPVAVSFHHEYSSMACTLEFVDDVQSAIDHINKYGSAHTDCIITTDGKAEFLR QVDSAAVENNASTRFSDGARFGLGAEVGISTGRIHARGPVGVD BLITTRCILRGSGQVN HKALGFPVAVSFHHEYSSMACTLEFVDDVQSAIDHINKGSAHTDCIVTDDKVAEFER QVDSAAVENNASTRFSDGARFGLGAEVGISTGRIHARGPVGVDELLTTRKIKGGGQVD SAKLNIFETKADSFHHEYSSMACTLEFVDDVQSAIDHINKGSAHTDCIVTDDKVAEFER QVDSAAVENNASTRFSDGAFFGLGAEVGISTGRIHARGPVGVDELLTRKIKGGGQVD SAKLNIFETKDLELQ	461 461 594 594 600 581 580 581 578 581 714 714 720 701 701 701 698
AtP5CS1 AtP5CS2 SoP5CS1 SDP5CS2 SoP5CS2 SoP5CS2 SoP5CS2 AtP5CS2 SoP5CS2 SoP5CS1 AtP5CS2 SoP5CS1 SbP5CS2 SoP5CS1 SbP5CS1 AtP5CS2 SoP5CS1 SbP5CS1 SoP5CS1 SoP5CS1 SoP5CS1 SoP5CS2 SoP5CS1 AtP5CS2 SoP5CS1 AtP5CS2 SoP5CS1 AtP5CS2 SoP5CS1 AtP5CS2 SoP5CS1 AtP5CS2 SoP5CS1 AtP5CS2 SoP5CS1 SoP5CS2 SoP5CS1 SoP5CS2 SOP5CS2 SOP5CS	DVASAQEAGLEESMVARLWATEGKI SSILAASVRILADMEDPIGRVLKKTEVADGLVLEKT SSPLGVLJLVEESREDALVQIASLAIESGNGLLKGGKEARESKAILHKVITDAIPETVG DVAAQEAGYEESLVARLWAKEGKI SSILAASVRQLAEMEDPIGRVLKKTQVADDLILEKT SSPIGVLLVFESREDALVQIASLAIESGNGLLKGGKEARESKAILHKVITDAIPETVG NAD(P)H Binding Site KKLIGEN TSKDEIADLLALDDVIDLVIPRGSINLVSQIKATTKI PVLGHADGICHVIDK SADMDMAKRIVLDAKVDYPAACNAMETLLVHKDINK SGUDDLVELEKEGVVIYGGFVA KKLIGEN TSKDEIADLLALDDVIDLVIPRGSINLVSQIKATTKI PVLGHADGICHVIDK SADMDMAKRIVLDAKVDYPAACNAMETLLVHKDINK SGUDDLVELEKEGVVIYGGFVA KKLIGEN TSKDEIADLLKDDVIDLVIPRGSINLVSQIKATTKI PVLGHADGICHVIDK SADMDMAKRIVLDAKVDYPAACNAMETLLVHKDINK SGUDDLVELEKEGVVIYGGFVA EKLIGLVTSRDEIADLLKDDVIDLVIPRGSINLVSQIKTSTKI PVLGHADGICHVIDK SADMDMAKRIVDAKNANETDYPAACNAMETLLVHKDINK SGUDDLVLEKEGVVIYGGFVA EKLIGLVTSRDEIADLLKDDVIDLVIPRGSINLVSQIKTSTKI PVLGHADGICHVIDK SADMMAKRIVDAKNID PPAACNAMETLLVHKDI.HPGLEDLLLSLKEGVVIYGGFVA EKLIGLVTSRDEIADLLKDDVIDLVIPRGSINLVSQIKSTKI PVLGHADGICHVIDK SADMMAKRIVDAKIDVPAACNAMETLLVHKDI.HPGLEDLLLSLKEGVVIYGGFVA EKLIGLVTSREEIPDLLKLDDVIDLVIPRGSINLVSQIKNSTKI PVLGHADGICHVIDK SADMMAKRIVDIAAKIVDAKIDVPAACNAMETLLVHKDLEQ KLIGLVTSREEIPDLLKLDDVIDLVIPRGSINLVSQIKNSTKI PVLGHADGICHVYDK ACDTDMAKRIVSDAKLDYPAACNAMETLLVHKDLEQ KLIGLVTSREEIPDLLKLDDVIDLVIPRGSINLVSQIKNSTKI PVLGHADGICHVYDK SGKLDMAKRIVSDAKLDYPAACNAMETLLVHKDLEQ KLIGLVTSREEIPDLLKLDDVIDLVIPRGSINLVSQIKNSTKI PVLGHADGICHVYDK SGKLDMAKRIVSDAKLDYPAACNAMETLLNHKDLEQ KLIGLVTSREEIPDLLKLDDVIDLVIPRGSINLVSQIKNSTKI PVLGHADGICHVYDK SGKLDMAKRIVSDAKLDYPAACNAMETLLNHKDLEQ KLIGLYTSREEIPDLLKLDDVIDLVIPRGSINLVSQIKNSTKIPVLGHADGICHVYDK SGKLDMAKRIVSDAKLDYPAACNAMETLLNHKDEQ KLIGLYTSREEIPDLLKLDDVIDLVIPRGSINLVSQIKNSTKIPVLGHADGICHVYDK SGKLDMAKRIVSDAKLDYBACNAMETLINKKDEGAGGUAGEVGISTGRIHAGGPVOFDLITTKCILAGSQUVN HDKLVPKVDSFRHEYSSMACTLEFVDDVQSAIDHINKYGSAHTDCITTDDGKAETFLQ QVDSAAVFINASTRFSDGRFGLGAEVGISTGRIHAGGPVOFDLITTRCILAGSGQVN HLLIFFKANSFHHEYSSMACTLEFVDDVQSAIDHINKYGSAHTDCITTDDKAETFLR QVDSAAVFINASTRFSDGRFGLGAEVGISTGRIHAGGPVOFDEJLITTKTINGSGQVN KILVIFFEANSFHHEYSSMACTLEFVDDVQSIDHIHRYGSAHTDCIVTDDKAETFLR QVDSAAVFINASTRFSDGRFGLGAEVGISTGRIHAGGPVOFDEJLITT	461 461 594 594 600 581 580 581 578 581 714 714 720 701 701 701 698
AtP5CS1 AtP5CS2 SoP5CS1 SDP5CS2 SoP5CS2 SoP5CS2 SoP5CS2 AtP5CS2 SoP5CS2 SoP5CS1 AtP5CS2 SoP5CS1 SbP5CS2 SoP5CS1 SbP5CS1 AtP5CS2 SoP5CS1 SbP5CS1 SoP5CS1 SoP5CS1 SoP5CS1 SoP5CS2 SoP5CS1 AtP5CS2 SoP5CS1 AtP5CS2 SoP5CS1 AtP5CS2 SoP5CS1 AtP5CS2 SoP5CS1 AtP5CS2 SoP5CS1 AtP5CS2 SoP5CS1 SoP5CS2 SoP5CS1 SoP5CS2 SOP5CS2 SOP5CS	DVAAQEAGLEESMVARUVMT9GKISSLAASVRKLAIMEDPIGRVLKKTEVADGLVLEKT SSPLGVLLIVPESRPDALVQIASLAIR-SKALLKGKEARRSNAILHKVITDAIPETVG VAAQEAGYEESLVARUVMKPGKISSLAASVRQLAEMEDPIGRVLKKTEVADGLVLEKT SSPLGVLLIVPESRPDALVQIASLAIR-SKALLKGKEARRSNAILHKVITDAIPETVG NAD(P)H Binding Site KKLIGHVTSKDEIADLLALDDVIDLVIPRGSKNLVSQIKATTKIPVLGHADGICHVYIDK SADMDMAKRIVLDAKVDYPAACNAMETLLVHKDLMKEGLDDLVELEKEGVVIYGGPVA KKLIGHVTSKDEIADLLALDDVIDLVIPRGSKNLVSQIKATTKIPVLGHADGICHVYIDK SADMDMAKRIVLGAKVDYPAACNAMETLVHKDLMKEGLDDLVELEKEGVVIYGGPVA KKLIGHVTSKDEIADLLALDDVIDLVIPRGSKNLVSQIKATTKIPVLGHADGICHVYIDK SADMDMAKRIVLGAKVDYPAACNAMETLVHKDLMKEGLDDLVELEKEGVVIYGGPVA EKLIGLVTSKDEIADLLKLDDVIDLVIPRGSKNLVSQIKATTKIPVLGHADGICHVYIDK SADMDMAKRIVLGAKVDYPAACNAMETLVHKDLMKEGLDDLVELEKEGVVIYGGPVA EKLIGLVTSKDEIADLLKLDDVIDLVIPRGSKNLVSQIKATTKIPVLGHADGICHVYIDK SADMMAKRIVMAKIVDYPAACNAMETLVHKKDLKPGELDDLLVELEKEGVVIYGGPVA EKLIGLVTSKDEIADLLKDDVIDLVIPRGSKNLVSQIKKSTKIPVLGHADGICHVYIDK SADMMAKRIVMAKIVDAAKDIVPAACNAMETLVHKKDLKPGELDDLLVELKEGVVIYGGPVA EKLIGLVTSKDEIADLLKDDVIDLVIPRGSKNLVSQIKKSTKIPVLGHADGICHVYIDK SADMMAKRIVMAAKIVDAAKDIVPAACNAMETLVHKKDLKPGLDDLLLALKTEGVAIYGGPVA EKLIGLVTSKEEIPDLLKLDDVIDLVIPRGSKNLVSQIKKSTKIPVLGHADGICHVYDK SACMAKRIVSDAKLDYPAACNAMETLVHKKDLKPGLDDLIVALKTEGVVI GKLIGLVTSKEEIPDLKKDMVGSLASTKIPVLGHADGICHVYDK SACMAKRIVSDAKLDYPAACNAMETLVHKKDLKPGUDDUILVALKTEGVVI GKLIGLVTSKEEIPDLKKDMVGSLASTKIVSQIKKSKIPVLGHADGICHVYDK SACMAVENNASTRFCDGARFGLGAEVGISTGRIHARGPVGVD BLITTRCILRGSGQVN HDVLKVPKVDSFRHEYSSMACTLEFVDDVQSAIDHINKYGSAHTDCIITTDESAAEAFLQ QVDSAAVENNASTRFCDGARFGLGAEVGISTGRIHARGPVGVD BLITTRCILRGSGQVN HDVLKVPKVDSFRHEYSSMACTLEFVDDVQSAIDHINKYGSAHTDCIITTDGKAAEFLQ QVDSAAVENNASTRFSDGARFGLGAEVGISTGRIHARGPVGVD BLITTRCILRGSGQVN HKALGFPVAVSFHHEYSSMACTLEFVDDVQSAIDHINKYGSAHTDCIITTDGKAEFLR QVDSAAVENNASTRFSDGARFGLGAEVGISTGRIHARGPVGVD BLITTRCILRGSGQVN HKALGFPVAVSFHHEYSSMACTLEFVDDVQSAIDHINKGSAHTDCIVTDDKVAEFER QVDSAAVENNASTRFSDGARFGLGAEVGISTGRIHARGPVGVDELLTTRKIKGGGQVD SAKLNIFETKADSFHHEYSSMACTLEFVDDVQSAIDHINKGSAHTDCIVTDDKVAEFER QVDSAAVENNASTRFSDGAFFGLGAEVGISTGRIHARGPVGVDELLTRKIKGGGQVD SAKLNIFETKDLELQ	461 461 594 594 600 581 580 581 578 581 714 714 720 701 701 701 698

Figure 1. Multiple sequence alignment between two SoP5CS protein sequence with SoP5CS (protein id : ABM30223), SbP5CS1 (protein id : ACU65226), SbP5CS2 (protein id : ACU65227), OsP5CS1 (protein id : BAA19916), OsP5CS2 (protein id : BAG94966), AtP5CS1 (protein id : NP\_001198715.1), AtP5CS2 (protein id : NP\_191120.2). Boxes ([]) show predicted conserved region.

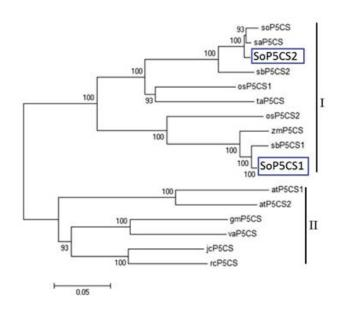


Figure 2. Phylogenetic relationship of SoP5CS1 and SoP5CS2 (boxes) with saP5CS (*S. arundinaceum* P5CS), soP5CS (*S. officinarum* P5CS), sbP5CS2 (*S. bicolor* P5CS1), osP5CS1 (*O. sativa* P5CS1), taP5CS (*T. aestivum* P5CS), OsP5CS2 (*O. sativa* P5CS2), zmP5CS (*Z. mays* P5CS), sbP5CS (*S. bicolor* P5CS1), vaP5CS (*V. aconitifolia* P5CS), gmP5CS (*G. max* P5CS), jcP5CS (*J. curcas* P5CS), rcP5CS (*R. communis* P5CS), atP5CS1 (*A. thaliana* P5CS1), and atP5CS2 (*A. thaliana* P5CS2). The phylogenetic tree had two cluster separating monocots (I) and dicots P5CS (II).

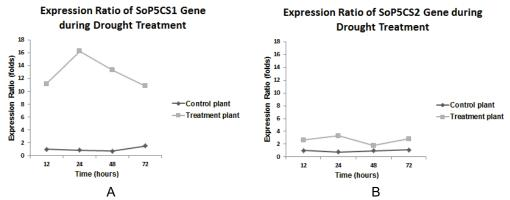
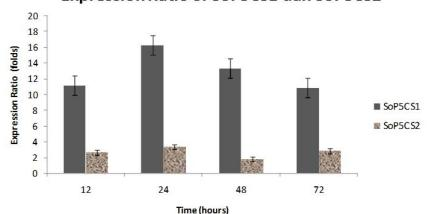


Figure 3. The Expression of SoP5CS1 (A) and SoP5CS2 (B) in treatment and control plant



### Expression Ratio of SoP5CS1 dan SoP5CS2

Figure 4. Comparison of two SoP5CS genes expression during drought treatment

#### Proline Concentration

The proline concentration was measured using the same samples for expression analysis in order to determine the corelation between proline accumulation with *SoP5CS* genes transcript level. The proline content of treatment

plant was higher than control plant since 12-hours drought treatment (Figure 5). The proline concentration was significantly increased at 48-hours treatment then achieved the highest peak (9.8 umol.gram<sup>-1</sup>) at 72-hours drought stress.

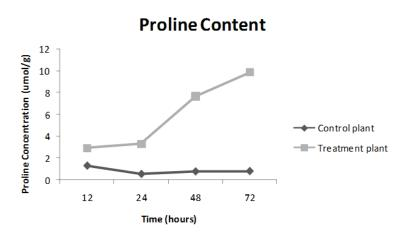


Figure 5. Comparison of proline content between treatment and control plant

# Discussion

The P5CS enzyme from sugarcane was encoded by two homologous *P5CS* genes as observed in other plant species. Initial, we cloned the *SoP5CS2* genes that were related with *SoP5CS* and *SbP5CS2* genes on database in NCBI Genebank. We found another *P5CS* cDNA from sugarcane using KGENES Search by KEGG (Kyoto Encyclopedia of Genes and Genome). This data shared high homology with *SbP5CS1* gene from sweet sorghum. Both of the isolated *SoP5CS* genes had complete coding regions which encode two closely related SoP5CS proteins.

The SoP5CS proteins shared high similarity with SbP5CS2 as shown in multiple alignment result. The *SoP5CS1* similar to *SbP5CS1*, whilst *SoP5CS2* had high homology with *SbP5CS2*. These proteins had conserved motif ATP and NAD(P)H binding site, Glu-5-kinase and gamma-glutamyl phosphatase reductase domain, and leucine zipper region that were located at the same position (Su et al., 2011). The result indicated that the *SoP5CS* proteins would have the same expression profile with *SbP5CS* proteins.

In phylogenetic tree, the P5CS protein from many plant species were clustered into two groups dividing P5CS on monocots and dicots. The *SoP5CS1* and *SoP5CS2* protein were clustered in different sub-groups within monocots P5CS. This result indicated that sugarcane P5CS protein was encoded by P5CS gene family. Turchetto-Zolet (2009) studied the evolutionary relationship of P5CS protein. In their phylogenetic tree, monocots and dicots P5CS were clustered separately.

Further study showed that there were two sub-clusters in monocots P5CS separating P5CS1 and P5CS2 protein. This event could result in one or more copies of a gene in genome which had new function or paralogous gene (Grassi et al., 2008).

There were some previous studies about *P5CS* gene from *A. thaliana*, *O. sativa*, and *S. bicolor* that reported about expression profiles of two homologous *P5CS* genes from the plant species under abiotic stresses such as drought, salt, and cold. Here, we focus on *P5CS* gene expression under drought stress. In *A. thaliana*, *AtP5CS1* had a role in abiotic stress response and prolin accumulation.

This gene expression increased during drought stress. *AtP5CS2* was especially expressed in dividing cell. The gene was ubiquitously expressed both in normal and stress condition. However the expression of *AtP5CS2* was significantly lower than *AtP5CS1* during abiotic stress such as drought. In *O. sativa*, the *OsP5CS1* was highly expressed in reproductive and vegetative organs especially during normal condition. In contrast, the *OsP5CS2* transcript was highly induced by drought stress.

The *SbP5CS* genes had similar expression pattern with *AtP5CS* and *OsP5CS* genes. The *SbP5CS1* gene was highly expressed in mature plant during abiotic stress including drought condition. The *SbP5CS2* transcript was highly detected in dividing cell. The *SbP5CS2* was also ubiquitously expressed both in normal and drought condition however the expression of *SbP5CS1* was extremely higher than *SbP5CS2*. Su *et al.*, (2011) suggested that *SbP5CS1* had an important role in proline

accumulation during abiotic stress while *SbP5CS2* played a role in regular proline biosynthesis during normal or unstressed condition. Transcriptional regulation is a major key in gene expression. Study about *SbP5CS* promoters showed that both of *SbP5CS* genes had cis-elements such as MYCCONSENSUSAT, WRKY, and MYBCORE. These elements functioned as binding site for transcription factors which involved in cold, wound, and drought stress (Su et al., 2011). Two closely related *S. bicolor* P5CS genes had different function in plant development, growth, and stress response that might be caused by the different regulation of *cis*-element in SbP5CS promoter (Alberts et al., 2008).

Current study reported one type *P5CS* gene from sugarcane (Iskandar et al.,2011; Patade et al., 2012). Iskandar et al. (2011) reported the expression of *P5CS* in young and mature culm internodes of sugarcane after 15-days water deficit treatment. The expression of *P5CS* was higher than control, and generally not significantly different between the young and mature culm internodes.

Expression analysis showed that both of SoP5CS1 and SoP5CS2 were induced by drought stress. The SoP5CS1 transcript was significantly increased, when compared to control, during PEG incubation. However, the expression of SoP5CS2 was not significantly increased during drought condition. Our study showed that SoP5CS1 transcript and proline accumulation had different pattern. The expression of SoP5CS1 had been significantly increased at 12-hours drought treatment then achieved the highest peak at 24-hours drought treatment. SoP5CS1 transcript level was gradually decreased after 24-hours treatment. In contrast, proline was significantly accumulated at 48-hours drought treatment. The highest proline concentration was achieved at 72-hours drought treatment. The expression and activity of P5CS protein might be inhibited by feedback inhibition regulation of high proline concentration. The proline was continously produced after 48-hours, when SoP5CS1 transcript repressed, might be caused by proline biosynthesis by ornithine pathway. Study in A. thaliana showed that ornithine pathways played a role in proline biosynthesis during drought and salt stress (Roosens et al., 1998).

Based on the similarity of SoP5CS with SbP5CS genes and expression analysis data, we suggest that the *SoP5CS1* gene contributes more significantly to the production of proline during drought stress than *SoP5CS2*. The *SoP5CS1* could potentially be used as a marker to screen sugarcane variety for drought tolerance and may also potentially be useful for the development of transgenic plants tolerant to drought. Further study about SoP5CS1 and *SoP5CS2* gene regulation.

# Acknowledgement

This research was supported by Research Colaboration between Indonesian Biotechnology Research Institute for Estate Crops (BPBPI), PT. Riset Perkebunan Nusantara (RPN), and Indonesian Center for Estate Crops Research and Development (PUSLITBANGBUN) with funding from DIPAAPBN 2012. The Authors are also grateful to Dr. Asmini Budiani, Mr. Soekarno Mismana Putra, Mrs. Niyyah Fitranti, and Mrs. Marini for their assistance and support during research.

### References

- Alberts, B., Johnson, A., Lewis, J., Raff, M., Roberts, K. and Walter, P. (2008). Molecular Biology of the Cell, Fifth Edition. Garland Science, New York.
- Bates, L.S., Waldren, R.P. and Teare, I.D. (1973). Rapid determination of free proline for water-stress studies. *Plant and soil* **39**, 205-207.
- Fujita, T., Maggio, A., Garcia-Rios, M., Bressan, R.A. and Csonka, L.N. (1998). Comparative analysis of the regulation of expression and structures of two evolutionarily divergent genes for delta-1pyrroline-5-carboxylate synthetase from tomato. *Plant Physiology* **118**, 661-674.
- De Grassi, A.D., Lanave, C. and Saccone, C. (2008). Genome duplication and gene-family evolution: the case of three OXPHOS gene families. *Gene* **421**, 1-6.
- Hare, P.D. and Cress, W.A. (1997). Metabolic implications of stress-induced proline accumulation in plants. *Plant Growth Regulation* **21**, 79-102.
- Hong, Z., Lakkineni, K., Zhang, Z. and Verma, D.P.S. (2000). Removal of feedback inhibition of delta-1pyrroline-5-carboxylate synthetase results in increased proline accumulation and protection of plants from osmotic stress. *Plant Physiology* **122**, 1129-1136.
- Hur, J., Jung K.H., Lee, C.H. and An, G. (2004). Stressinducible *OsP5CS2* gene is essential for salt and cold tolerance in rice. *Plant Science* **167**, 417-426.
- Igarashi, Y., Yoshiba, Y., Sanada, Y., Yamaguchi-Shinozaki, K., Wada, K. and Shinozaki, K. (1997). Characterization of the gene for delta-1-pyrroline-5-carboxylate synthetase and correlation between the expression of the gene and salt tolerance in *Oryza sativa* L. *Plant Molecular Biology* **33**, 857-865.
- Iskandar, H.M., Casu, R.E., Fletcher, A.T., Schmidt, S., Xu, J., Maclean, D.J., Manners, J.M. and Bonnett, G.D. (2011). Identification of drought-response

genes and a study of their expression during sucrose accumulation and water deficit in sugarcane culms. *BMC Plant Biology* **11**, 12.

- Kavi Kishor, P.B., Zonglie, H., Miao, G.H., Hu, C.A. and Verma, D.P.S. (1995). Overexpression of  $\Delta^1$ pyrroline-5-carboxylate synthetase increases proline production and confers osmotolerance in transgenic plants. *Plant Physiology* **108**, 1387-1394
- Kavi Kishor, P.B., Sangam, S., Amrutha, R.N., Laxmi, P.S., Naidu, K.R., Rao, K.R.S.S., Rao, S., Reddy, K.J., Theriappan, P. and Sreenivasulu, N. (2005).
  Regulation of proline biosynthesis, degradation, uptake and transport in higher plants: Its implication in plant growth and abiotic stress tolerance. *Current Science* 88, 424-438.
- Patade, V.Y., Bhargava, S. and Suprasanna, P. (2012). Transcript expression profiling of stress responsive genes in response to short-term salt or PEG stress in sugarcane leaves. *Molecular Biology Reports* **39**, 3311-3318.
- Pfaffl, M.W. (2001). A new mathematical models for relative quantification in real time RT-PCR. *Nucleid Acids Research* **29**, e45.
- Roosens, N.H., Thu, T.T., Iskandar, H.M. and Jacobs, M. (1998). Isolation of the ornithine-δaminotransferase cDNA and effect of salt stress on its expression in *Arabidopsis thaliana*. *Plant Physiology* **117**, 263-271.
- Savouré, A., Jaoua, S., Hua, X.J., Ardiles, W., Van Montagu, M. and Verbruggen, N. (1995). Isolation, characterization, and chromosomal location of gene coding the delta-1-pyrroline-carboxylate

synthetase in *Arabidopsis thaliana*. *FEBS Letters* **372**, 13-19.

- Silva, R.L.O., Ferreira Neto, J.R.C., Pandolfi, V., Chabregas, S.M., Burnquist, W.L., Benko-Iseppon, A.M. and Kido, E.A. (2011). Transcriptomic of Sugarcane Osmoprotectant during Drought Stress *In* 'Plants and Environment' (H. Vasanthaiah, ed.). InTech, DOI: 10.5772/23726. Available from: http://www.intechopen.com/books/plants-andenvironment/transcriptomics-of-sugarcaneosmoprotectants-under-drought
- Su, M., Li, X.F., Ma, X.Y. Peng, X.J., Zhao, A.G., Cheng, L.Q., Chen, S.Y. and Liu, G.S. (2011). Cloning two *P5CS* genes from bioenergy sorghum and their expression profiles under abiotic stresses and MeJA treatment. *Plant Science* **181**, 652-659.
- Taiz, L. and Zeiger, E. (2010). Plant Physiology Fifth Edition. Sinauer Associates, Inc., New York.
- Tuchetto-Zolet, A.C., Margis-Pinheiro, M. and Margis, R. (2009). The evolution of pyrroline-5-carboxylate synthase in plants: A key enzyme in proline synthesis. *Molecular Genetics and Genomics* **281**, 87-97.
- Verbruggen, N. and Hermans, C. (2008). Proline accumulation in plants: a review. *Amino Acids* **35**, 753-759
- Zhu, B., Su, J., Chang, M., Verma, D.P.S., Fan Y.L. and Wu, R. (1998). Overexpression of a ∆<sup>1</sup>-pyrroline-5carboxylate synthetase gene and analysis of tolerance to water-and salt-stress in transgenic rice. *Plant Science* **139**, 41-48.