# Quantity and biochemical composition of particulate organic matter in a highly trawled area (Thermaikos Gulf, Eastern Mediterranean Sea)

Antonio Pusceddu,1\* Silvia Bianchelli,2 Roberto Danovaro2

<sup>1</sup>Dipartimento di Scienze della Vita e dell'Ambiente, Università degli Studi di Cagliari, Via Fiorelli 1, 09126 Cagliari; <sup>2</sup>Dipartimento di Scienze della Vita e dell'Ambiente, Università Politecnica delle Marche, Via Brecce Bianche, 60131 Ancona, Italy \*Corresponding author: apusceddu@unica.it

#### ABSTRACT

Bottom trawling represents nowadays one of the most severe anthropogenic disturbances at sea, and determines large impacts on benthic communities and processes. Bottom trawling determines also local sediment resuspension and the effects of the injection of large amounts of surface sediments into the water column have been repeatedly investigated. Few studies have assessed the consequences of sediment resuspension caused by bottom trawling on the quantity, biochemical composition and bioavailability of suspended organic particles and how these eventually rival those exerted by natural storms. To provide insights on this poorly addressed issue, we investigated concentrations and biochemical composition of total and enzymatically digestible pools of particulate organic matter (POM) in the Thermaikos Gulf (Mediterranean Sea) under calm sea conditions, during intensive trawling activities, and after a severe storm. We show here that sediment resuspension caused by trawling can cause large effects on POM quantity, biochemical composition and bioavailability. Both during trawling and after the storm, the relative importance of the carbohydrate pools increased (in the upper water column) and the total lipid concentrations decreased (in the intermediate and bottom layers) when compared to values measured during calm conditions. These results would suggest that bottom trawling could inject in the upper water column POM pools more refractory in nature (e.g., carbohydrates) than those present in calm or after-storm conditions. By contrast, we show also that the bioavailable fraction of biopolymeric C increased significantly during trawling in the upper water column of the shallowest stations and in the bottom water column layer of the deepest ones. These results provide evidence that bottom trawling can influence the overall trophic status of coastal waters, exerting effects similar or stronger than those caused by natural storms, though of variable amplitude depending on the water depth. Since bottom trawling is carried out worldwide and natural storms at sea can be frequent and intense, we claim for the need of assessing new adapting management strategies of bottom trawling in order to mitigate the synergistic impacts of anthropogenic and natural sediment resuspension on coastal biogeochemical cycles.

Key words: Particulate organic matter; bottom trawling; eutrophication; Mediterranean Sea.

Received: July 2015. Accepted: October 2015.

# **INTRODUCTION**

Bottom trawling, along with dredging and dumping, represents one among the most severe physical disturbances generated by human activities at sea (Thrush and Dayton, 2002). Typically, bottom trawling is carried out using heavy ground ropes and chains to drive fish and crustaceans from the seabed into nets (Johnson et al., 2015). Trawling is carried out on many types of grounds, from shallow waters down to the deep continental margins (Puig et al., 2012), by small and large vessels, and for a wide range of target species, including fish and crustaceans (Hinz et al., 2009). These characteristics make bottom trawling one of the preferred methods of industrial fisheries worldwide but, at the same time, one among the human activities at sea most impacting highly vulnerable benthic marine ecosystems (e.g., cold-water corals or coralligenous bottoms; Fowler, 2003; Althaus et al., 2009; Bruckner, 2009; Heifetz et al., 2009; Bongiorni et al., 2010). Recently, not irrelevant damages determined by bottom trawling have been also documented on benthic communities and processes in deep-sea soft bottoms (Pusceddu *et al.*, 2014).

Previous investigations carried out in shallow marine ecosystems have revealed that bottom trawling can generate a plethora of direct and indirect effects on pelagic and benthic environments and biota (Kaiser, 1998; Smith et al., 2003; Thrush and Dayton, 2002; Queiros et al., 2006; Hiddink et al., 2007; Smith et al., 2013). As well as having a direct impact on the stocks of the target species and the by-catch, bottom trawling can also alter the structure and physico-chemical characteristics of the trawled sediment and of the overlying water column (Jennings et al., 2001; Smith et al., 2003; Pusceddu et al., 2005b, 2005c; Puig et al., 2012). In the pelagic realm, bottom trawling can increase turbidity, internal nutrient loads, oxygen consumption, and possibly enhance phytoplankton primary production (Riemann and Hoffmann, 1991; Palanques et al., 2001; Durrieu de Madron et al., 2005).



(Axios, Aliakmon and Pinios rivers; Karageorgis and erating sedimentary C degradation (Polymenakou et al., 2005), nutrient turnover and, thus, enhancing phytoplank-Anagnostou, 2001). Five sampling stations (namely IP01, IP10, IP17, ton blooms (Fanning et al., 1982; Christensen, 1989). One IP38, IP41 at 30, 41, 55, 51, and 54 m depth, respectively) of the evident effects of bottom trawling consists in sediment resuspension which generates visible and highly turwere located along the coast and positioned along a northto-south transect characterised by seasonally intensive bid plumes of suspended particles, with concentrations up bottom trawling activities (Fig. 1). At each station, water to several hundred mg L<sup>-1</sup> near the seabed (Schoellhamer, samples were collected at 2 m, 20 m and about 1 m above 1996; Durrieu de Madron et al., 2005). The injection of the bottom, in September, October 2001 and in February large amounts of surface sediments into the water column, 2002. These periods were selected as putatively represenparticularly when trawling is carried out over soft bottoms tative of calm conditions and no trawling (September (Black and Parry, 1994; Pilskaln et al., 1998), has been 2001), calm conditions with trawling (October 2001) and hypothesized to rival storms as the main agent for sedino trawling after a prolonged period of severe storms ment resuspension and transport on the middle and outer (February 2002). Water samples were collected by means continental shelf of the Middle Atlantic Bight (Churchill, of a rosette sampler equipped with 15 L Niskin bottles. 1989). Whether indeed sediment resuspension induced by After pre-filtration through a 200 µm mesh net to remove bottom trawling has more or less relevance than natural larger zooplankton, the water samples were filtered onto resuspension (as in the case of storms) in fuelling the Whatman GF/F filters (pre-combusted at 450°C, 4 h), imwater column with regenerated nutrients and suspended mediately after collection. Filters were stored at -20°C, organic particles available as food for suspension feeders, until analyses. remains to date a still largely unexplored issue.

To provide insights on this issue, we investigated concentrations and biochemical composition of both total and bioavailable (*i.e.*, enzymatically hydrolizable) pools of suspended organic particles in the Thermaikos Gulf (Mediterranean Sea) along a putative decreasing gradient 40.70 of anthropogenic influence, during three periods: September 2001 (calm sea conditions and no trawling), October 40.60 2001 (trawling period), and February 2002 (no trawling, after a severe storm). More in details, we tested the null 40.50 hypothesis by which the quantity, biochemical composition and bioavailability of suspended particles along the

Bottom trawling can play also a key role in sustaining high productivity on some continental margins by accel-

# **METHODS**

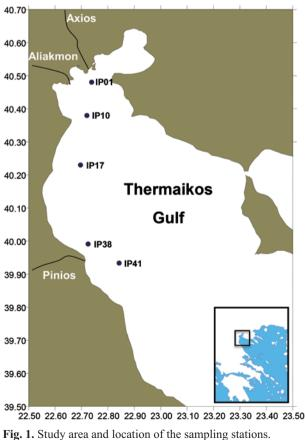
#### Study area and sampling

or severe storms at the sea surface.

The Thermaikos Gulf (Fig. 1) is a micro-tidal environment, located in the North Western Aegean Sea (Eastern Mediterranean), from 39°30'N to 40°38'N and 22°30'E to 23°19'E, with depths ranging from 30 to 200 m. The main circulation is characterized by more saline waters entering the outer shelf of the Gulf over the eastern part, then turning towards the northeast in the inner part; less saline waters flow southerly along the western coastline (Poulos et al., 2000). The Thermaikos Gulf is characterized by an extended shelf (180 km long and 55 km wide) of very smooth relief and by meso-eutrophic conditions (Zervakis et al., 2005). The area under scrutiny, in particular, is characterized in its inner part by strong anthropogenic influences, due to the Thessaloniki city's har-

whole water column are not affected by bottom trawling

Data obtained from the bottom layer of the water col-



umn have been already partially discussed elsewhere (Pusceddu *et al.*, 2005b). In this study we extended the analysis including also the data obtained from the intermediate and surface layers of the water column, to document, if any, the effects of natural and anthropogenic sediment resuspension on the quantity and food availability of (re)suspended organic particles along the entire water column.

# Biochemical composition of particulate organic matter

Concentrations of total particulate proteins (TPRT), total particulate carbohydrates (TCHO) and total particulate lipids (TLIP) were determined according to Hartree (1972) modified by Rice (1982) (proteins), Dubois et al. (1956) (carbohydrates), and Marsh and Weinstein (1966) and Bligh and Dyer (1959) (lipids), respectively. Concentrations of the hydrolysable fractions of particulate proteins (HPRT) and carbohydrates (HCHO) were measured according to Dell'Anno et al. (2000), slightly modified for particulate samples (Pusceddu et al., 2005c). Filters were homogenised in 0.1 M Na-phosphate buffer (pH 7.5), sonicated three times for 1 min (with intervals of 30 s) before enzyme addition. Duplicate filters from each water depth (i.e., treated samples) were added to 100 µL of proteinase-K (1 mg mL<sup>-1</sup>) and 100  $\mu$ L of protease (600  $\mu$ g mL<sup>-1</sup>). An equal volume of Na-P buffer solution, without enzymes (i.e., control samples), was added to another set of filters. All the samples were incubated for 1 h at 37°C, under gentle agitation; they were filtered subsequently onto GF/F filters and rinsed twice with 5 mL of cold 0.1 M Na-P buffer (pH 7.5), in order to remove the digested protein fraction and the surplus of enzymes. Filters muffled at 450°C for 4 h and processed as described above were utilised as blanks. Hydrolysable protein analyses from these samples were carried out spectrophotometrically as described above. Difference in protein concentration between the control and treated samples were assumed to represent the concentration of proteins actually hydrolysed by proteases (hydrolysed proteins, HPRT). For the enzymatic digestion of particulate carbohydrates, the filters were homogenised with 0.1 M Na-phosphate, 0.1 M EDTA (pH 5.0) and sonicated three times for 1 min (with intervals of 30 s). Replicate filters (n=3, treated samples) were added to 100  $\mu$ L of  $\alpha$ -amylase, 50  $\mu$ L of  $\beta$ -glucosidase, 100 µL of proteinase-K and 100 µL of lipase (stock solution of all enzymes was 1 mg mL<sup>-1</sup>). Another set of filters were treated by adding 0.1M Na phosphate, instead of enzyme solutions, and utilised as a control. Filters muffled at 450°C for 4 h and processed as described above, were utilised as blanks. After incubation, all the samples were centrifuged at 2000 g for 10 min and an aliquot of the supernatant was used to determine carbohydrates released from POM hydrolysis. Soluble carbohydrates were determined from the supernatant of the control sample. Carbohydrates from all the supernatants were analysed

spectrophotometrically, as described above. The actual fraction of enzymatically hydrolysed carbohydrates (HCHO) was obtained on the basis of the difference between the carbohydrate concentrations determined in the supernatant of samples containing enzymes and the soluble fraction of the control. Total and hydrolysable carbohydrate and protein and total lipid concentrations were converted into carbon equivalents, using 0.40, 0.49 and 0.75 mgC mg<sup>-1</sup> conversion factors, respectively (Fabiano et al., 1995). The sum of the total protein, carbohydrate and lipid carbon equivalents was reported as particulate biopolymeric organic carbon (BPC, Fabiano and Pusceddu, 1998). Particulate bioavailable organic carbon (BAOC), as a proxy of the organic carbon potentially available for consumers (Pusceddu et al., 2003, 2009), was defined as the sum of carbon equivalents of hydrolysable carbohydrates and proteins (Danovaro et al., 2001).

# Statistical analyses

To test the null hypothesis that the quantity, biochemical composition and bioavailability of suspended particles along the whole water column are not affected by bottom trawling nor by severe storms at the sea surface, three-way permutational analyses of variance (PER-MANOVA; Anderson, 2001; McArdle and Anderson, 2001) were carried out separately for each variable. The design included three orthogonal factors: period (P, 3 fixed levels: calm, trawling, storm), station (S, 5 fixed levels: IP01, IP10, IP17, IP38, IP41), and water depth (D, 3 fixed levels: surface, intermediate, bottom), with n=3 for the combination of factors. In the multivariate context, variations in the biochemical composition of suspended particles were assessed separately for the three water column layers using a 2-way design with period (P, 3 fixed levels: calm, trawling, storm), and station (S, 5 fixed levels: IP01, IP10, IP17, IP38, IP41) as orthogonal sources of variance. The analyses were based on Euclidean distances of previously normalized data, using 4999 random permutations of the appropriate units (Anderson and ter Braak, 2003). Because of the restricted number of unique permutations in the pairwise tests, p values were obtained from Monte Carlo samplings (Anderson and Robinson, 2003). Significant differences among water layers in each station and sampling period, as well as differences among sampling periods in each station and water column layer were then assessed using SNK post-hoc tests.

Canonical analysis of principal coordinates (CAP) was used in the multivariate context to ascertain the allocation of experimental groups to those established a priori. Results from the CAP were then used to visualize, using biplots, differences among experimental groups (*i.e.*, among periods and stations). The PERMANOVA and CAP analyses were performed using the routines included in the PRIMER 6+ software (Clarke and Gorley, 2006).

# RESULTS

Total protein, carbohydrate, lipid, biopolymeric C, hydrolysable protein and carbohydrate and bioavailable organic carbon concentrations at each stations, water depth and sampling period are reported in Tab. 1. The results of the PERMANOVA tests revealed a significant interaction of the three tested factors for all of the investigated variables (Tab. 2). Therefore, in order to identify the eventual significance of the major factor under scrutiny (*i.e.*, trawling *vs* storm effects), we used post-hoc SNK tests to discriminate differences in the concentration of suspended organic matter concentrations: i) among sampling depths during each period and at each station; ii) among sampling periods at each station and water column layer.

The results of the *post-hoc* tests carried out to identify changes in the vertical distribution of suspended particles in the water column during the three different conditions (Tab. 3) reveal: i) the presence during calm conditions in September of a nepheloid layer (*i.e.*, significantly higher concentrations in the bottom layer of the water column) in almost all stations; ii) a more homogeneous distribution of POM (*i.e.*, values in intermediate and surface layers higher than or similar to those in the bottom layer) during trawling activities in October and, though to a lesser extent, after-storm in February. These trends apply to almost all investigated variables and appear to be particularly evident at the shallowest stations IPO1 and IP10.

The *post-hoc* tests carried out to identify variations in the concentration of suspended organic compounds among sampling periods in each water column layer and in all sampling stations (Tab. 4) reveal that: i) the stronger effects of bottom trawling - when compared to calm and after-storm conditions - are generally most evident in the intermediate and bottom layers of the water column, especially for the carbohydrate pools; ii) in some stations (*i.e.*, IP10, IP17, IP38) and pre-eminently for the protein pools, suspended particle concentrations during trawling in October are similar to those observed after-storm in February and consistently higher than those during calm conditions in September.

The results of the 2-way PERMANOVA conducted to identify variations in the biochemical composition of particulate organic matter among calm, trawling and afterstorm conditions and among sampling stations in each of the three layers of the water column reveal the presence of a significant Period × Station interaction for each water column layer (Tab. 5). The bi-plots produced after the CAP analysis to better ascertain, separately for each layer of the water column, changes in the biochemical composition of particulate organic matter during the three sampling periods reveal: i) in the surface layer of the water column a clear segregation of trawling conditions at all stations, with exception of IP17 and IP38, mostly driven by increasing concentrations of carbohydrate pools, whereas storm conditions mostly overlap with calm conditions (Fig. 2A); ii) in the intermediate and bottom layers of the water column a general segregation of trawling and storm (slightly overlapped one each other) from calm conditions, mostly explained by decreasing concentrations of total particulate lipids and increasing concentrations of total and hydrolisable carbohydrate and protein pools during trawling and after storm (Fig. 2B-C); iii) in the bottom layer of the water column, the best segregation among trawling, after-storm and calm conditions in the deepest stations (*i.e.*, IP38 and IP41) (Fig. 2C).

In the surface layer of the water column of all stations, with exception of IP17 and IP38, the bioavailable fraction of particulate biopolymeric C is much higher during trawling activities than in calm and after-storm conditions (Fig. 3A). The positive effect of trawling activities on the bioavailability of particulate biopolymeric C observed in the surface layer of the water column is smoother in the intermediate layer of the water column, where it is evident only in the deepest station IP41 (Fig. 3B). A higher bioavailability of particulate biopolymeric C during trawling activities - when compared to calm and after-storm conditions - is again evident in the bottom layer of the water column, in the deepest stations IP38 and IP41 (Fig. 3C).

#### DISCUSSION

We show here that sediment resuspension caused by intensive bottom trawling can determine effects on particulate organic matter (POM) quantity, biochemical composition and bioavailability which are similar or even stronger than those eventually exerted by storms at the sea surface. On the one hand, this result is in accordance with previous findings from the Middle Atlantic Bight, which postulated that bottom trawling can rival natural resuspension induced by storm conditions (Churchill, 1989). Previous studies, conducted in the Thermaikos Gulf and, comparatively, in the Gulf of Lions (NW Mediterranean Sea), reported changes in the quantitative characteristics of sinking POM, resulting in increased total suspended matter concentrations and gross sedimentation rates through alternate cycles of resuspension and sedimentation associated with natural temporal variability (Grémare et al., 2003; Karageorgis and Anagnostou, 2001; Fernandes et al., 2009; Zeri et al., 2009).

Our results show also that the bottom layer of the water column in the Thermaikos Gulf during calm conditions is characterised generally by concentrations of POM (and almost all its biochemical constituents) higher than those in the intermediate and upper layers. The presence of such a nepheloid layer indicates that natural background levels of sediment resuspension in the Thermaikos Gulf could be relatively high. In this sense, we must there-

ate	
edi	
- El	
nte	
) i:	
), B) i	
E	
5	IS.
ce	ior
urfa	dit
A) surface	Son
$\triangleleft$	ି ଇ
at	002
ons	2
ati	oruary
ntr	pro
lce	Fel
con	n n
lable C cor	110
le	r st
lab	ffei
vai	d a
oa	) and
l bi	
ic C (BPC), and	2001
.);	12
PC	obe
e	)ct
Ő	9
iric	ing
me	wli
oly	tra
obc	ы а
bid	uri
id	, d
lipid	01), d
tal lipid	2001), d
total lipid	er 2001), d
ate, total lipid	mber 2001), d
drate, total lipid	stember 2001), d
hydrate, total lipid	September 2001), d
rbohydrate, total lipid	n (September 2001), d
carbohydrate, total lipid	alm (September 2001), d
ble carbohydrate, total lipid	r calm (
0	nder calm (September 2001), d
olizab	r calm (
olizab	r calm (
hydrolizab	r calm (
hydrolizab	r calm (
hydrolizab	r calm (
olizab	r calm (
hydrolizab	r calm (
able protein, total and hydrolizab	depths in the Thermaikos Gulf under calm (
able protein, total and hydrolizab	depths in the Thermaikos Gulf under calm (
hydrolizable protein, total and hydrolizab	r calm (
ydrolizable protein, total and hydrolizab	depths in the Thermaikos Gulf under calm (
hydrolizable protein, total and hydrolizab	depths in the Thermaikos Gulf under calm (
otal and hydrolizable protein, total and hydrolizab	) bottom depths in the Thermaikos Gulf under calm (
hydrolizable protein, total and hydrolizab	) and C) bottom depths in the Thermaikos Gulf under calm (
otal and hydrolizable protein, total and hydrolizab	) bottom depths in the Thermaikos Gulf under calm (
otal and hydrolizable protein, total and hydrolizab	) and C) bottom depths in the Thermaikos Gulf under calm (

(20 n	1) and C)	(20 m) and C) bottom depths in the Thermaikos Gulf under	s in the Tl	hermaik	os Gulf un	calm	(September 2001)	er 2001), d	uring trawl	ling (Octo	, during trawling (October 2001) and after	nd after sto	storm (February 2002)	ry 2002) čo.	nditions.		
				Proteir	ein			Carbo	phydrate		Total li	pid	Biopolym	eric C	Bi	ioavailable	C
	Station	Condition	Total	_	Hydrolizable	zable	L	otal	Hydroli	zable							
			$\mu g \ L^{^{-1}}$	SD	$\mu g  L^{\text{-1}}$	SD	µg L-¹		$\mu g \ L^{-1}$	SD	$\mu g \ L^{-1}$	SD	$\mu g C \ L^{-1}$	SD	$\mu g C \ L^{-1}$	SD	% of BPC
(Y)	IP01	Calm Trawling Storm	83.7 100.2 117.8	1.3 0.5 7.5	20.4 51.3 8.8	$   \begin{array}{c}     1.5 \\     4.0 \\     0.1 \\   \end{array} $	67.7 80.0 106.7		14.7 28.2 8.5	0.1 0.3 2.1	23.1 23.2 23.2	0.0 3.3 3.3	85.4 98.5 117.8	1.4 4.9 7.5	33.2 53.8 25.1	0.8 3.4 3.4	38.8 54.6 21.3
	IP10	Calm Trawling Storm	38.1 99.6 108.5	2.1 8.4 6.6	2.1 66.6 3.8	0.3 12.2 0.1	32.3 126.2 107.1		0.0 38.4 1.0	0.0 0.0	10.1 9.4 9.3	0.0 4.7 4.7	39.1 103.8 100.5	1.6 15.7 10.2	8.6 52.5 6.8	0.2 11.8 5.1	21.9 50.6 6.7
	IP17	Calm Trawling Storm	51.0 59.5 80.4	0.3 2.0 4.4	11.2 0.6 1.0	$1.7 \\ 0.0 \\ 0.0$	29.1 67.0 95.9		6.5 0.0 6.9	1.7 0.0 2.4	14.3 7.2 7.2	2.4 1.4 1.4	47.3 61.3 83.1	2.6 6.3 4.9	18.8 5.7 8.6	3.3 1.0 2.0	39.7 9.3 10.4
	IP38	Calm Trawling Storm	55.5 65.9 132.1	0.3 2.3 8.7	9.4 10.0 83.3	0.4 0.6 4.7	46.9 80.9 48.4		33.1 11.6 1.0	0.3 0.0 0.0	11.3 7.2 3.1	2.4 0.0 1.7	54.4 70.0 86.4	4.9 10.1 6.4	26.3 14.9 43.5	2.1 0.3 3.6	48.3 21.3 50.4
	IP41	Calm Trawling Storm	57.6 76.1 84.0	6.2 16.8 18.2	16.0 23.2 26.5	0.5 4.1 2.2	38.6 98.8 77.2	6	4.9 54.8 12.3	0.8 0.4 3.3	14.1 3.1 5.0	2.1 1.7 0.0	54.3 79.1 75.8	5.5 18.9 13.1	20.3 35.6 21.6	2.1 3.5 2.4	37.5 45.0 28.5
B)	IP01	Calm Trawling Storm	128.4 132.7 126.1	31.9 0.5 2.3	46.8 45.0 19.8	0.8 0.2 3.2	71.3 91.3 97.4		5.2 0.0 1.0	0.1 0.0 0.0	30.9 21.8 21.8	2.9 1.4 1.4	114.7 117.9 117.1	18.7 2.5 2.8	48.2 38.4 26.5	2.6 1.2 2.7	42.1 32.6 22.6
	IP10	Calm Trawling Storm	48.6 77.7 84.4	$\begin{array}{c} 0.7 \\ 1.0 \\ 0.9 \end{array}$	1.9 48.5 1.0	0.3 3.3 0.0	36.5 113.6 74.8		0.6 0.0 1.0	0.0 0.0	8.9 7.3 7.3	1.0 1.0 1.0	45.0 89.0 76.8	2.2 8.7 2.5	7.8 29.3 6.4	0.9 2.4 0.7	17.4 32.9 8.3
	IP17	Calm Trawling Storm	37.0 72.3 70.3	6.4 0.7 3.3	0.0 18.7 7.8	0.0 0.6 0.4	27.3 84.8 93.5		5.7 0.0 32.5	0.6 0.0 3.5	13.7 3.6 3.6	1.0 2.4 2.4	39.3 72.1 74.6	5.3 3.0 3.9	12.6 11.9 19.5	1.0 2.1 3.4	32.0 16.5 26.2
	IP38	Calm Trawling Storm	81.0 61.4 105.5	2.8 5.4 1.3	18.9 3.2 47.1	6.6 0.2 12.7	48.3 104.1 65.1		11.9 67.8 21.1	0.7 1.9 0.1	15.8 5.0 3.1	2.0 1.4 2.4	70.9 75.5 80.1	4.5 3.3 3.3	25.9 32.4 33.8	5.1 1.9 8.0	36.6 42.9 42.2
	IP41	Calm Trawling Storm	113.2 63.8 70.9	3.7 4.7 9.1	0.0 22.2 23.8	0.0 5.5 0.3	49.5 115.0 93.1		0.0 50.6 1.0	0.0 14.0 0.0	16.6 3.1 2.1	1.0 2.4 1.2	87.7 79.6 73.5	3.7 8.0 5.9	12.4 33.4 13.6	0.8 10.1 1.0	14.2 42.0 18.5
C	IP01	Calm Trawling Storm	173.3 135.1 185.9	6.1 10.3 5.2	76.7 18.8 46.0	3.7 1.1 1.9	150.6 123.4 151.5	5.8 17.6 11.0	73.5 42.0 67.6	5.3 0.9 4.1	40.4 22.2 22.2	1.0 1.9 1.9	175.4 132.2 168.3	6.0 13.5 8.4	97.3 42.6 66.2	4.7 2.3 4.0	55.4 32.2 39.3
	IP10	Calm Trawling Storm	84.9 108.2 105.2	8.0 1.4 7.5	12.9 23.8 28.4	0.7 5.7 4.9	85.6 153.0 105.1		39.3 40.2 1.0	1.9 9.3 0.0	29.9 10.0 10.0	0.5 2.9 2.9	98.3 121.7 101.1	5.2 17.3 6.8	44.5 35.3 21.8	1.4 8.7 4.5	45.3 29.0 21.6
	IP17	Calm Trawling Storm	76.0 105.9 135.1	0.9 6.6 13.1	21.2 21.1 50.0	0.7 2.8 0.8	84.1 98.1 149.0		48.9 27.3 1.0	8.2 6.1 0.0	27.6 1.3 4.0	0.0 0.8 0.4	91.6 91.7 128.7	1.5 9.8 8.4	50.7 21.8 27.9	3.7 4.7 0.7	55.3 23.8 21.6
	IP38	Calm Trawling Storm	103.5 112.8 128.4	0.5 4.2 6.6	26.2 64.0 53.0	9.6 6.2 1.3	74.3 174.5 114.6		44.0 109.8 79.6	$1.0 \\ 19.3 \\ 5.4$	17.5 4.0 6.0	2.9 0.4 0.0	93.5 128.1 113.3	5.6 5.5	43.6 78.2 62.3	7.2 11.0 2.8	46.6 61.0 55.0
	IP41	Calm Trawling Storm	88.9 77.3 100.5	14.6 4.7 5.6	$1.0 \\ 16.1 \\ 39.7$	0.1 1.4 8.0	65.9 139.0 57.4		25.7 97.0 7.5	5.5 7.5 0.6	34.3 6.0 6.7	3.8 0.0 1.9	95.7 98.0 77.2	10.1 5.3 5.5	36.5 51.2 27.5	5.1 3.6 5.6	38.1 52.2 35.6
	Standard dev	eviation (n=3)															

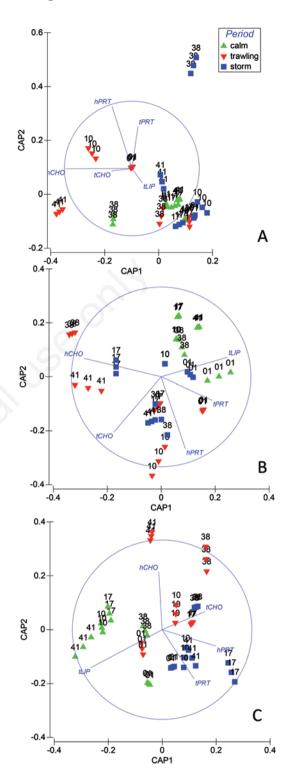
SD, Standard deviation (n=3).

# A. Pusceddu et al.

**Tab. 2.** Results of 3-way PERMANOVA testing for differences in the investigated variables among sampling periods, stations and sampling depths.

	Source	DF	MS	F	Р
Total protein	Period (P)	2	8.2	134.9	***
1	Station (S)	4	12.1	199.4	***
	Depth (D)	2	14.1	232.4	***
	P x s	8	1.5	24.2	***
	P x D	4	1.3	21.7	***
	S x D	8	1.2	19.1	***
	PxSxD	16	0.6	9.9	***
	Residual	90	0.1		
Hydrolysable protein	Period (P)	2	4.0	117.6	***
	Station (S)	4	5.7	165.0	***
	Depth (D)	2	4.5	131.1	***
	Pxs	8	5.1	148.0	***
	PxD	4	1.3	38.4	***
	SxD	8	1.1	31.8	***
	PxSxD	16	2.3	66.9	* * *
	Residual	90	0.0		
Total carbohydrate	Period (P)	2	21.4	292.7	***
	Station (S)	4	2.0	26.7	*** ***
	Depth (D)	2	17.3	236.3	***
	P x s P x D	8 4	2.9 0.4	39.8 5.8	**
	S x D	4	1.1	5.8 14.6	***
	PxSxD	16	0.5	7.4	***
	Residual	90	0.1	<i></i>	
Hydrolysable carbohydrate	Period (P)	2	7.1	270.2	***
Try alory suble carbony arace	Station (S)	4	4.5	173.7	***
	Depth (D)	2	19.7	755.9	***
	Pxs	8	2.9	109.4	***
	PxD	4	0.7	25.2	***
	S x D	8	1.7	66.0	***
	PxSxD	16	1.3	49.6	***
	Residual	90	0.0		
Total lipid	Period (P)	2	21.2	397.8	***
1	Station (S)	4	14.1	264.8	***
	Depth (D)	2	4.0	75.2	***
	P x s	8	0.4	8.5	***
	P x D	4	3.2	60.8	***
	S x D	8	0.4	7.7	***
	PxSxD	16	0.2	3.3	**
	Residual	90	0.1		
Biopolymeric C	Period (P)	2	4.9	66.8	***
	Station (S)	4		156.8	***
	Depth (D)	2	20.9	282.8	***
	Pxs	8	1.5	19.7	***
	PxD	4	1.2	15.7	***
	S x D	8	0.8	11.4	***
	PxSxD	16	0.4	5.6	* * *
	Residual	90	0.1		
Bioavailable organic C	Period (P)	2	2.0	39.3	***
	Station (S)	4	9.3	183.6	***
	Depth (D)	2	19.6	387.0	***
	Pxs	8	2.4	47.8	***
	P x D S x D	4 8	1.1	21.5	***
	S x D P x S x D	8 16	0.6	12.8	***
			1.3	25.2	
	Residual	90	0.1		

DF, degrees of freedom; MS, mean square; F, F value; \*\*\*P<0.001; \*\*P<0.01.



**Fig. 2.** Bi-plots after CAP analysis illustrating spatial (among stations) and temporal (among calm, trawling and after-storm conditions) variations in the biochemical composition of particulate organic matter in the Thermaikos Gulf, in the superficial (A), intermediate (B) and bottom (C) water layers. Vectors are proportional to the correlation of variables with the two major axes. tPRT, total proteins; tCHO, total carbohydrates; tLIP, total lipids; hPRT, hydrolysable proteins; hCHO, hydrolysable carbohydrates.

#### A. Pusceddu et al.

**Tab. 3.** Visual representation of *post-hoc* tests carried out to ascertain variations in the distribution of particulate organic compounds in the water column of the Thermaikos Gulf during calm (September 2001), trawling (October 2001) and after storm (February 2002) conditions. Green, yellow and red cells indicate missing, weak and strong signatures, respectively, of sediment resuspension in the upper water column layer.

Condition (period)	Variable	IP01	IP10	IP17	IP38	IP41
Calm (Sept 2001)	Total protein			B>S>I		
	Hydrolysable protein			B>S>I	B>S	S>B>I
	Total carbohydrate					
	Hydrolysable carbohydrate	B>S>I				
	Total lipid				B>S	
	Biopolymeric C					
	Bioavailable organic C			B>S>I		
Trawling (Oct 2001)	Total protein	B,I>S		B>I>S	B>I,S	B>I
-	Hydrolysable protein	S>I>B	S,I>B	B,I>S	B>S>I	ns
	Total carbohydrate	B>I>S	ns		B>I,S	B>I
	Hydrolysable carbohydrate		B,S>I			B>I,S
	Total lipid	ns	ns	S>B	S>B	B>I,S
	Biopolymeric C	B,I>S	B>I	B>I,S	B>I,S	B>I
	Bioavailable organic C	S>B,I	S>I	B>I>S	B>I>S	
After storm (Feb 2002)	Total protein	B>S,I	B,S>I	B>S>I	B,S>I	B>I
	Hydrolysable protein		B>S>I		S>I,B	I>B
	Total carbohydrate	B>S>I	B,S>I			I>S>B
	Hydrolysable carbohydrate	B>S>I	ns	I>S>B		B,S>I
	Total lipid	ns	ns 📿	S>B	B>S	B,S>I
	Biopolymeric C	B>S,I	B,S>I	B>S,I	B>S,I	ns
	Bioavailable organic C	B>S,I	B>S,I		B>S,I	B,S>I

B, bottom; I, intermediate; S, surface.

**Tab. 4.** Visual representation of *post-hoc* tests carried out to ascertain variations in the concentration of particulate organic compounds in the Thermaikos Gulf during calm (September, C), trawling (October 2001, T) and after storm (February 2002, S) conditions in the three water column layers. Green/white, yellow, light blue and red cells indicate missing effects of both trawling and storm, stronger effects of storm, similar effects of storm and trawling, stronger effects of trawling, respectively.

Water layer	Variable	IP1	IP10	IP17	IP38	IP41
Surface	Total protein	S>T>C	S,T>C	S,T>C	S,T>C	ns
	Hydrolysable protein	T>C>S	T>S>C		S>C,T	S,T>C
	Total carbohydrate	S>T>C	S,T>C	S>T>C	ns	S,T>C
	Hydrolysable carbohydrate	T>C>S	T>S>C	S>C>T		T>S>C
	Total lipid	ns	ns			
	Biopolymeric C	S>T>C	S,T>C	S>T>C	S>C	ns
	Bioavailable organic C	T>C>S	T>C>S		S>C>T	T>C
Intermediate	Total protein	T>S	S>T>C	S,T>C	S>C>T	
	Hydrolysable protein		T>C>S	T>S>C	S>C>T	S,T>C
	Total carbohydrate	S>T>C	T>S>C	T>S>C	T>S>C	T>S>C
	Hydrolysable carbohydrate			S>C>T	T>S>C	T>S>C
	Total lipid		ns			
	Biopolymeric C	ns	S,T>C	S,T>C	S>C	
	Bioavailable organic C		T>C>S	S>C>T	ns	T>S>C
Bottom	Total protein		S,T>C	T>S>C	S>T>C	S>T
	Hydrolysable protein		S,T>C	S>T,C	S,T>C	S>T>C
	Total carbohydrate	ns	T>S>C	S>T,C	T>S>C	T>S>C
	Hydrolysable carbohydrate				S,T>C	T>C>S
	Total lipid					
	Biopolymeric C		ns	S>T,C	T>S>C	
	Bioavailable organic C				S,T>C	T>C,S

ns, not significant.

fore acknowledge that a certain (unknown) proportion of variance among calm, trawling, and after-storm conditions is most likely associated to natural temporal variability in the POM quantity and biochemical composition in the Thermaikos Gulf. Indeed, variations in the concentration of POM along the water column, as well as in its biochemical composition, can be the result of biological processes, including among the others primary productivity and particle consumption (Fabiano and Pusceddu, 1998; Fabiano et al., 2001). Moreover, concentration and composition of POM can be affected, in particular along the continental shelf, by rivers discharge (Goñi et al., 2013). This latter, however, was most likely not the case as the analysis of meteorological data in the region during the study period revealed a very dry season in autumn 2001, accompanied by very low levels of river discharge (Tragou et al., 2005)

Differences in the environmental characteristics among the sampling periods appeared to be particularly relevant between September-October 2001 and February 2002. In fact, the hydrological characteristics of the Thermaikos Gulf did not change markedly from September (calm conditions) to October 2001 (during trawling), when pronounced thermoclines and haloclines were recorded at ca. 35-40 m depth in the whole study area (Tragou et al., 2005; Zervakis et al., 2005). On the other hand, a series of cold fronts that passed over the region in late January 2002 completely homogenised the thermohaline structure of the water column in February 2002 (Tragou et al., 2005; Zervakis et al., 2005). Moreover, during this period, a low salinity, low temperature water front occurred along the western boundary of the Gulf, characterised by strong, vertically homogeneous southward velocities of up to 20 cm s<sup>-1</sup> (Zervakis *et al.*, 2005).

These large differences would make in principle difficult interpreting the differences in POM characteristics among the September-October 2001 and February 2002 periods. However, the lack of significant variations in the physicochemical characteristics from calm to trawling conditions, at least, allows us to corroborate the hypothesis by which bottom trawling is a major factor stimulating sediment resuspension and, as a consequence, increasing POM concentrations in the water column as well as significantly modifying its biochemical composition and bioavailability for consumers. This result is indeed consistent with previous investigations carried out by means of both correlative and manipulative approaches, which generally demonstrated that bottom trawling can significantly inject large amounts of sediments and associated POM into the overlying water column (Durrieu de Madron et al., 2005; Pusceddu et al., 2005a, 2005c; Martín et al., 2014b). Our results paradigmatically demonstrate that along with the well-known mechanisms of pelagic-benthic coupling associated with sedimentation processes of POM (Graf, 1992), the reverse exchange of material (i.e., benthicpelagic coupling, sensu Marcus and Boero, 1998) stimulated by sediment resuspension caused by anthropogenic and, to a lesser extent, natural processes can have important consequences on POM stocks in the water column.

We report here also that the transition from calm to trawling and to after-storm conditions is characterised by clear changes in the biochemical composition of POM. In particular, we show that both during trawling in October and after-storm in February, the relative importance of total and hydrolysable carbohydrates increases significantly when compared to values measured during calm conditions. At the same time, suspended POM during trawling and after the storm is also characterised by lipid

	Source	DF	MS	F	Р
Surface	Period	2	34.302	85.383	***
	Station	4	15.271	38.012	***
	Period x Station	8	9.7823	24.349	***
	Residual	30	0.40175		
	Total	44			
Intermediate	Period	2	27.632	102.07	***
	Station	4	21.758	80.37	***
	Period x Station	8	8.6978	32.128	***
	Residual	30	0.27072		
	Total	44			
Bottom	Period	2	28.789	106.5	***
	Station	4	21.519	79.606	***
	Period x Station	8	8.5294	31.553	***
	Residual	30	0.27032		
	Total	44			

**Tab. 5.** Results of PERMANOVA analysis testing for differences in the biochemical composition of particulate organic matter considering all investigated variables in the three layers of the water column.

DF, degrees of freedom; MS, means square; F, F value; \*\*\*P<0.001.

#### A. Pusceddu et al.

concentrations significantly lower than those in calm conditions. The gross biochemical composition of POM is the result of a complex multiple-source array of biotic and abiotic factors (Danovaro *et al.*, 2000) and variations in the relative importance of protein, carbohydrate and lipid contents can be highly indicative of changes in the labile *vs* refractory nature of particles (Fabiano *et al.*, 2001). Carbohydrates are usually associated with organic matter pre-eminently refractory in nature (Grémare *et al.*, 2003; Pusceddu *et al.*, 2009), so that our results strongly suggests that sediment resuspension caused by trawling and, though to a lesser extent, by storms can lower the food availability of suspended organic particles. This hypothesis is also corroborated by the significant decrease, during trawling, in the concentration of particulate lipids, whose major fraction is generally highly labile (Carreira *et al.*, 2010). Altogether these results would suggest that OM particles resuspended after bottom trawling could more refractory in nature than those present in the water column in calm or after-storm conditions. Nevertheless, we report here that, in contrast with what hypothesized from the gross biochemical composition only, the bioavailable fraction of particulate biopolymeric C increases significantly during trawling, though not consistently at all stations and water layer. This apparent incongruence is due to the fact that while total protein, lipid and carbohydrate pools include generally a very heterogeneous complex of organic compounds which are not

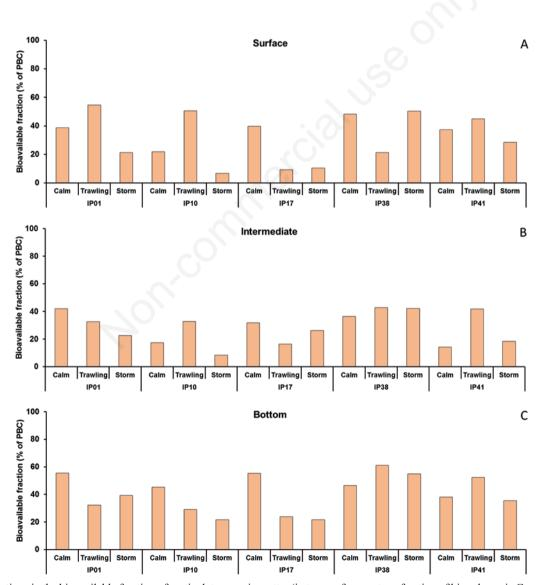


Fig. 3. Variations in the bioavailable fraction of particulate organic matter (in terms of percentage fraction of biopolymeric C enzymatically digestible) in the Thermaikos Gulf during calm (September 2001), trawling (October 2001) and after-storm (February 2002) conditions.

equally reactive to degradation (Pusceddu *et al.*, 2009), the enzymatically digestible fractions of protein and carbohydrate pools (*i.e.*, the bioavailable fraction of organic C; Dell'Anno *et al.*, 2000; Pusceddu *et al.*, 2003) are more reliable descriptors of organic matter food availability to consumers than the gross biochemical composition alone (Fabiano and Pusceddu, 1998; Pusceddu *et al.*, 1999; Danovaro *et al.*, 2001).

The apparent positive effect of bottom trawling on the bioavailability of suspended POM is however, most clearly confined to the bottom layer of the deepest stations investigated in this study. This result does not allow us concluding that sediment resuspension induced by trawling can cause the injection of labile organic compounds in the whole water column, nor that the faster mobilisation rates of organic C buried in the sediment after trawling in coastal sediments is a major factor contributing to coastal eutrophication (Polymenakou *et al.*, 2005; Pusceddu *et al.*, 2005c).

Previous studies carried out in the field and under laboratory conditions have demonstrated that sediment resuspension caused by storms or trawling activities can enhance either suspended or sedimentary POM quantity and bioavailability (Pusceddu et al., 2005a, 2005b, 2005c). In particular, benthic microbes exposed to O2-rich waters caused by sediment disturbance induced by trawling can stimulate a faster mobilisation of organic C buried in the sediment, injecting more labile molecules into the system (Polymenakou et al., 2005). Other studies have also demonstrated that bottom trawling in coastal waters creates plumes of resuspended sediments which last just a few hours in the water column (Schoellhamer, 1996; Palanques et al., 2001; Durrieu de Madron et al., 2005). Nevertheless, volumes moved from the sediment to the water column can be huge if trawling activities are chronic as observed in several regions of the Mediterranean Sea (Martín et al., 2014a). In such conditions we can hypothesize that the overall enhancement of C cycling in the water column and in the upper layers of the sediment exposed to chronic bottom trawling might stimulate an increase of available nutrients able, in turn, to sustain increased levels of primary productivity, ultimately leading to a potential internal eutrophication process (Polymenoakou et al., 2005).

Overall, the results of this study are very different from what, instead, observed in deep-sea sediments exposed to chronic trawling activities, where the lack of a conspicuous re-deposition from the water column determines a dramatic lowering of organic C sedimentary contents and turnover rates (Pusceddu *et al.*, 2014).

# CONCLUSIONS

Although limited to a very short-term analysis, likely biased by the uncontrolled seasonal variations in the quantity and biochemical composition of POM, our results corroborate the most recent literature which demonstrates that bottom trawling represents a major threat not only for commercially exploited target species and the associated by-catch, but can have also important consequences on the biogeochemical cycling of organic C. Our results have also shown that the effects of intensive trawling activities can rival those (temporarily) exerted by natural events (e.g., storms). Bottom trawling represents the most common fishing practice worldwide, it is being carried out at progressively deeper depths (Puig et al., 2012) and is exerting severe consequences on the submersed seascape (Martín et al., 2014a) as well on the biodiversity and functioning of marine ecosystems (Pusceddu et al., 2014). Since bottom trawling is carried out worldwide and natural storms at sea can be frequent and intense, we claim for the need of assessing new adapting management strategies of bottom trawling in order to mitigate the synergistic impacts of anthropogenic and natural sediment resuspension on coastal biogeochemical cycles..

# ACKNOWLEDGMENTS

This work has been supported by the project INTER-POL (EVK3-2000–0023) of the European Commission.

#### REFERENCES

- Althaus F, Williams A, Schlacher TA, Kloser RJ, Green MA, Barker BA, Bax NJ, Brodie P, Schlacher-Hoenlinger MA, 2009. Impacts of bottom trawling on deep-coral ecosystems of seamounts are long-lasting. Mar. Ecol. Prog. Ser. 397: 279-294.
- Anderson MJ, 2001. A new method for non-parametric multivariate analysis of variance. Austral. Ecol. 26:32-46.
- Anderson MJ, Robinson J, 2003. Generalised discriminant analysis based on distances. Aust. N.Z. J. Stat. 45:301-318.
- Anderson MJ, ter Braak CJF, 2003. Permutation tests for multifactorial analysis of variance. J. Stat. Comput. Sim. 73: 85-113.
- Black KP, Parry GD, 1994. Sediment transport rates and sediment disturbance due to scallop dredging in Port Phillip Bay. Mem. Queensl. Mus. 36:327-341.
- Bligh EG, Dyer WJ, 1959. A rapid method for total lipid extraction and purification. Can. J. Biochem. Physiol. 37:911-917.
- Bongiorni L, Mea M, Gambi C, Pusceddu A, Taviani M, Danovaro R, 2010. Deep-water scleractinian corals promote higher biodiversity in deep-sea meiofaunal assemblages along continental margins. Biol. Conserv. 143:1687-1700.
- Bruckner AW, 2009. Rate and extent of decline in *Corallium* (pink and red coral) populations: existing data meet the requirements for a CITES Appendix II listing. Mar. Ecol. Progr. Ser. 397:319-332.
- Carreira RS, Araújo MP, Costa TLF, Ansari NR, Pires LCM, 2010. Lipid biomarkers in deep sea sediments from the Campos Basin, SE Brazilian continental margin. Org. Geochem. 41:879-884.

- Christensen JP, 1989. Sulfate reduction and carbon oxidation rates in continental shelf sediments, an examination of offshelf carbon transport. Cont. Shelf Res. 9:223-246.
- Churchill JH, 1989. The effect of commercial trawling on sediment resuspension and transport over the Middle Atlantic Bight continental shelf. Cont. Shelf Res. 9:841-864.
- Clarke KR, Gorley RN, 2006. Primer v6: user manual/tutorial. PRIMER-E, Plymouth, p.190.
- Danovaro R, Dell'Anno A, Pusceddu A, Marrale D, Della Croce N, Fabiano M, Tselepides A, 2000. Biochemical composition of pico-, nano- and micro-particulate organic matter and bacterioplankton biomass in the oligotrophic Cretan Sea (NE Mediterranean). Progr. Oceanogr. 46:279-310.
- Danovaro R, Dell'Anno A, Fabiano M, 2001. Bioavailability of organic matter in the sediments of the Porcupine Abyssal Plain. Mar. Ecol. Progr. Ser. 220:25-32.
- Dell'Anno A, Fabiano M, Mei ML, Danovaro R, 2000. Enzymatically hydrolysed protein and carbohydrate pools in deep-sea sediments: estimates of the potential bioavailable fraction and methodological considerations. Mar. Ecol. Progr. Ser. 196:15-23.
- Dubois M, Gilles KA, Hamilton JK, Rebers PA, Smith F, 1956. Colorimetric method for determination of sugars and related substances. Anal. Chem. 28:350-356.
- Durrieu de Madron X, Ferre B, Le Corre G, Grenz C, Conan P, Pujo Pay M, Buscail R, Bodiot O, 2005. Trawling-induced resuspension and dispersal of muddy sediments and dissolved elements in the Gulf of Lion (NW Mediterranean). Cont. Shelf Res. 25:2387-2409.
- Fabiano M, Danovaro R, Fraschetti S, 1995. A three-year time series of elemental and biochemical composition of organic matter in subtidal sediments of the Ligurian Sea (northwestern Mediterranean). Cont. Shelf Res. 15:1453-1469.
- Fabiano M, Pusceddu A, 1998. Total and hydrolizable particulate organic matter (carbohydrates, proteins and lipids) at a coastal station in Terra Nova Bay (Ross Sea, Antarctica). Polar Biol. 19:125-132.
- Fabiano M, Pusceddu A, Dell'Anno A, Armeni M, Vanucci S, Lampitt R, Wolff G, Danovaro R, 2001. Fluxes of phytopigments and labile organic matter to the deep ocean in the NE Atlantic Ocean. Progr. Oceanogr. 50:89-104.
- Fanning KA, Carder KL, Betzer PR, 1982. Sediment resuspension by coastal waters: a potential mechanism for nutrient re-cycling on the ocean's margins. Deep Sea Res. 29:953-965.
- Fernandes L, Bhosle NB, Prabhu Matondkar SG, Bhushan R, 2009. Seasonal and spatial distribution of particulate organic matter in the Bay of Bengal. J. Mar. Sys. 77:137-147.
- Fowler CW, 2003. Tenets, principles, and criteria for management: the basis for systemic management. Mar. Fish. Rev. 65:1-55.
- Goñi MA, Hatten JA, Wheatcroft RA, Borgeld JC, 2013. Particulate organic matter export by two contrasting small mountainous rivers from the Pacific Northwest, U.S.A. J. Geophys. Res. Biogeosci. 118:112-134.
- Graf G, 1992. Benthic-pelagic coupling: a benthic view. Oceanogr. Mar. Biol. Ann. Rev. 30:149-190.
- Grémare A, Amouroux JM, Cauwet G, Charles F, Courties C, De Bovée F, Dinet A, Devenon JL, Durrieu De Madron X, Ferre B, Fraunie P, Joux F, Lantoine F, Lebaron P, Naudin JJ, Palanques A, Pujo-Pay M, Zudaire L, 2003. The effects of a strong winter storm on physical and biological variables at a

shelf site in the Mediterranean. Oceanol. Acta 26:407-419.

- Hartree EF, 1972. Determination of proteins: a modification of the Lowry method that gives a linear photometric response. Anal. Biochem. 48:422-427.
- Heifetz J, Stone RP, Shotwell SK, 2009. Damage and disturbance to coral and sponge habitat of the Aleutian Archipelago. Mar. Ecol. Progr. Ser. 397:295-303.
- Hiddink JG, Jennings S, Kaiser MJ, 2007. Assessing and predicting the relative ecological impacts of disturbance on habitats with different sensitivities. J. Appl. Ecol. 44:405-413.
- Hinz H, Prieto V, Kaiser MJ, 2009. Trawl disturbance on benthic communities: chronic effects and experimental predictions. Ecol. Appl. 19:761-773.
- Jennings S, Pinnegar JK, Polunin NVC, Warr KJ, 2001. Impacts of trawling disturbance on the trophic structure of benthic invertebrate communities. Mar. Ecol. Progr. Ser. 213:127-142.
- Johnson AF, Gorelli G, Jenkins SR, Hiddink JG, Hinz H, 2015. Effects of bottom trawling on fish foraging and feeding. Proc. R. Soc. B 282:20142336.
- Kaiser M, 1998. Significance of bottom fishing disturbance. Conserv. Biol. 12:1230-1235.
- Karageorgis AP, Anagnostou CL, 2001. Particulate matter spatial-temporal distribution and associated surface sediment properties: Thermaikos Gulf and Sporades Basin, NW Aegean Sea. Cont. Shelf Res. 21:2141-2153.
- Marcus NH, Boero F, 1998. Minireview: the importance of benthic-pelagic coupling and the forgotten role of life cycles in coastal aquatic systems. Limnol. Oceanogr. 43:763-768.
- Marsh JB, Weinstein DB, 1966. A simple charring method for determination of lipids. J. Lipid Res. 7:574-576.
- Martín J, Puig P, Palanques A, Giamportone A, 2014a. Commercial bottom trawling as a driver of sediment dynamics and deep seascape evolution in the Anthropocene. Anthropocene 7:1-15.
- Martín J, Puig P, Palanques A, Ribó M, 2014b. Trawling-induced daily sediment resuspension in the flank of a Mediterranean submarine canyon. Deep Sea Res. II 104:174-183.
- McArdle BH, Anderson MJ, 2001. Fitting multivariate models to community data: a comment on distance-based redundancy analysis. Ecology 82:290-297.
- Palanques A, Guillén J, Puig P, 2001. Impact of bottom trawling on water turbidity and muddy sediment of an unfished continental shelf. Limnol. Oceanogr. 46:1100-1110.
- Pilskaln CH, Churchill JH, Mayer LM, 1998. Resuspension of sediment by bottom trawling in the Gulf of Maine and potential geochemical consequences. Conserv. Biol. 12:1223-1229.
- Polymenakou PN, Pusceddu A, Tselepides A, Polychronaki T, Giannakourou A, Fiordelmondo C, Hatziyanni E, Danovaro R, 2005. Benthic microbial abundance and activities in an intensively trawled ecosystem (Thermaikos Gulf, Aegean Sea). Cont. Shelf Res. 25:2570-2584.
- Poulos SE, Chronis GTh, Collins MB, Lykousis V, 2000. Thermaikos Gulf coastal system, NW Aegean Sea: an overview of water/sediment fluxes in relation to air-land-ocean interactions and human activities. J. Mar. Syst. 25:47-76.
- Puig P, Canals M, Company JB, Martín J, Amblas D, Lastras G, Palanques A, Calafat AM, 2012. Ploughing the deep sea floor. Nature 489:286-289.
- Pusceddu A, Bianchelli S, Martín J, Puig P, Palanques A, Masqué P, Danovaro R, 2014. Chronic and intensive bottom

trawling impairs deep-sea biodiversity and ecosystem functioning. Proc. Natl. Acad. Sci. 111:8861-8866.

- Pusceddu A, Dell'Anno A, Fabiano M, Danovaro R, 2009. Quantity and bioavailability of sediment organic matter as signatures of benthic trophic status. Mar. Ecol. Progr. Ser. 375:41-52.
- Pusceddu A, Dell'Anno A, Manini E, Fabiano M, Sarà G, Danovaro R, 2003. Enzymatically hydrolysable protein and carbohydrate sedimentary pools as indicators of the trophic state of 'detritus sink' systems: a case study in a Mediterranean coastal lagoon. Estuaries 26:641-650.
- Pusceddu A, Fiordelmondo C, Danovaro R, 2005a. Sediment resuspension effects on the benthic microbial loop in experimental microcosms. Microb. Ecol. 50:602-613.
- Pusceddu A, Fiordelmondo C, Polymenakou P, Polychronaki T, Tselepides A, Danovaro R, 2005b. Effects of bottom trawling on the quantity and biochemical composition of organic matter in coastal marine sediments (Thermaikos Gulf, northwestern Aegean Sea). Cont. Shelf Res. 25:2491-2505.
- Pusceddu A, Grémare A, Escoubeyrou K, Amouroux JM, Fiordelmondo C, Danovaro R, 2005c. Impact of natural (storm) and anthropogenic (trawling) sediment resuspension on particulate organic matter in coastal environments. Cont. Shelf Res. 25:2506-2520.
- Pusceddu A, Sarà G, Armeni M, Fabiano M, Mazzola A, 1999. Seas on a land spatial changes in the sediment organic matter of a semi-enclosed marine system (W-Mediterranean Sea). Hydrobiologia 397:59-70.
- Queiros AM, Hiddink JG, Kaiser MJ, Hinz H, 2006. Effects of chronic bottom trawling disturbance on benthic biomass, production and size spectra in different habitats. J. Exp. Mar. Biol. Ecol. 335:91-103.
- Rice DL, 1982. The detritus nitrogen problem: new observations

and perspectives from organic geochemistry. Mar. Ecol. Progr. Ser. 9:153-162.

- Riemann B, Hoffmann E, 1991. Ecological consequences of dredging and bottom trawling in the Limfjord, Denmark. Mar. Ecol. Progr. Ser. 69:171-178.
- Schoellhamer DH, 1996. Anthropogenic sediment resuspension mechanisms in a shallow microtidal estuary. Estuar. Coas. Shelf Sci. 43:533-548.
- Smith BE, Collie JS, Lengyel NL, 2013. Effects of chronic bottom fishing on the benthic epifauna and diets of demersal fishes on northern Georges Bank. Mar. Ecol. Prog. Ser. 472:199-217.
- Smith CJ, Rumohr H, Karakassis I, Papadopoulou KN, 2003. Analysing the impact of bottom trawls on sedimentary seabeds with sediment profile imagery. J. Exp. Mar. Biol. Ecol. 285-286: 479-496.
- Thrush SF, Dayton PK, 2002. Disturbance to marine benthic habitats by trawling and dredging: implication for marine biodiversity. Annu. Rev. Ecol. Syst. 33:449-473.
- Tragou E, Zervakis V, Papageorgiou E, Stavrakakis S, Lykousis V, 2005. Monitoring the physical forcing of resuspension events in the Thermaikos Gulf-NW Aegean during 2001-2003. Cont. Shelf Res. 25:2315-2331.
- Zeri C, Kontoyiannis H, Giannakourou A, 2009. Distribution, fluxes and bacterial consumption of total organic carbon in a populated Mediterranean Gulf. Cont. Shelf Res. 29:886-895.
- Zervakis V, Karageorgis AP, Kontoyiannis H, Papadopoulos V, Lykousis V, 2005. Hydrology, circulation and distribution of particulate matter in Thermaikos Gulf (NW Aegean Sea), during September 2001-October 2001 and February 2002. Cont. Shelf Res. 25:2332-2349.