

Al-Khwarizmi Engineering Journal, Vol. 13, No. 1, P.P. 62-69 (2017)

# Proposed Hybrid Sparse Adaptive Algorithms for System Identification

Mahmood A. K Abdulsattar\* Samer Hussein Ali\*\*

\*,\*\*Department of Electrical Engineering /College of Engineering/ University of Baghdad \*Email:<u>mahmood.abdulsattar@googlemail.com</u> \*\*Email: <u>msc\_eng\_samerhussein@yahoo.com</u>

> (Received 29 August 2016; accepted 19 December 2016) https://doi.org/10.22153/kej.2017.12.003

#### Abstract

For sparse system identification, recent suggested algorithms are  $\ell_0$ -norm Least Mean Square ( $\ell_0$ -LMS), Zero-Attracting LMS (ZA-LMS), Reweighted Zero-Attracting LMS (RZA-LMS), and p-norm LMS (p-LMS) algorithms, that have modified the cost function of the conventional LMS algorithm by adding a constraint of coefficients sparsity. And so, the proposed algorithms are named  $\ell_0$ -ZA-LMS,  $\ell_0$ -RZA-LMS, p-ZA-LMS and p-RZA-LMS that are designed by merging twoconstraints from previous algorithms to improve the convergence rate and steady state of MSD for sparse system. In this paper, a complete analysis was done for the theoretical operation of proposed algorithms by exited white Gaussian sequence for input signal. The discussion of mean square deviation (MSD) with regard to parameters of algorithms and system sparsity was observed. In addition, in this paper, the correlation between proposed algorithms and the last recent algorithms were presented and the necessary conditions of these proposed algorithms were planned to improve convergence rate. Finally, the results of simulations are compared with theoretical study (?), which is presented to match closely by a wide-range of parameters.

**Keywords:** Adaptive filter,  $\ell_0$ -LMS, zero-attracting, p-LMS, mean square deviation, Sparse system identification.

### 1. Introduction

Adaptive filtering is a difficult problem when the involved impulse response is sparse. Least Mean Square (LMS) algorithm used in many applications for example system identification, echo cancelation, and channel equalization, due to its easy implementation, good performance, and high robustness, [1–3].

The impulse response of a sparse system contains many zeros or near-zero coefficients and few large ones [4]. For this system, the conventional LMS not ever takes improvement of the sparsity. In latest years, a number of algorithms suggested depend on LMS to improve the feature of sparsity. The proportionate NLMS(PNLMS) algorithm and its improved ones, which use the individual step size with respect the coefficients of filter in proportional to improve the convergence rate of them[5, 6]. The recently developed sparse signal processing part [7–11]. The estimation of these algorithms is applied the features of unknown impulse response then added sparsity constraints to the cost function of gradient descent.

It is essential to deportment a theoretical examination of proposed algorithms. Numerical simulations proved the proposed algorithms have better performance than recent algorithms for sparse system identification, due to both minimized steady-state MSD and improved convergence rate.

#### 1.1. Relation to Other Works

The mean square evaluation has been illustrated for LMS algorithm and a share of its deviations, the optimal algorithm parameters has been selected to characterize the theoretically performance. LMS algorithm was proposed by Widrow for the first time in [12] and its performance was studied in [13]. Later, the mathematical frame of mean square analysis was established by Horowitz and Senne via examining the coefficients vector and succeeded the closedform appearance of MSD [14], which was make simpler by Weinstein and Feuer [15]. A brief analysis, which planned in [16] depend on a style of adaptive algorithms, that presents linear timeinvariant processes depend on the instantaneous of gradient vector and the LMS is the simplest algorithm. Likewise, the examination of Normalized LMS has involved (NLMS) extremely attention [17,18]. Even so, the styles stated, which are professional in their own background, might no longer be straight usedin $\ell_0$ -LMS, since its nonlinearity. The MSD analysis of ZA-LMS and p-LMS have been operated in [19, 201.

#### **1.2. Main Contribution**

The contribution which presented in this paper is on the performance analysis of steady-state. Then, the stability condition on step size is chosen. After that, the rule to select the parameter for steady-state performance is suggested. Finally, the steady-state MSD is achieved with the optimal parameter for proposed algorithms over the traditional algorithm.

Another contribution is on behavior of instantaneous analysis that implies the convergence rate for LMS algorithm. Also, the convergence rates of proposed algorithms are compared with that of standard LMS.

# Background Standard LMS Algorithm

Let  $\mathbf{h} = [h_0 h_1 h_2 \dots h_{L-1}]^T$  denotes the coefficient vector of filter, e.g., an impulse response of FIR filter;  $\mathbf{x}(n) = [x (n) x (n - 1) \dots x (n - L + 1)]^T$  denotes a vector of input signal where L is the filter length,  $d(\mathbf{n})$  denotes a desired signal,  $\mathbf{v}(n)$  illustrates the observation noise vector, y(n) denotes the output signal,  $\mathbf{h}_a(n)$  illustrates the estimated coefficient vector of adaptive filter at iteration and  $\mathbf{e}(n)$  denotes an estimation error.

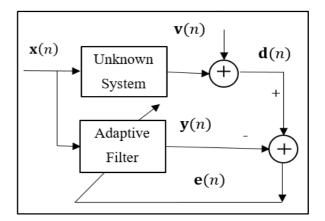


Fig. 1. Adaptive System Identification (Direct System Modeling).

- $d(n) = \mathbf{x}^{\mathrm{T}}(n) \mathbf{h} + v(n) \qquad \dots (1)$
- $y(n) = \mathbf{x}^{\mathsf{T}}(n)\mathbf{h}_{\mathsf{a}}(n) \qquad \dots (2)$
- e(n) = d(n) y(n) ...(3)

The cost function of traditionalLMS  $\mathbb{C}(n)$  is expressed as

$$\mathbb{C}(n) = \frac{1}{2}e(n)^2 \qquad \dots (4)$$

The filter coefficient vector for LMS is updated by:

$$\mathbf{h}_{\mathbf{a}}(n+1) = \mathbf{h}_{\mathbf{a}}(n) - \mu \frac{\partial \mathbb{C}(n)}{\partial \mathbf{h}_{\mathbf{a}}(n)}$$
  

$$\mathbf{h}_{\mathbf{a}}(n+1) = \mathbf{h}_{\mathbf{a}}(n) + \mu e(n)\mathbf{x}(n) \qquad \dots (5)$$
  
Where  $\mu$  is the step size of adaptation [1].

#### **3.** $\ell_0$ -LMS Algorithm

This algorithm was derived by inserting an  $\ell_0$ -norm constraint as a sparsity constraint to the cost function of traditional LMS to improve the convergence of LMS algorithm for sparse system identification [ $\xi$ ].

The cost function is presented by the factorization

The update of adaptive filter coefficient:

$$\mathbf{h}_{\mathbf{a}}(n+1) = \mathbf{h}_{\mathbf{a}}(n) + \mu \, e(n) \, \mathbf{x}(n) - \rho_{\boldsymbol{\ell}_0} \mathbf{s}(n) \dots (7)$$

$$\mathbf{s}(n) = \beta \, sgn(\mathbf{h}_{\mathbf{a}}(n)) \, e^{-\beta |\mathbf{h}_{\mathbf{a}}(n)|} \dots (8)$$

Where  $\rho_{\ell_0} = \mu \gamma_{\ell_0}$  is a parameter used to stabilize the estimation of error and the latest constraint, parameter  $\beta$  is a positive value that is applied to define the area of zero attraction [4], **sgn** (·) is a component-wise sign function which defined as

$$sgn(x) = \begin{cases} x/|x| & x \neq 0 \\ 0 & x = 0 \end{cases} \dots (9)$$

By using the first order Taylor series of functions, the computational exponential complexity of  $(^{\vee})$  can be reduced as followed [ $^{\xi}$ ],  $1 - \beta |x| |x| \le \frac{1}{\beta}$  $e^{-\beta|x|}\approx$ ...(10) elsewhere) Substituting (9) and (10) into (8), function  $s(\cdot)$ 

can be expressed clearly as s(n) =

$$\begin{cases} -\beta^{2}\boldsymbol{h}_{a}(n) - \beta, & -\frac{1}{\beta} \leq h_{al}(n) < \mathbf{0} \\ -\beta^{2}\boldsymbol{h}_{a}(n) + \beta, & \mathbf{0} \leq h_{al}(n) < \frac{1}{\beta} \\ \mathbf{0}, & elsewhere \end{cases}$$

Fig. 2 describes the characteristic of the function s(x), which has zero-attraction effect.

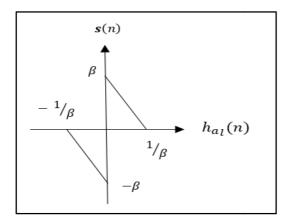


Fig. 2. Function s(n) for zero-attraction effect.

#### 4. (ZA-LMS) and (RZA-LMS) Algorithms

In the zero attractor, a cost function  $\mathbb{C}_{ZA}(n)$  is defined by combining square error and  $l_1$  norm penalty of estimation coefficients vector as a sparsity constraint

$$\mathbb{C}_{ZA}(n) = \frac{1}{2}e(n)^2 + \gamma_{ZA} ||\mathbf{h}_{\mathbf{a}}(n)||_1 \qquad \dots (12)$$
  
The update filter of (ZA-LMS) is determined equally  
 $\mathbf{h}_{\mathbf{a}}(n+1) = \mathbf{h}_{\mathbf{a}}(n) + \mu_{\mathbf{a}}(n)\mathbf{x}(n) = 0$ 

$$\mathbf{\hat{n}}_{a}(n+1) = \mathbf{\hat{n}}_{a}(n) + \mu e(n)\mathbf{x}(n) - \rho_{ZA} sgn(\mathbf{\hat{h}}_{a}(n)) \qquad \dots (13)$$

Where  $\rho_{ZA} = \mu \gamma_{ZA}$  is the factor used to control the force of sparsity penalty.In ZA-LMS all taps are forced to zero uniformly, and its performance will weaken in not sparse systems, then RZA-LMS use individual zero attractors for different filter taps and its cost function is

$$\mathbb{C}_{RZA}(n) = \frac{1}{2}e(n)^{2} + \gamma_{RZA}\sum_{i=1}^{L}\log_{10}(1 + \varepsilon |h_{a_{i}}(n)|) \qquad \dots (14)$$
The update filter of (RZA-LMS) is defined as

The update filter of (RZA-LMS) is defined as

$$\mathbf{h}_{a}(n+1) = \mathbf{h}_{a}(n) + \mu e(n)\mathbf{x}(n) - \\ \rho_{RZA} \frac{sgn(\mathbf{h}_{a}(n))}{1+\varepsilon |\mathbf{h}_{a}(n)|} \qquad \dots (15)$$

Where  $\rho_{RZA} = \mu \gamma_{RZA} \varepsilon$ , where parameter  $\varepsilon$ controls the similarity between (15) and (7).

### 5. p-LMS Algorithm

The cost function of (p-LMS)  $\mathbb{C}_{P}(n)$  is defined by combining square error and  $l_P^P$  norm penalty the coefficient vector as shown as

$$\mathbb{C}_{P}(n) = \frac{1}{2}e(n)^{2} + \gamma_{P} ||\mathbf{h}_{a}(n)||_{p}^{p} \qquad \dots (16)$$
  
The update equation of (P-LMS) as  
$$\mathbf{h}_{a}(n+1) = \mathbf{h}_{a}(n) + \mu e(n) \mathbf{x}(n) -$$

$$\rho_P p \frac{sgn(\mathbf{h}_a(n))}{1 + |\mathbf{h}_a(n)|^{1-p}} \qquad \dots (17)$$

A parameter p has effect on the estimation bias in addition to the strength of sparsity correction. A parameter  $\rho_P = \mu \gamma_P$  is used to stabilize the constraint term and the estimation square error.

## 6. Proposed Algorithms

#### A. $\ell_0$ -ZA-LMS and $\ell_0$ -RZA-LMS Algorithms

The proposed cost functions of  $\ell_0$ -ZA-LMS and  $\ell_0$ -RZA-LMS are designed by merging between  $\ell_0$ -norm with  $\ell_1$ -norm on coefficients of filter constraints and/ or reweighted zero attractor constraints into the cost function of LMS to improve the convergence rate of it. They obviously presentin (18) and (19).

$$\mathbb{C}(n) = \frac{1}{2}e(n)^{2} + \gamma_{ZA} ||\mathbf{h}_{\mathbf{a}}(n)||_{1} + \gamma_{L0} \sum_{i=1}^{L} (1 - e^{-\beta |h_{a_{i}}(n)|}) \qquad \dots (18)$$

$$\mathbb{C}(n) = \frac{1}{2}e(n)^{2} + \gamma_{RZA} \sum_{i=1}^{L} \log_{10}(1 + e^{-\beta |h_{a_{i}}(n)|}) \qquad \dots (19)$$
The update of adaptive filter coefficient
$$\mathbf{h}_{\mathbf{a}}(n+1) = \mathbf{h}_{\mathbf{a}}(n) + \mu e(n) \mathbf{x}(n) - \rho_{ZA} sgn(\mathbf{h}_{\mathbf{a}}(n)) - \rho_{\ell_{0}}\beta sgn(\mathbf{h}_{\mathbf{a}}(n)) e^{-\beta |\mathbf{h}_{\mathbf{a}}(n)|} \qquad \dots (20)$$

$$\mathbf{h}_{\mathbf{a}}(n+1) = \mathbf{h}_{\mathbf{a}}(n) + \mu e(n) \mathbf{x}(n) - \rho_{RZA} \frac{sgn(\mathbf{h}_{\mathbf{a}}(n))}{1+\varepsilon |\mathbf{h}_{\mathbf{a}}(n)|} - \rho_{\ell_{0}}\beta sgn(\mathbf{h}_{\mathbf{a}}(n)) e^{-\beta |\mathbf{h}_{\mathbf{a}}(n)|} \qquad \dots (21)$$

#### **B. p-ZA-LMS and p-RZA-LMS Algorithms**

This proposed algorithms have designed by between p-norm with  $\ell_1$ -norm merging constraints on the coefficients of filter and/or

reweighted zero attractor constraints into the LMS cost function to increase the convergence of LMS for sparse systems. They obviously present in (22) and (23).

$$\mathbb{C}(n) = \frac{1}{2}e(n)^{2} + \gamma_{ZA} ||\mathbf{h}_{\mathbf{a}}(n)||_{1} + \gamma_{P} ||\mathbf{h}_{\mathbf{a}}(n)||_{p}^{p}$$
...(22)

$$\mathbb{C}(n) = \frac{1}{2}e(n)^{2} + \gamma_{RZA}\sum_{i=1}^{L}\log_{10}(1 + \varepsilon|h_{a_{i}}(n)|) + \gamma_{P}||\mathbf{h}_{a}(n)||_{p}^{p} \qquad \dots (23)$$

The update of adaptive filter coefficient

$$\mathbf{h}_{\mathbf{a}}(n+1) = \mathbf{h}_{\mathbf{a}}(n) + \mu e(n)\mathbf{x}(n) - \\ \rho_{ZA}sgn(\mathbf{h}_{\mathbf{a}}(n)) - \rho_{P}p \frac{sgn(\mathbf{h}_{\mathbf{a}}(n))}{1 + |\mathbf{h}_{\mathbf{a}}(n)|^{1-p}} \qquad \dots (24) \\ \mathbf{h}_{\mathbf{a}}(n+1) = \mathbf{h}_{\mathbf{a}}(n) + \mu e(n)\mathbf{x}(n) -$$

$$\rho_{RZA} \frac{sgn(\mathbf{h}_{\mathbf{a}}(\mathbf{n}))}{1+\varepsilon |\mathbf{h}_{\mathbf{a}}(\mathbf{n})|} - \rho_{P} p \frac{sgn(\mathbf{h}_{\mathbf{a}}(n))}{1+|\mathbf{h}_{\mathbf{a}}(n)|^{1-p}} \qquad \dots (25)$$

#### 7. Simulation Results

We illustrated the performance of the proposed algorithms for system identification via a computer simulation. An impulse response of unknown system consists 16 coefficients may be one of three systems, the first impulse response, the value of 5<sup>th</sup> tap equal 1 and the others equal zero is called sparse system, the second impulse response, the values of odd taps equal 1 and the others equal zero is called semi sparse system and the third impulse response, the values of all taps equal 1 is called not sparse system. A white Gaussian noise used as input signal and observed noise with variances 1 and 0.01 individually.

The first experiment is planned to examine the convergence rate performance of sparse system with apply our methods with different value of  $\mu$ . The parameters of algorithms are providing in Tables 1, 2, 3, and 4. The results of algorithms are achieved from independent simulations, as shown in Fig's.3, .4, .5, and .6, these are obvious that the convergence rate of proposed algorithms are more rapidly and produces lower MSD than the LMS are done in a large value of  $\rho$ .

The second experiment is planned to test the performance of the proposed algorithms via various sparsity. The unknown system here is sparse system, then after 1500 iterations are semi sparse system and later, after 3000 iteration be not sparse system. The parameters are set as in table 5.Fig. 7 and Fig. 8 show the average estimate of mean square deviation (MSD). Both the  $\ell_0$ -RZA-LMS and the p-RZA-LMS return better steady-state MSD and faster convergence than other algorithms (before the 1500<sup>th</sup> iteration)when the system is sparse. When the number of non-zero

taps increases to 8, (after the 1500<sup>th</sup> iteration and before the 3000<sup>th</sup> iteration) when the system is semi sparse, the performance of algorithms deteriorate while the  $\ell_0$ -RZA-LMS and p-RZA-LMS maintains the best performance and the MSD of  $\ell_0$ -RZA-LMS algorithm is lower than that of  $\ell_0$ -ZA-LMS algorithm and the MSD of p-RZA-LMS algorithm is lower than that of p-ZA-LMS algorithm is lower than that of p-ZA-LMS algorithm among this filter. When the system is non-sparse (after 3000 iterations), the  $\ell_0$ -ZA-LMS and p-RZA-LMS maintain the best performance with this filter while the others still achieves comparably to the LMS.

The third experiment suggests a system with 128-taps with 8 nonzero coefficients as shown in Fig 9. The iterations of all filters are 5000. table 6 present the parameters of algorithms for this experiment, the average MSD is shown in Fig.10 and Fig.11. For this long sparse system, the convergence rate of all filters is almost the best form that of LMS, but the MSD of  $\ell$ 0-RZA-LMS and p-RZA-LMS are relatively minimum.

#### Table 1,

Parameters of  $\ell_0$ -ZA-LMS Algorithm.

	μ	$\rho_{\ell_0}$	β	$\rho_{ZA}$
LMS	0.025			
$\ell_0$ -ZA-LMS1	0.0156	$1.6 * 10^{-4}$	5	$1.6 * 10^{-5}$
$\ell_0$ -ZA-LMS2	0.025	$2.5 * 10^{-4}$	5	$2.5 * 10^{-5}$
$\ell_0$ -ZA-LMS3	0.0313	$3 * 10^{-4}$	5	$3 * 10^{-5}$

#### Table 2,

Parameters of  $\ell_0$ -RZA-LMS Algorithm.

	• 0			
	μ	$ ho_{\ell_0}$	β	$\rho_{RZA}$
LMS	0.025			
ℓ <sub>0</sub> -RZA- LMS1	0.0156	$8 * 10^{-5}$	5	1.6 * 10 <sup>-4</sup>
ℓ <sub>0</sub> -RZA- LMS2	0.025	1.3 * 10 <sup>-4</sup>	5	2.5 * 10 <sup>-4</sup>
ℓ <sub>0</sub> -RZA- LMS3	0.0313	1.6 * 10 <sup>-4</sup>	5	$3 * 10^{-4}$

#### Table 3,

<b>Parameters of</b>	p-ZA-LMS	Algorithm
----------------------	----------	-----------

	μ	$\rho_p$	p	$\rho_{ZA}$
LMS	0.025			
p-ZA-LMS1	0.0156	$1.6 * 10^{-4}$	0.6	$1.6 * 10^{-5}$
p-ZA-LMS2	0.025	$2.5 * 10^{-4}$	0.6	$2.5 * 10^{-5}$
p-ZA-LMS3	0.0313	$3 * 10^{-4}$	0.6	$3 * 10^{-5}$

#### Table 4,

Parameters of p-RZA-LMS Algorithm.

	μ	$ ho_p$	p	$ ho_{RZA}$
LMS	0.025			
p-RZA-LMS1	0.0156	$2.4 * 10^{-6}$	0.6	$4 * 10^{-4}$
p-RZA-LMS2	0.025	$4 * 10^{-6}$	0.6	$6 * 10^{-4}$
p-RZA-LMS3	0.0313	$5 * 10^{-6}$	0.6	$8 * 10^{-4}$

Table 5,
Parameters of Algorithms for Second Experiment.

1 arameters or		_	0	•			0	
	μ	$ ho_{\ell_0}$	ß	$\rho_{ZA}$	$\rho_{RZA}$	ε	$\rho_p$	р
LMS	0.025							
$\ell_0$ -LMS	0.025	$8 * 10^{-5}$	5					
ZA-LMS	0.025			$1.6 * 10^{-4}$				
RZA-LMS	0.025				$2.5 * 10^{-4}$	10		
p-LMS	0.025						$4 * 10^{-4}$	0.6
$\ell_0$ -ZA-LMS	0.025	$2.5 * 10^{-4}$	5	$2.5 * 10^{-5}$				
$\ell_0$ -RZA-LMS	0.025	$1.3 * 10^{-4}$	5		$2.5 * 10^{-4}$	10		
p-ZA-LMS	0.025			$2.5 * 10^{-5}$			$2.5 * 10^{-4}$	0.6
p-RZA-LMS	0.025				$6.3 * 10^{-4}$	10	$4 * 10^{-6}$	0.6

#### Table 6,

Parameters of Algorithms for Third Experiment.

	μ	$\rho_{\ell_0}$	β	$\rho_{ZA}$	$\rho_{RZA}$	ε	$\rho_p$	Р
LMS	0.0078							
$\ell_0$ -LMS	0.0078	$2.5 * 10^{-6}$	5					
ZA-LMS	0.0078			$6 * 10^{-5}$				
RZA-LMS	0.0078				$2.5 * 10^{-5}$	10		
p-LMS	0.0078						$8 * 10^{-5}$	0.6
$\ell_0$ -ZA-LMS	0.0078	$8 * 10^{-6}$	5	$8 * 10^{-6}$				
$\ell_0$ -RZA-LMS	0.0078	<b>8</b> * 10 <sup>-6</sup>	5		$2 * 10^{-5}$	10		
p-ZA-LMS	0.0078			$8 * 10^{-7}$			$8 * 10^{-5}$	0.6
p-RZA-LMS	0.0078				$6 * 10^{-5}$	10	$2.5 * 10^{-6}$	0.6

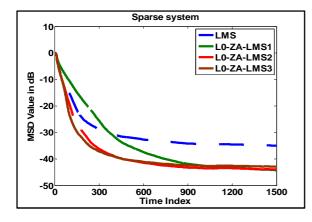


Fig. 3. Learning curves of  $\ell_0$ -ZA-LMS with different  $\rho$ , driven by white signal.

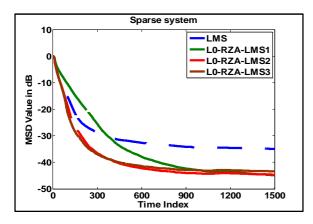


Fig. 4. Learning curves of  $\ell_0$ -RZA-LMS with different $\rho$ , driven by white signal.

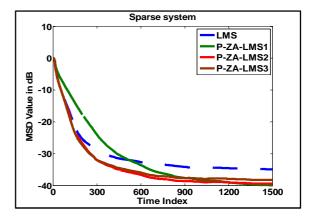


Fig. 5. Learning curves of p-ZA-LMS with different  $\rho$ , driven by white signal.

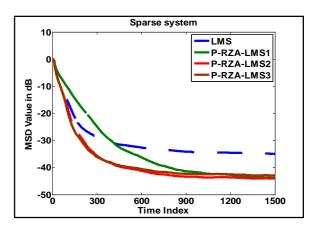
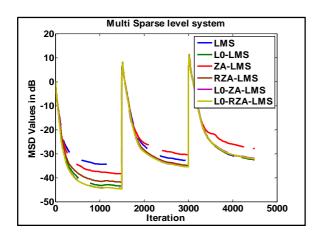
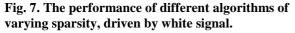


Fig. 6. Learning curves of p-RZA-LMS with different  $\rho$ , driven by white signal.





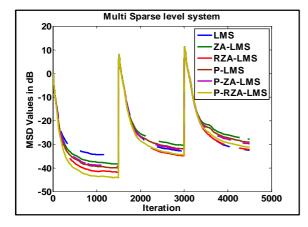


Fig. 8. The performance of different algorithms of varying sparsity, driven by white signal.

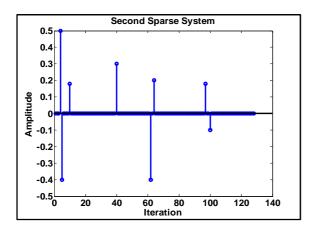


Fig. 9. 128-order adaptive filter.

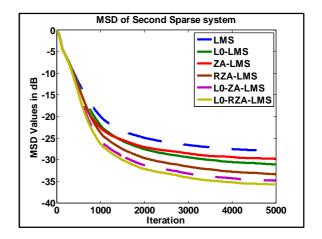


Fig. 10. The performance of 128-order adaptive filters, driven by white input signal.

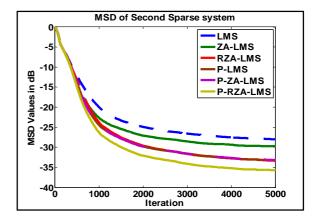


Fig. 11. The performance of 128-order adaptive filters, driven by white input signal.

#### 8. References

- [1]B. Widrow and S. D. Stearns, "Adaptive Signal Processing". Prentice-Hall Signal Processing Series, 1985.
- [2] S. Haykin, "Adaptive Filter Theory". Englewood Cliffs, NJ: Prentice-Hall, 1986.
- [3] A. H. Sayed, "Adaptive Filters". IEEE, a John Willey& Sons, Inc., Publication, New York 2008.
- [4] Y. Gu, J. Jin, and S. Mei, "ℓ<sub>0</sub>- Norm constraint LMS algorithm for sparse system identification," IEEE Signal Process. Lett., vol. 16, no. 9, pp. 774–777, Sep. 2009.
- [5] D. L. Duttweiler, "Proportionate normalized least-mean-squares adaptation in echo cancellers," IEEE Trans. Speech Audio Process., vol. 8, no. 5, pp. 508–518, Sep. 2000.
- [6] H. Deng and R. A. Dyba, "Partial update PNLMS algorithm for network echo cancellation," in Proc. Int. Conf. Acoust.,

Speech, Signal Process. (ICASSP), Taiwan, pp. 1329–1332, Apr. 2009.

- [7] Y. Chen, Y. Gu, and A. O. Hero, "Sparse LMS for system identification," in Proc. Int. Conf. Acoust., Speech, Signal Process. (ICASSP), Taiwan, pp. 3125–3128, Apr. 2009.
- [8] C. Paleologu, J. Benesty, and S. Ciochina, "An improved proportionate NLMS algorithm based on the  $\ell_0$ norm," in Proc. Int. Conf. Acoust., Speech, Signal Process. (ICASSP), Dallas, TX, pp. 309–312, Mar. 2010.
- [9] Y. Kopsinis, K. Slavakis, and S. Theodoridis, "Online sparse system identification and signal reconstruction using projections onto weighted  $\ell_1$  balls," IEEE Trans. Signal Process., vol. 59, no. 3, pp. 905–930, Mar. 2011.
- [10] G. Su, J. Jin, Y. Gu, and J. Wang "Performance Analysis of  $\ell_0$ -Norm Constraint Least Mean Square Algorithm" IEEE Trans. Signal Process., vol. 60, NO. 5, May 2012.
- [11] J. W. Yoo, J. W. Shin, and P. G. Park, Senior Member, IEEE "An Improved NLMS Algorithm in Sparse Systems Against Noisy Input Signals" IEEE Trans. Circuit and system., Vol. 62, no. 3, Mar. 2015.
- [12] B. Widrow and M. E. Hoff, "Adaptive switching circuits," IreWescon Convention Rec., no. 4, pp. 96–104, 1960.
- [13] B. Widrow, J. M. McCool, M. C. Larimore, and C. R. Johnson, "Stationary and nonstationary learning characteristics of the LMS adaptive filter," Proc. IEEE, vol. 64, no. 8, pp. 1151–1162, Aug. 1976.

- [14] L. Horowitz and K. Senne, "Performance advantage of complex LMS for controlling narrow-band adaptive arrays," IEEE Trans. Acoust., Speech, Signal Process., vol. ASSP-29, no. 3, pp. 722–736, Jun. 1981.
- [15] A. Feuer and E. Weinstein, "Convergence analysis of LMS filters withuncorrelated Gaussian data," IEEE Trans. Acoust., Speech, SignalProcess., vol. ASSP-33, no. 1, pp. 222–230, Feb. 1985.
- [16] A. Ahlen, L. Lindbom, and M. Sternad, "Analysis of stability and performance of adaptation algorithms with time-invariant gains," IEEE Trans. Signal Process., vol. 52, no. 1, pp. 103–116, Jan. 2004.
- [17] S. C. Chan and Y. Zhou, "Convergence behavior of NLMS algorithm for Gaussian inputs: Solutions using generalized Abelian integral functions and step size selection," J. Signal Process. Syst., vol. 3, pp. 255–265, 2010.
- [18] D. T. M. Slock, "On the convergence behavior of the LMS and the normalized LMS algorithms," IEEE Trans. Signal Process., vol. 41, no. 9, pp. 2811–2825, Sep. 1993.
- [19] K. Shi and P. Shi, "Convergence analysis of sparse LMS algorithms with 11-norm penalty," Signal Process., vol. 90, no. 12, pp. 3289–3293, Dec. 2010.
- [20] F. Y. Wu, Student Member, IEEE, and F. Tong, Member, IEEE "Non-Uniform Norm Constraint LMS Algorithm for Sparse System Identification" IEEE communication letter, vol. 17, no. 2, Feb. 2013.

## الخوار زميات التكيفية الهجينة المقترحة لتحديد هوية الأنظمة التكيفية المتناثرة

محمود عبد القادر عبد الستار \* سامر حسين على \*\*

قسم الهندسة الكهربائية/ كلية الهندسة/ جامعة بغداد \*البريد الالكتروني: <u>mahmood.abdulsattar@googlemail.com</u> \*\*البريد الالكتروني: <u>msc eng samerhussein@yahoo.com</u>

الخلاصة

لتحديد النظام التكيفي المتناثر اقترحت سابقا خوارزميات وهي

 $\ell_0$ -norm Least Mean Square ( $\ell_0$ -LMS), Zero-Attracting LMS (ZA-LMS), Reweighted Zero-Attracting LMS (RZA-LMS), and p-norm LMS (p-LMS).

عن طريق تعديل دالة الكلفة للـ LMS وذلك بإضافة تقيد مناسب لدالة كلفة LMS. وأسماء الخوار زميات المقترحة حاليا هي ك<sub>0</sub>-ZA-LMS, *t*<sub>0</sub>-RZA-LMS, p-ZA-LMS and p-RZA-LMS

وصممت بإضافة تقييدين لدالة كلفة LMS لحسين MSD ومعدل التقارب للنظام المتفرق. وفّي هذا البحث يوجد تحليل رياضي متكامل للخوارزميات المقترحة عن طريق استعمال WGN تمثل الإشارة الداخلة للنظام، ومناقشة نتائج MSD فيما يتعلق بالمعلومات الخاصة لكل خوارزمية ونسبة التناثر المبينة. فضلا عن العلاقة بين الخوارزميات المقترحة حاليا والخوارزميات المقترحة سابقا والشروط الضرورية للخوارزميات تحسين معدل التقارب للخوارزميات المقترحة. وأخيرا، هناك مقارنة بين نتائج أنظمة المحاكات والنتائج المعلومات الخاصة لكل خوارزمية ونسبة التناثر