

Al-Khwarizmi Engineering Journal, Vol. 19, No. 1, March, (2023) P. P. 70- 80

# Succinic acid Production Strategy: Raw material, Organisms and Recent Applications in pharmaceutical and Food: Critical Review

Ramzi A. Abd Alsaheb\* Jaafar Kamil Abdullah\*\*\*

Mohammed A. Atyia\*\* Azza Hashim Abbas\*\*\*\*

\*,\*\*Department of Biochemical Engineering/ Al-khwarizmi College of Engineering/ University of Baghdad/ Baghdad/ Iraq

\*\*\*\*School of Mining and Geosciences/Nazarbayev University/Kazakhstan
\*Email: ramzi.a@kecbu.uobaghdad.edu.iq
\*\*Email: atiya@kecbu.uobaghdad.edu.iq
\*\*\*Email: drjafar2@basrah-college.edu.iq
\*\*\*\*Email: azza.hashim@nu.edu.kz

(Received 28 September 2022; accepted 24 January 2023) https://doi.org/10.22153/kej.2023. 01.002

#### Abstract

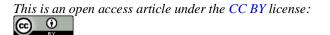
Succinic acid is an essential base ingredient for manufacturing various industrial chemicals. Succinic acid has been acknowledged as one of the most significant bio based building block chemicals. Rapid demand for succinic acid has been noticed in the last 10 years. The production methods and mechanisms developed. Hence, these techniques and operations need to be revised. Recently, an omnibus rule for developing succinic acid is to find renewable carbohydrate Feedstocks. The sustainability of the resource is crucial to disintegrate the massive use of petroleum based-production. Accordingly, systematically reviewing the latest findings of bacterial production and related fermentation methods is critical. Therefore, this paper aims to study the latest research and assess the findings statistically comprehensively. The current review attempt is a step toward comprehending all the conditions surrounding succinic acid production from raw materials, microorganisms, and fermentation methods.

Keywords: Succinic acid, Food applications, pharmaceutical applications, fermentation process.

#### 1. Introduction

The dicarboxylic acid succinic acid  $(C_4H_6O_4)$  was initially isolated through microbial fermentation in 19th century [1]. Amber acid is the most common name for it, however it is also referred to as butanedioic acid. It is created by microbes, animals, and plants [2], although anaerobic fermentation by microbes produces the most of it. Succinic acid comes from the

fermentation of carbohydrates and is widely employed in chemical markets and companies that produce food [3], biodegradable polymers [4], solvents [5], and pharmaceuticals [6]. Additionally, Succinic acid is employed as a raw material in the production of numerous industrial products, such as adipic acid [7], aliphatic esters [8], and 1,4-butanediol [9]. Table 1 lists the succinic acid's chemical and physical properties.



Al-Khwarizmi Engineering Journal

Table 1,		
Succinic acid	properties	[10].

(SA) names	Amber acid, Asuccin, Bernsteinsaure; Kyselina Jantarova, Dihydrofumaric Acid, Butanedioic acid
IUPAC name	Butanedioic Acid
Formula	$C_4H_6O_4(HOOCCH_2CH_2COOH)$
Physical state	Colorless, odorless white crystals
Melting point	185-187°C
Boiling point	235 °C
Solubility in (solvents)	Not dissolved in benzene, carbon tetrachloride, carbon sulfide or oil ether; somewhat dissolved in ethanol, acetone and glycerin
Solubility in (water)	Soluble
Molar mass	118.09
Specific gravity	1.552
Flash point	206 °C
Density	1.56 g/cm <sup>3</sup>
Vapor density	3.04
Acidity (pKa)	pKa1 = 4.2 pKa2 = 5.6
Stability	Stable in the ideal conditions
Occurrence	Occurs naturally in animal and plant tissues
Applications	Pharmaceuticals, Agriculture, Food and other many industrials

Succinic acid, an important organic acid found in humans [11], plants [12], and animals [13], plays a vital function in the biological metabolism. Four existing markets exist for succinic acid. The greatest of these sectors is the food business, where succinic acid is primarily employed as a flavoring agent [14] and an antimicrobial [15]. The second market is the pharmaceutical industry, where it is a production additive for antibiotics [16], amino acids [17], and vitamins [18]. Succinic acid, the third compound, is mostly utilized as a detergent [19], polymer additive [20], surfactant [21], and foaming agent [22]. Finally SA use in the paint industry as an ion chelator to prevent corrosion and [23]. (SA) is produced chemically from substrates derived from petroleum, such as butane or benzene, in the consolidated process. However, this approach has disadvantages for the environment and high raw material costs. Due to the prospect of employing affordable renewable resources as feedstocks and suggesting sustainable production methods. interest in the fermentative manufacture of (SA) has grown over the past ten years. Several bacteria, including Actinobacillus succinogenes [25], Basfia succiniciproducens [26], Mannheimia succiniciproducens [27]. and numerous

recombinant strains of Escherichia coli [28], are capable of producing succinic acid by microbial fermentations. For the industrial use, Actinobacillus succinogenes has proven to be a very promising biocatalyst. A. succinogenes' main benefits for producing succinic acid include its capacity to metabolize a wide range of carbon sources. including several monoand disaccharides [29], adequate tolerance to inhibitors [30], pentose sugars, and hexose [31], and sufficient fermentation efficiency even when using renewable feedstock [32]. The primary fermentation byproduct produced by Α. succinogenes is succinic acid, with acetic acid, formic acid, pyruvic acid, and ethanol serving as minor byproducts [33]. Several studies have concentrated on strain selection, fermentation medium optimization, and feeding management to increase (SA) production [34-36]. In fact, the inhibitory effect of the generated acid on cell development is what is most pressing the production of organic acids via fermentation at an industrial scale, including citric [37], lactic [38], glutamic [39], and gluconic acid [40]. As a result, designing and optimizing the fermenter to produce SA requires a detailed grasp of growth dynamics.

### 2. Raw Materials for Succinic Acid Production

Lignocellulosic biomass is pretreated to yield fermentable sugars, which are then converted into industrially significant chemicals [41]. Various bacteria and fungi are utilized to break down lignocellulosic biomass into glucose monomers. About 250 million tons of lignocellulosic Feedstocks are produced annually and come from industrial, agricultural, and forest sources. Wastes made of lignocellulosic materials are fairly common and come from both industrial and agricultural sources. Lignocellulosic biomass contains a high concentration of cellulose components, including oil palm [42], rice husk [43], wheat straw [44], cassava starch [45], and corn [46]. The following qualities of the raw material must exist for it to be deemed a good substrate for the manufacture of organic acids: ample availability throughout the year, renewable, affordable, high production rate, absence of competing food value, and low level of pollutants.

# **3. Succinic Acid Applications**

One of the most well-known coformers is succinic acid, which crystallizes with a number of drugs but is best known for its connection to oxicams [47, 48, 49, 50, 51]. Figure 1 presents examples of succinic acid's potential uses. It was succinic acknowledged that acid is а pharmaceutically useful component. (SA) is an endogenous metabolite that is used in a variety of medicinal procedures. When it was revealed that (SA) could be utilized as an intermediary in the synthesis of various compounds with industrial applications because of its linear saturated structure, the succinic acid industry's potential was understood. Because it may be used to create a wide range of derivatives that have uses in numerous fields and are beneficial to all forms of life, (SA) is an interesting building block for the business. (SA) has a long history of use as a chemical intermediary in lacquer production, perfume ester production, and medicine. It has also frequently been employed in the food sector as a sequestrant, buffer, and neutralizing agent [52], as well as a known regulator of plant development [53]. After protracted illnesses and injuries, succinates-most frequently potassium succinate and calcium succinate are thought to be beneficial. These are typically used as, antispasmodics, sedatives. antirheoters and

contraceptives in medicine. (SA) can also be employed as an antioxidant and a potassium ion inhibitor. (SA) is also a valuable substance for athletes, and as a result, it has the moniker "elixir of youth" [54].

The first and most harmful metabolite of alcohol is acetaldehyde, and these salts have a significant impact on the body's normal capacity to metabolize it [55]. As a result, the patient's resistance to disease, as well as their mental health and ability to concentrate, can be rebuilt. Also, Esterification is another method for producing a solvent called dimethyl succinate (SA).Using constant surface area tablets and powder, many researchers investigated the properties of how the griseofulvin-succinic acid eutectic mixture dissolved [56],[57]. The fusion technique was used to create the solid dispersions, which contained 2.5, 5, 10, 25, and 50% (eutectic composition) of the griseofulvin-(SA) mixture. Based on the results, it is hypothesized that the existence of extremely fine griseofulvin crystals is the main cause of the 10% griseofulvin dispersion's rising dissolving rate. A reversed phase ion-suppression high performance liquid chromatography was used in several studies in 1999 to develop an accurate approach for the simultaneous measurement of fumaric, oxalic, and (SA) in tartaric and malic acids for medicinal use High Performance Liquid Chromatography (HPLC)[58]. The use of extremely diluted per chloric acid in water as the mobile phase reduces the overall time for analysis and lengthens the life of the column, according to the authors. The second feature was good separation of the trace and major constituents in real samples, which makes it easier to determine all the acids of interest simultaneously.

In 2016 Perform a qualitative analysis of the addition of succinic acid to the various medications to ascertain their pharmacological effects. The development of new medications based on succinic acid; ascorbic acid was researched by the authors [59]. They emphasize the anti-inflammatory, hepato-protective and renal protective effects. While in 2018 Ogienko and his group investigated the possibility of using freezedrying to produce medicinal co-crystals when the solubility of the different components vary greatly. In a model system, meloxicam and (SA), Co-crystals could form from both pure crystalline phase and solid dispersion with a polymeric carrier [60]. The researchers show that the rate of meloxicam release from its fine solid dispersion in polyethylenglycol co-crystal with succinic acid obtained by freeze-drying was significantly higher than the rates of dissolution of I pure meloxicam co-crystals with succinic acid obtained by different variants of freeze-drying (thin film freezing, TFF, and spray freeze-drying, SFD), (ii) the powder of meloxicam. Figure :1 describe the most potential applications for succinic acid.

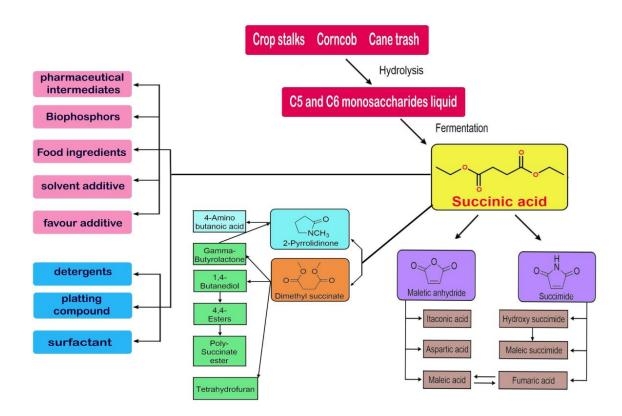


Fig. 1. Succinic acid applications [61].

#### 4. Global Marketing of Succinic Acid

According to the succinic acid market annually survey [62], the succinic acid market is anticipated to grow from USD 131.7 million in 2018 to USD 182.8 million by 2023, at a predicted CAGR of 6.8%. Growing demand from the manufacturing, personal care, and food and beverage industries is driving the global market for succinic acid. Expanding APAC demand and rising use of succinic acid as an alternative to adipic acid in the manufacturing of polyurethane are two factors driving the global market for succinic acid. (SA) is a platform chemical used in the manufacture of several specialty chemicals and is a common chemical intermediate [63]. By 2025, it is expected that the succinic acid market would have grown by 30% annually. This is a result of both its expanding applications and the chemical industry's shift to environmentally friendly products sought through biological pathways. But the two biggest obstacles are the cost of processing and strong market competition [64]. Food, cosmetics, lubricants & solvents,

medicines, are the key industries that use biobased (SA) as opposed to petroleum-based (SA). Applications for plasticizers, polyester polyols, 1,4-butanediol, polybutyrate succinate, Due to the dire scenario surrounding the availability of fossil fuels, the risks related with the depletion of petroleum resources, and strict environmental regulations, investments in green chemicals are growing in popularity. These factors will surely hasten the growth of the future market [65]. However, the price of bio-succinic acid and the time-consuming and burdensome downstream processes are the key barriers to market growth. Studies show that the newest markets for pigments, resins, and coatings brought in the greatest money in 2013. The greatest application area for 1,4-butanediol, however, is predicted to surpass all others in ten years. This is primarily due to the increased use of bio-succinic acid in the manufacture of 1,4-butanediol [66], a maleic anhydride replacement. Instead of using 1 meter per ton of maleic anhydride, it is recommended to utilize 1.0 1.2 meters of bio succinic acid. In electroplating, SA is also employed as an ion Table 2,

chelator [67]. Succinic acid is typically employed as a flavoring ingredient in the food sector [68]. In several branches of the pharmaceutical sector, it is important as well [69].

Market size and market share for (SA) applications [70].			
(SA) Applications	Market size (1000 MT)	Market Share (%)	
BDO <sup>1</sup>	316	52.7	
PBS, PBST <sup>2</sup>	82	13.7	
Polyester polyols	51	8.5	
Plasticizer	37	6.2	
Food	26	4.3	
Pharmaceutical	21	3.5	
Alkyd resins	21	3.5	
Resins, coatings	12	2	
Cosmetics	12	2	
Solvents and lubricants	6	1	
De-icer solution	3	0.5	
Others	13	2.2	

Additionally, succinic acid's use in industrial applications fuels consumer demand for the substance. Because PBS/PBST are biodegradable and non-toxic, resistance to heat and more easily processed than other biopolymers, succinic acid is use in them for food packaging [71]. Increased disposable income, altering consumer preferences, rising plastics consumption, and expanding packaging sectors are the main factors driving the market for (SA) [72]. These factors have increased demand for non-toxic, biodegradable Polyethylene Terephthalate (PET) bottles, blood containers, disposable syringes, food containers, and other consumer goods in India, China, Japan, and Germany, which has fueled the (SA) market's expansion in the Polybutylene succinate/poly (butylenes succinate-co-terephthalate) segment. Finally, According to the growing demand for succinic acid in all areas of the industry, the demand is expected to reach \$200 billion globally.

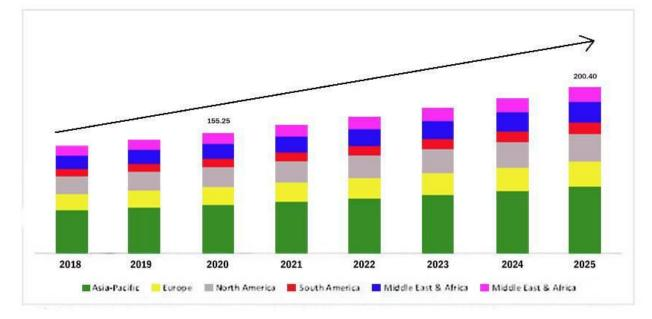


Fig. 2. Market for succinic acid anticipated to reach \$200 billion globally.

# 5. Conclusion

This review paper reviewed 72 papers of succinic acid production. The paper thoroughly

reviewed numerous substrates, raw materials for succinic acid synthesis. The review indicated 90% of the raw material were successful in a global production of 16,000–30,000 tons. This indicate the economic large-scale deployment of succinic acid is attainable. The optimization of production strategy is proved valid by modifying factors as fermentation process, operating conditions, types of raw material and technique of purification. The optimization contributes to the quality and cost reduction. Furthermore, it is necessary to promote more raw material and applied research for succinic acid production.

# 6. References

- R. Rafieenia, "Metabolic capabilities of Actinobacillus succinogenes for succinic acid production," Brazilian Journal of Chemical Engineering, vol. 31, no. 4, pp. 859–865, Dec. 2014, doi: 10.1590/0104-6632.20140314s00002997.
- [2] "Bio-Electrocatalytic Conversion of Food Waste to Ethylene via Succinic Acid as the Central Intermediate", doi: 10.1021/acscatal.2c02689.s002.
- [3] D. N. Putri, M. Sahlan, L. Montastruc, M. Meyer, S. Negny, and H. Hermansyah, "Progress of fermentation methods for bio-succinic acid production using agro-industrial waste by Actinobacillus succinogenes," Energy Reports, vol. 6, pp. 234–239, Feb. 2020, doi: 10.1016/j.egyr.2019.08.050.
- [4] J. Lu et al., "Recent progress on biosuccinic acid production from lignocellulosic biomass," World Journal of Microbiology and Biotechnology, vol. 37, no. 1, Jan. 2021, doi: 10.1007/s11274-020-02979-z.
- [5] N. Anuar, S. N. Yusop, and K. J. Roberts, "Crystallisation of organic materials from the solution phase: a molecular, synthonic and crystallographic perspective," Crystallography Reviews, vol. 28, no. 2–3, pp. 97–215, Jul. 2022, doi: 10.1080/0889311x.2022.2123916.
- [6] P.-L. Lam et al., "Development of hydrocortisone succinic acid/and 5fluorouracil/chitosan microcapsules for drug deliveries," oral and topical Bioorganic & amp; Medicinal Chemistry Letters, vol. 22, no. 9, pp. 3213-3218, May 2012. doi: 10.1016/j.bmcl.2012.03.031.

- "Bio-[7] V. Siracusa and I. Blanco, Polyethylene (Bio-PE), Bio-Polypropylene (Bio-PP) Bioand Poly(ethylene terephthalate) (Bio-PET): Recent Developments in **Bio-Based** Polymers Analogous to Petroleum-Derived Ones Packaging for and Engineering Applications," Polymers, vol. 12, no. 8, p. 1641, Jul. 2020, doi: 10.3390/polym12081641.
- [8] E. Altuntepe, A. Reinhardt, J. Brinkmann, T. Briesemann, G. Sadowski, and C. Held, "Phase Behavior of Binary Mixtures Containing Succinic Acid or Its Esters," Journal of Chemical & amp; Engineering Data, vol. 62, no. 7, pp. 1983–1993, Jun. 2017, doi: 10.1021/acs.jced.7b00005.
- [9] D. K. Song and Y. K. Sung, "Synthesis and characterization of biodegradable poly(1,4-butanediol succinate)," Journal of Applied Polymer Science, vol. 56, no. 11, pp. 1381–1395, Jun. 1995, doi: 10.1002/app.1995.070561102.
- [10] R. K. Saxena, S. Saran, J. Isar, and R. Kaushik, "Production and Applications of Succinic Acid," Current Developments in Biotechnology and Bioengineering, pp. 601–630, 2017, doi: 10.1016/b978-0-444-63662-1.00027-0.
- [11] I. Goldberg, J. S. Rokem, and O. Pines, "Organic acids: old metabolites, new themes," Journal of Chemical Technology & amp; Biotechnology, vol. 81, no. 10, pp. 1601–1611, 2006, doi: 10.1002/jctb.1590.
- [12] S. Jampatesh, A. Sawisit, N. Wong, S. S. Jantama, and K. Jantama, "Evaluation of inhibitory effect and feasible utilization of dilute acid-pretreated rice straws on succinate production by metabolically engineered Escherichia coli AS1600a," Bioresource Technology, vol. 273, pp. 93–102, Feb. 2019, doi: 10.1016/j.biortech.2018.11.002.
- [13] N. Xiao et al., "Ginsenoside Rg5 attenuates hepatic glucagon response via suppression of succinate-associated HIF-1α induction in HFD-fed mice," Diabetologia, vol. 60, no. 6, pp. 1084-

1093, Mar. 2017, doi: 10.1007/s00125-017-4238-y.

- [14] C. M. Pichler et al., "Bio-Electrocatalytic Conversion of Food Waste to Ethylene via Succinic Acid as the Central Intermediate," ACS Catalysis, vol. 12, no. 21, pp. 13360–13371, Oct. 2022, doi: 10.1021/acscatal.2c02689.
- [15] A. Purohit and A. Mohan, "Antimicrobial effects of pyruvic and succinic acids on Salmonella survival in ground chicken," LWT, vol. 116, p. 108596, Dec. 2019, doi: 10.1016/j.lwt.2019.108596.
- [16] A. Kuenz, L. Hoffmann, K. Goy, S. Bromann, and U. Prüße, "High-Level Production of Succinic Acid from Crude Glycerol by a Wild Type Organism," Catalysts, vol. 10, no. 5, p. 470, Apr. 2020, doi: 10.3390/catal10050470.
- [17] S. L. Miller, "The mechanism of synthesis of amino acids by electric discharges," Biochimica et Biophysica Acta, vol. 23, pp. 480–489, Jan. 1957, doi: 10.1016/0006-3002(57)90366-9.
- C. Webb. Rigaki, C. [18]A. and Theodoropoulos, "Double substrate limitation model for the bio-based of succinic production acid from glycerol," Biochemical Engineering Journal, vol. 153, p. 107391, Jan. 2020, doi: 10.1016/j.bej.2019.107391.
- [19] P. López-Porfiri, P. Gorgojo, and M. González-Miquel, "Solubility study and thermodynamic modelling of succinic acid and fumaric acid in bio-based solvents," Journal of Molecular Liquids, vol. 369, p. 120836, Jan. 2023, doi: 10.1016/j.molliq.2022.120836.
- [20] A. R. Klapwijk, E. Simone, Z. K. Nagy, and C. C. Wilson, "Tuning Crystal Morphology of Succinic Acid Using a Polymer Additive," Crystal Growth & amp; Design, vol. 16, no. 8, pp. 4349– 4359, Jul. 2016, doi: 10.1021/acs.cgd.6b00465.
- [21] U. G. Hong, H. W. Park, J. Lee, S. Hwang, and I. K. Song, "Hydrogenation of succinic acid to γ-butyrolactone (GBL) over ruthenium catalyst supported on surfactant-templated mesoporous carbon," Journal of Industrial and

Engineering Chemistry, vol. 18, no. 1, pp. 462–468, Jan. 2012, doi: 10.1016/j.jiec.2011.11.054.

[22] N. Sarwar, U. Bin Humayoun, A. Nawaz, and D. H. Yoon, "Development of sustainable, cost effective foam finishing approach for cellulosic textile employing succinic acid/xylitol crosslinking system," Sustainable Materials and Technologies, vol. 30, p. e00350, Dec. 2021, doi:

10.1016/j.susmat.2021.e00350.

- [23] M. A. Amin, S. S. Abd El-Rehim, E. E. F. El-Sherbini, and R. S. Bayoumi, "The inhibition of low carbon steel corrosion in hydrochloric acid solutions by succinic acid," Electrochimica Acta, vol. 52, no. 11, pp. 3588–3600, Mar. 2007, doi: 10.1016/j.electacta.2006.10.019.
- [24] V. Narisetty et al., "Technological advancements in valorization of second generation (2G) feedstocks for bio-based succinic acid production," Bioresource Technology, vol. 360, p. 127513, Sep. 2022, doi: 10.1016/i biortech.2022.127513

10.1016/j.biortech.2022.127513.

- [25] Q. Yang et al., "Comprehensive investigation of succinic acid production by Actinobacillus succinogenes: a promising native succinic acid producer," Biofuels, Bioproducts and Biorefining, vol. 14, no. 5, pp. 950–964, Nov. 2019, doi: 10.1002/bbb.2058.
- [26] E. Stylianou, C. Pateraki, D. Ladakis, A. Vlysidis, and A. Koutinas, "Optimization of fermentation medium for succinic acid production using Basfia succiniciproducens," Environmental Technology & amp; Innovation, vol. 24, p. 101914, Nov. 2021, doi: 10.1016/j.eti.2021.101914.
- [27] J. Lee, "Optimization and Scale-Up of Succinic Acid Production by Mannheimia succiniciproducens LPK7," Microbiology Journal of and Biotechnology, vol. 19, no. 2, pp. 167-171. Feb. 2009. doi: 10.4014/jmb.0807.447.
- [28] M. Xiao et al., "A novel point mutation in RpoB improves osmotolerance and succinic acid production in Escherichia

coli," BMC Biotechnology, vol. 17, no. 1, Feb. 2017, doi: 10.1186/s12896-017-0337-6.

- [29] S. Saravanamurugan and A. Riisager, "Solid acid catalysed formation of ethyl levulinate and ethyl glucopyranoside from mono- and disaccharides," Catalysis Communications, vol. 17, pp. 71–75, Jan. 2012, doi: 10.1016/j.catcom.2011.10.001.
- [30] M. Ferone, F. Raganati, G. Olivieri, P. Salatino, Marzocchella, and A. "Continuous Succinic Acid Fermentation Actinobacillus Succinogenes: bv Assessment of Growth and Succinic Acid Production Kinetics," Applied Biochemistry and Biotechnology, vol. 187, no. 3, pp. 782-799, Aug. 2018, doi: 10.1007/s12010-018-2846-8.
- [31] C. Xu et al., "Co-fermentation of succinic acid and ethanol from sugarcane bagasse based on full hexose and pentose utilization and carbon dioxide reduction," Bioresource Technology, vol. 339, p. 125578, Nov. 2021, doi: 10.1016/j.biortech.2021.125578.
- [32] A. Mazière, P. Prinsen, A. García, R. Luque, and C. Len, "A review of progress in (bio)catalytic routes from/to renewable succinic acid," Biofuels, Bioproducts and Biorefining, vol. 11, no. 5, pp. 908–931, Jun. 2017, doi: 10.1002/bbb.1785.
- [33] S. K. C. Lin, C. Du, A. Koutinas, R. Wang, and C. Webb, "Substrate and product inhibition kinetics in succinic acid production by Actinobacillus succinogenes," Biochemical Engineering Journal, vol. 41, no. 2, pp. 128–135, Sep. 2008, doi: 10.1016/j.bej.2008.03.013.
- [34] W. Dessie et al., "Opportunities, challenges, and future perspectives of succinic acid production by Actinobacillus succinogenes," Applied Microbiology and Biotechnology, vol. 102, no. 23, pp. 9893–9910, Sep. 2018, doi: 10.1007/s00253-018-9379-5.
- [35] M. Ferone, F. Raganati, G. Olivieri, P. Salatino, and A. Marzocchella, "Continuous Succinic Acid Fermentation by Actinobacillus Succinogenes: Assessment of Growth and Succinic Acid

Production Kinetics," Applied Biochemistry and Biotechnology, vol. 187, no. 3, pp. 782–799, Aug. 2018, doi: 10.1007/s12010-018-2846-8.

- [36] Z. Dai et al., "Bio-based succinic acid: an overview of strain development, substrate utilization, and downstream purification," Biofuels, Bioproducts and Biorefining, vol. 14, no. 5, pp. 965–985, Nov. 2019, doi: 10.1002/bbb.2063.
- [37] R. Ciriminna, F. Meneguzzo, R. Delisi, and M. Pagliaro, "Citric acid: emerging applications of key biotechnology industrial product," Chemistry Central Journal, vol. 11, no. 1, Mar. 2017, doi: 10.1186/s13065-017-0251-y.
- [38] R. A. Alsaheb et al., Aladdin, A., Othman, N. Z., Abd Malek, R., Leng, O. M., Aziz, R., & El Enshasy, H. A. (2015). Lactic acid applications in pharmaceutical and cosmeceutical industries. Journal of Chemical and Pharmaceutical Research, 7(10), 729-735.
- [39] R. A. Alsaheb et al., "Bioprocess and medium optimization for glutamic acid production using submerged fermentation in shake flask and bioreactor. INTERNATIONAL JOURNAL OF SCIENTIFIC & TECHNOLOGY RESEARCH, 9(3),6787-6791
- [40] R. A. Alsaheb et al ., "SYSTEMATIC COMPARISON OF GLUCONIC ACID PRODUCED **OPTIMIZATION** BY **ASPERGILLUS USING** RAW **BIORESOURCES CULTIVATION** MEDIUM" of Engineering Journal Science and Technology, 17(1), 0673-0688.
- [41] S. Behera, R. Arora, N. Nandhagopal, and S. Kumar, "Importance of chemical pretreatment for bioconversion of lignocellulosic biomass," Renewable and Sustainable Energy Reviews, vol. 36, pp. 91–106, Aug. 2014, doi: 10.1016/j.rser.2014.04.047.
- [42] A. A. Indera Luthfi, J. Md. Jahim, S. Harun, J. P. Tan, and A. W. Mohammad, "Biorefinery approach towards greener succinic acid production from oil palm frond bagasse," Process Biochemistry,

vol. 51, no. 10, pp. 1527–1537, Oct. 2016, doi: 10.1016/j.procbio.2016.08.011.

- [43] D. B. Bevilaqua, S. Montipó, G. B. Pedroso, and A. F. Martins, "Sustainable succinic acid production from rice husks," Sustainable Chemistry and Pharmacy, vol. 1, pp. 9–13, Jun. 2015, doi: 10.1016/j.scp.2015.09.001.
- [44]Q. Li, J. A. Siles, and I. P. Thompson, "Succinic acid production from orange wheat straw peel and by batch fermentations of Fibrobacter succinogenes S85." Applied Microbiology and Biotechnology, vol. 88, no. 3, pp. 671-678, Jul. 2010, doi: 10.1007/s00253-010-2726-9.
- [45] Abd Alsaheb, R. A., Elsayed, E. A., Abd Malek, R., Musa, N. F., & El-Enshasy, H. A. Production D-Lactic Acid from Cassava Starch by Lactobacillus Delbruekii In The Semi Industrial Scale 16-L Bioreactor.
- [46] K. Chen, M. Jiang, P. Wei, J. Yao, and H. Wu, "Succinic Acid Production from Acid Hydrolysate of Corn Fiber by Actinobacillus succinogenes," Applied Biochemistry and Biotechnology, vol. 160, no. 2, pp. 477–485, Oct. 2008, doi: 10.1007/s12010-008-8367-0.
- [47] S. L. Childs et al., "Screening strategies based on solubility and solution composition generate pharmaceutically acceptable cocrystals of carbamazepine," CrystEngComm, vol. 10, no. 7, p. 856, 2008, doi: 10.1039/b715396a.
- [48] S. A. Myz et al., "Synthesis of co-crystals of meloxicam with carboxylic acids by grinding," Mendeleev Communications, vol. 19, no. 5, pp. 272–274, Sep. 2009, doi: 10.1016/j.mencom.2009.09.014.
- [49]K. Fucke, S. A. Myz, T. P. Shakhtshneider, E. V. Boldyreva, and U. "How good are J. Griesser. the crystallisation methods for co-crystals? A comparative study of piroxicam," New Journal of Chemistry, vol. 36, no. 10, p. 1969, 2012, doi: 10.1039/c2nj40093f.
- [50] A. G. Ogienko et al., "Cryosynthesis of Co-Crystals of Poorly Water-Soluble Pharmaceutical Compounds and Their

Solid Dispersions with Polymers. The 'Meloxicam–Succinic Acid' System as a Case Study," Crystal Growth & Case Study," Crystal Growth & Case Study, Cry

[51]G. Bolla, B. Sarma, and A. K. Nangia, "Crystal engineering and pharmaceutical crystallization," Hot Topics in Crystal Engineering, pp. 157–229, 2021, doi: 10.1016/b978-0-12-818192-8.00004-4.

- [52] R. K. Saxena, S. Saran, J. Isar, and R. Kaushik, "Production and Applications of Succinic Acid," Current Developments in Biotechnology and Bioengineering, pp. 601–630, 2017, doi: 10.1016/b978-0-444-63662-1.00027-0.
- [53] R. E. Byers, F. H. Emerson, and H. C. Dostal, "The Effect of Succinic Acid-2,2-Dimethylhydrazide (SADH) and Other Growth Regulating Chemicals on Peach Fruit Maturation1," Journal of the American Society for Horticultural Science, vol. 97, no. 3, pp. 420–423, May 1972, doi: 10.21273/jashs.97.3.420.
- [54] F. S. L. G. Delos Reyes et al., "The Search for the Elixir of Life: On the Therapeutic Potential of Alkaline Reduced Water in Metabolic Syndromes," Processes, vol. 9, no. 11, p. 1876, Oct. 2021, doi: 10.3390/pr9111876.
- [55] E. Madrigal-Santillán, "Review of natural products with hepatoprotective effects," World Journal of Gastroenterology, vol. 20, no. 40, p. 14787, 2014, doi: 10.3748/wjg.v20.i40.14787.
- [56]W. L. Chiou and S. Niazi, "Pharmaceutical Applications of Solid Systems: Dissolution Dispersion of Griseofulvin–Succinic Acid Eutectic Mixture," Journal of Pharmaceutical Sciences, vol. 65, no. 8, pp. 1212-1214, Aug. 1976, doi: 10.1002/jps.2600650820.
- [57] M. A. Hassan and E. A. Aboutabl, "Griseofulvin," Analytical Profiles of Drug Substances, pp. 583–600, 1981, doi: 10.1016/s0099-5428(08)60154-9.
- [58] H. Z. Lian, L. Mao, X. L. Ye, and J. Miao, "Simultaneous determination of oxalic, fumaric, maleic and succinic acids

in tartaric and malic acids for pharmaceutical use by ion-suppression reversed-phase high performance liquid chromatography," Journal of Pharmaceutical and Biomedical Analysis, vol. 19, no. 3–4, pp. 621–625, Mar. 1999, doi: 10.1016/s0731-7085(98)00101-0.

- [59] Mariya Leleka, Olha Zalis'ka, and Galyna Kozyr, "Screening Research of Pharmaceutical Compositions Based on Succinic Acid, Ascorbic Acid and Rutin," Journal of Pharmacy and Pharmacology, vol. 4, no. 9, Sep. 2016, doi: 10.17265/2328-2150/2016.09.003.
- [60] A. G. Ogienko et al., "Cryosynthesis of Co-Crystals of Poorly Water-Soluble Pharmaceutical Compounds and Their Solid Dispersions with Polymers. The 'Meloxicam–Succinic Acid' System as a Case Study," Crystal Growth & amp; Design, vol. 18, no. 12, pp. 7401–7409, Nov. 2018, doi: 10.1021/acs.cgd.8b01070.
- [61] R. K. Saxena, S. Saran, J. Isar, and R. Kaushik, "Production and Applications of Succinic Acid," Current Developments in Biotechnology and Bioengineering, pp. 601–630, 2017, doi: 10.1016/b978-0-444-63662-1.00027-0.
- [62] https://www.marketsandmarkets.com/Ma rketReports/succinic-acid
- [63] S. Gadkari, D. Kumar, Z. Qin, C. S. Ki Lin, and V. Kumar, "Life cycle analysis of fermentative production of succinic acid from bread waste," Waste Management, vol. 126, pp. 861–871, May 2021, doi: 10.1016/j.wasman.2021.04.013.
- [64] C. Li et al., "Promising advancement in fermentative succinic acid production by yeast hosts," Journal of Hazardous Materials, vol. 401, p. 123414, Jan. 2021, doi: 10.1016/j.jhazmat.2020.123414.
- [65] S. Thakur, J. Chaudhary, P. Singh, W. F. Alsanie, S. A. Grammatikos, and V. K. Thakur, "Synthesis of **Bio-based** monomers and polymers using microbes sustainable bioeconomy." for а Bioresource Technology, vol. 344, p. Jan. 126156. 2022, doi: 10.1016/j.biortech.2021.126156.

- [66] J. M. Pinazo, M. E. Domine, V. Parvulescu, and F. Petru, "Sustainability metrics for succinic acid production: A comparison between biomass-based and petrochemical routes," Catalysis Today, vol. 239, pp. 17–24, Jan. 2015, doi: 10.1016/j.cattod.2014.05.035.
- [67] R. N. R. Sulaiman and N. Othman, "Synergistic green extraction of nickel ions from electroplating waste via mixtures of chelating and organophosphorus carrier," Journal of Hazardous Materials, vol. 340, pp. 77– 84, Oct. 2017, doi: 10.1016/j.jhazmat.2017.06.060.
- [68] "BIO-SUCCINIC ACID: AN ENVIRONMENTFRIENDLY PLATFORM CHEMICAL," International Journal of Environment and Health Sciences, vol. 2, no. 2, Jun. 2020, doi: 10.47062/1190.0202.01.
- [69] J. H. Ahn, Y.-S. Jang, and S. Yup Lee, "Succinic Acid," Industrial Biotechnology, pp. 505–544, Nov. 2016, doi: 10.1002/9783527807833.ch17.
- [70] Y. S. Huh, Y.-S. Jun, Y. K. Hong, H. Song, S. Y. Lee, and W. H. Hong, "Effective purification of succinic acid from fermentation broth produced by Mannheimia succiniciproducens," Process Biochemistry, vol. 41, no. 6, pp. 1461–1465, Jun. 2006, doi: 10.1016/j.procbio.2006.01.020.
- [71] A. K. Chandel, V. K. Garlapati, S. P. Jeevan Kumar, M. Hans, A. K. Singh, and S. Kumar, "The role of renewable chemicals and biofuels in building a bioeconomy," Biofuels, Bioproducts and Biorefining, vol. 14, no. 4, pp. 830–844, May 2020, doi: 10.1002/bbb.2104.
- [72]H. Hu et al., "Toward Biobased, Biodegradable, and Smart Barrier Packaging Material: Modification of Poly(Neopentyl Glycol 2.5-Furandicarboxylate) with Succinic Acid," Sustainable Chemistry & amp; ACS Engineering, vol. 7, no. 4, pp. 4255-4265. Jan. 2019. doi: 10.1021/acssuschemeng.8b05990

# استراتيجية إنتاج حمض السكسونيك: المواد الخام والكائنات الحية والتطبيقات الحديثة في الستراتيجية إنتاج حمض الأدوية والغذاء: مراجعة نقدية

رمزي عطا عبد الصاحب \* محمد عبد عطية السراج \* \* جعفر كامل عبد الله \* \* عزة هاشم عباس \* \* \*

\*\*\* فسم الهندسة الكيميائية الاحيائية/كلية الهندسة الخوارز مي/جامعة بغداد/ بغداد/ العراق \*\*\*كلية التعدين و علوم الارض/ جامعة نزار باييف/كاز اخستان \*البريد الالكتروني: atiya@kecbu.uobaghdad.edu.iq \*\*البريد الالكتروني: drjafar2@basrah-college.edu.iq \*\*\*البريد الالكتروني: azza.hashim@nu.edu.kz \*\*\*البريد الالكتروني: azza.hashim@nu.edu.kz

#### الخلاصة

استعرضت ورقة المراجعة هذه 72 ورقة من إنتاج حمض السكسونيك. استعرض الورق بدقة العديد من الركائز والمواد الخام لتخليق حمض السكسونيك. أشارت المراجعة إلى أن 90٪ من المواد الخام كانت ناجحة في إنتاج عالمي يتراوح بين 16.000 و30.000 طن. هذا يشير إلى أن النشر الاقتصادي واسع النطاق لحمض السكسونيك يمكن تحقيقه. تم إثبات صحة تحسين استراتيجية الإنتاج من خلال تعديل العوامل مثل عملية التخمير وظروف التشغيل وأنواع المواد الخام وتقنية التنقية. يساهم التحسين في الجودة وخفض التكلفة. علاوة على ذلك، من الضروري تشجيع المزيد من المواد الخام والبحوث البحوث التقيية للتطبيقية لإنتاج حمض السكسونيك.