

Article ID: 9119 DOI: 10.5586/asbp.9119

Publication History Received: 2022-02-28 Accepted: 2022-06-24 Published: 2022-11-03

Handling Editor Ewa Kurczyńska; University of Silesia in Katowice, Poland; https://orcid.org/0000-0003-

0772-8961

Authors' Contributions

All authors have made substantial, direct and intellectual contributions to the work.

Funding

No funding was used during the preparation of the review.

Competing Interests No competing interests have

been declared.

Copyright Notice

© The Author(s) 2022. This is an open access article distributed under the terms of the Creative Commons Attribution License, which permits redistribution, commercial and noncommercial, provided that the article is properly cited. **REVIEW in POLISH BOTANY CENTENNIAL**

Tissue Culture Techniques for the Production of Interspecific Hybrids in Poland: History and Achievements

Karolina Tomiczak ^{1*}, Adela Adamus ², Teresa Cegielska-Taras ³, Agnieszka Kiełkowska ², Paulina Smyda-Dajmund ⁴, Katarzyna Sosnowska ⁵, Laurencja Szała ³

¹ Polish Academy of Sciences Botanical Garden – Center for Biological Diversity Conservation in Powsin, Prawdziwka 2, 02-973 Warsaw, Poland

²University of Agriculture in Krakow, Mickiewicza 21, 31-120 Krakow, Poland ³Department of Oilseed Crops, Plant Breeding and Acclimatization Institute – National Research Institute, Strzeszynska 36, 60-479 Poznań, Poland

⁴Plant Breeding and Acclimatization Institute – National Research Institute, Platanowa 19, 05-831 Młochów, Poland

⁵Faculty of Biology, Adam Mickiewicz University, Uniwersytetu Poznańskiego 6, 61-614 Poznań, Poland

* To whom correspondence should be addressed. Email: karolina.tomiczak@ob.pan.pl

Abstract

Interspecific hybridization is a significant plant evolutionary process and, concomitantly, a frequently used method to broaden the genetic variability of species and genetically improve crops. However, in distant crosses, many prezygotic and postzygotic barriers are encountered that prevent free, uncontrolled gene flow between species. Therefore, various experimental methods exploiting tissue culture, such as in vitro fertilization, embryo rescue, and protoplast fusion, have been developed to raise hybrids that cannot be obtained naturally through conventional approaches.

Professor Maciej Zenkteler of the Adam Mickiewicz University in Poznań pioneered the use of tissue culture in Poland to overcome barriers to sexual crossing. In the mid-1960s, he employed in vitro pollination in which pollen grains were directly applied onto the surface of exposed ovules as the primary method to bypass prezygotic barriers and in vitro culture of isolated ovules and developing embryos (embryo rescue) to overcome post-zygotic barriers. These approaches proved effective for species possessing numerous ovules and large placentas, such as representatives of the families Caryophyllaceae, Solanaceae, and Brassicaceae. Soon thereafter, these methods were extended to other Polish institutes and universities and applied for crop improvement, such as for the production of intergeneric hybrids between *Salix* and *Populus* species, resynthesis and broadening of the genetic variability of oilseed rape (*Brassica napus* L.), and the generation of new interspecific hybrids of *Allium*.

In the late 1970s, Professor Zenkteler was the first to undertake protoplast fusion. At that time, it appeared that no incompatibility could exist at the fusion level and that somatic hybridization would supersede the possibilities offered by sexual hybridization; however, the reality turned out to be slightly harsh. Nonetheless, successful regeneration of different interspecific hybrids of potato, tomato, or gentians has been achieved by Polish research groups thus far.

Keywords

distant crosses; embryo rescue; somatic hybridization; in vitro fertilization; ovule culture; *Allium cepa; Brassica napus; Solanum tuberosum*

1. Introduction

Crossing between individuals of different species or genera provides a way to combine divergent genomes into a single nucleus, thus enabling the creation of novel genetic variation that can be utilized by plant breeders (Visarada & Venkateswaran, 2019). However, various sexual barriers resulting from incompatibility and incongruity prevent interspecific or intergeneric hybridization (van Tuyl & de Jeu, 1997). Depending on the time and place of occurrence, these barriers can be divided into prezygotic (or pre-fertilization) and postzygotic (or post-fertilization) (Dhooghe et al., 2021). Pre-fertilization barriers include lack of stigma receptivity or pollen viability as well as inhibition of pollen tube germination or abnormal growth of pollen tubes in the style and ovary of the recipient. Meanwhile, post-fertilization barriers include abortion of embryos, abnormal growth (over- and under-proliferation) or disintegration of the endosperm, and abnormal growth or sterility of the hybrids (Tonosaki et al., 2016; Zulkarnain et al., 2015).

To bypass the prezygotic barriers, a range of techniques, such as the use of mentor pollen or pollination of buds as well as more sophisticated in vitro direct pollination of pistils with attached perianths, in vitro pollination of ovaries placed on artificial media with partly or entirely removed walls, and in vitro pollination of isolated ovules, have been developed. In addition, in vitro culture of ovaries, ovules, and embryos isolated at the early developmental stages (embryo rescue) has been established to overcome post-zygotic barriers, such as endosperm failure or embryo abortion. In many breeding programs, an integrated method using in vitro pollination and fertilization, followed by embryo rescue, has been applied to facilitate wide hybridization and enable the introgression of genes across species barriers (van Tuyl & de Jeu, 1997; Zenkteler & Zenkteler, 2013).

Another technological aid to conventional breeding, developed to overcome the failure of wide hybridization, is somatic hybridization. This method was introduced 50 years ago, with the first successful somatic fusion between Nicotiana glauca Graham and Nicotiana langsdorffii Weinm. (Carlson et al., 1972). The merger of enzymatically isolated somatic cell protoplasts into a heterokaryon, followed by plant regeneration, circumvents species incompatibility and enables the transfer of valuable traits, particularly polygenic ones or those conferred by organellar genomes, from the donor to recipient species without the knowledge of molecular details of the corresponding genes (Arcioni & Pupilli, 2003; Davey, 2017). Therefore, the greatest expectations of plant breeders are associated with the transfer of desirable qualities, such as resistance to bacterial, fungal, and viral diseases, pests, herbicides, and other stress factors, from wild species into their cultivated forms (Tapingkae et al., 2012). Another approach focuses on creating novel combinations of nuclear and/or cytoplasmic genomes and broadening the genetic base of the species. In the 1980s, somatic fusion techniques garnered enormous global interest, and various intraspecific, interspecific, and intergeneric somatic hybrids of many plant species were obtained in research laboratories worldwide.

In Poland, as in the rest of the world, the abovementioned tissue culture methods have been widely utilized in fundamental and specific applications for the production of distant hybrids. The aim of the present review is to summarize the history of exploitation of these techniques and present examples of the most advanced achievements of Polish research groups working on wide hybridization, among others, for the production of intergeneric hybrids between willows (*Salix* spp.) and poplars (*Populus* spp.); resynthesis and broadening of the genetic variability of oilseed rape (*Brassica napus* L.); interspecific hybridization of *Allium*; and somatic hybridization of potato (*Solanum tuberosum* L.), tomato (*Solanum lycopersicum* L.), and gentians. The key findings of the related studies and their prospects are presented.

2. Pioneer Research of Professor Maciej Zenkteler on Overcoming Crossing Barriers

In Poland, research on the wide hybridization of plant species began in the mid-1960s (Zenkteler & Zenkteler, 2013). The first attempts to eliminate

pre-fertilization barriers using in vitro cross-pollination were undertaken within the family Caryophyllaceae by Professor Maciej Zenkteler of the Department of General Botany, Adam Mickiewicz University in Poznań. In these experiments, the ovules of *Silene latifolia* Poir. were aseptically isolated from sterilized pistils by removing the ovary wall; inoculated with the placenta on White's medium; and pollinated with pollen grains of *Silene dioica* (L.) Clairv., *Silene schafta* J. G. Gmel. ex Hohen, *Silene tatarica* (L.) Pers., and *Dianthus carthusianorum* L. (Zenkteler, 1967). Fertilization was successful, and hybrid embryos developed in all species combinations. In crosses between *Silene latifolia* and *Silene dioica* as well as between *Silene latifolia* and *Silene schafta*, healthy seedlings were obtained after the dissection of embryos and their transfer onto fresh medium. Following acclimatization, the plantlets continued to grow and set flowers.

Further experiments conducted by Professor Zenkteler included interfamilial crosses, more precisely between species of the families Caryophyllaceae (*Silene latifolia*) and Solanaceae (*Datura stramonium* L., *Nicotiana tabacum* L., and *Petunia hybrida* Vilm.), as well as intersubfamilial crosses, such as between *Nicotiana tabacum* and *Petunia hybrida* or *Nicotiana tabacum* and *Hyoscyamus niger* L. (Zenkteler, 1970; Zenkteler & Melchers, 1978). Although pollen grains germinated in all cases and pollen tubes often reached the embryo sacs, embryo development was observed only in the *Nicotiana tabacum* and *Hyoscyamus niger* crosses. Following rescue on a medium supplemented with plant growth regulators, embryos reached the pre-heart stage; soon after, however, their cells started to proliferate, resulting in callus formation (Zenkteler & Melchers, 1978). Interspecific hybridization between *Nicotiana tabacum* and *Nicotiana knightiana* Goodsp. was more successful, resulting in the regeneration of fully formed flowering plants containing 2n = 36 chromosomes (Ślusarkiewicz-Jarzina & Zenkteler, 1983). Earlier, such hybrids were produced via protoplast fusion, although they were cytogenetically unstable.

Further wide hybridization experiments employing in vitro ovule pollination and embryo rescue involved species from different genera of the family Brassicaceae, including Alliaria petiolata (M. Bieb.) Cavara & Grande, Arabis caucasica Willd., Barbarea vulgaris R. Br., Brassica cretica Lam., Brassica napus L., Brassica oleracea L., Brassica rapa L., Diplotaxis tenuifolia (L.) DC., Erysimum crepidifolium Rchb., Erysimum pulchellum (Willd.) J. Gay, Erysimum virgatum Roth, Erysimum witmannii Zaw., Hesperis matronalis L., Moricandia arvensis (L.) DC., Sinapis alba L., Sinapis arvensis L., and Sisymbrium loeselli L. However, because of intergeneric crosses, the obtained immature hybrid embryos were at different stages of development (Zenkteler, 1990, 1992). Viable hybrid plants developed only from hybrid embryos of Brassica napus × Brassica rapa, Brassica rapa × Brassica napus, Brassica oleracea × Brassica cretica, and Brassica oleracea × Moricandia arvensis (Zenkteler, 1992).

Further, limited success was achieved with intergeneric and interspecific crosses within the family Fabaceae. In these experiments, single ovules cultured directly on a medium were pollinated in vitro. A few globular embryos were obtained from only one (*Trifolium rubens* L. × *Cytisus albus* Hacq.) of the five species combination tested (Zenkteler, 1995). In addition, studies aimed at overcoming pre- and post-zygotic barriers in reciprocal crosses between the important legume *Vicia faba* L. and its wild relative, *Vicia narbonensis* L., which is diseases resistant and drought tolerant, achieved little success, as the isolated ovaries and pistils were susceptible to sterilization agents (Zenkteler et al., 1998).

Of note, Professor Zenkteler also investigated the possibility of in vitro pollination of angiosperm ovules (*Nicotiana tabacum*, *Silene latifolia*, and *Allium moly* L.) with the pollen of the gymnosperms *Ephedra distachya* L. and *Pinus wallichiana* A. B. Jacks. Although pollen grains of either species germinated soon after their placement on ovules and some histological symptoms indicated the entrance of pollen tubes into the embryo sacs, the fusion of male and female gametes was not observed (Zenkteler, 2000).

3. Use of In Vitro Fertilization and Embryo Rescue to Obtain Distant Hybrids in Poland

Studies employing in vitro culture to overcome crossing barriers, initiated by Professor Zenkteler, were continued by his associates and collaborators, and in vitro pollination and embryo rescue methods were extended to many other Polish universities and institutes. These methods were soon harnessed in both fundamental and applied research to create new plant traits and improve various woody and herbaceous crop species.

3.1. Intergeneric Hybridization of Willows and Poplars

The genus *Salix* contains species of high value as biomass crops. The fast-growing and short-rotation tree species *Salix viminalis* L. has attracted much research attention due to its productivity and economic potential. Meanwhile, the genus *Populus*, represented by hardwood trees with large biomass increments, appears promising from the perspective of sustainable energy economy. Thus, the introgression of poplar genes into the genome of *Salix viminalis* has been the objective of research on their intergeneric hybridization (Bagniewska-Zadworna et al., 2011; Zenkteler et al., 2005).

In the initial experiment, stigmas and placentas of Salix viminalis were pollinated in vitro with the pollen grains of Populus tremula L., Populus tomentosa Carrière, and Populus lasiocarpa Oliv. but sporadic globular embryos were obtained only after placental pollination (Zenkteler et al., 2003). Subsequent attempts to pollinate isolated and partially sterilized catkins of Salix viminalis with pollen of Populus tremula, Populus tomentosa, Populus lasiocarpa, and Populus alba L. yielded far better results, with 141 embryos, from which 92 plantlets were developed (Zenkteler et al., 2005). The application of embryo rescue as a complement to in vitro pollination of catkins maximized the efficiency of intergeneric hybridization between Salix and Populus species and allowed for obtaining hybrid progeny between Salix viminalis and Populus alba, Salix viminalis and Populus tremula, and Salix viminalis and Populus violascens Dode. The success of hybridization was confirmed using scanning electron microscopy, flow cytometry, and molecular markers. Three Salix viminalis × Populus alba, 52 Salix viminalis × Populus tremula, and 6 Salix viminalis × Populus violascens plants were transferred to the Botanical Garden in Poznań for vegetative propagation (Bagniewska-Zadworna et al., 2011).

3.2. Interspecific Hybridization for De Novo Synthesis of Oilseed Rape (*Brassica napus* L.)

Brassica napus L. (oilseed rape or rapeseed) is the third largest oilseed crop in the world, following palm and soybean. The production of this crucial species for food and feed has rapidly increased over the past decades not only because of market growth in the cultivation area but also because of the availability of high-yielding, open-pollinated, and hybrid cultivars.

Oilseed rape (AACC genome) is an allopolyploid plant composed of two genomes, *Brassica rapa* (AA genome) and *Brassica oleracea* (CC genome). Presumably, *Brassica napus* arose as a result of multiple spontaneous and independent hybridizations between *Brassica rapa* and *Brassica oleracea* off the coast of Northern Europe, where both diploid parental species are widespread (Sosnowska et al., 2010). Another speculation is that oilseed rape originated in the Mediterranean region or in Western or Northern Europe. Possibly, *Brassica napus* originated elsewhere from crosses between different genotypes of *Brassica oleracea* and *Brassica rapa* (Szała et al., 2019).

A short history of domestication of *Brassica napus* and breeding strategies, such as selection for low erucic acid and glucosinolate content of seeds (double-low quality; synonym: 00 quality) using germplasm of the same quality within a repeated breeding cycle, and development of spring and winter crop types, can be attributed to the lack of adequate genetic diversity in this crop. Intensive breeding has significantly reduced the genetic and phenotypic diversity of this species. The genetic bottleneck of modern oilseed rape material restricts and reduces the possibility of further

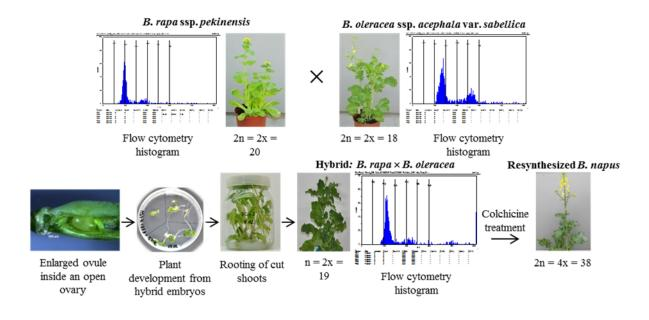


Figure 1 Resynthesis of *Brassica napus* L. using Chinese cabbage (*Brassica rapa* ssp. *pekinensis*) and curly kale (*Brassica oleracea* ssp. *acephala* var. *sabellica*). Histograms in the scheme show nuclear DNA content, with x-axis showing relative DNA content and y-axis showing the number of nuclei. All photographs are retrieved from the archives of the Department of Oilseed Crops, Plant Breeding and Acclimatization Institute – National Research Institute, Poznań.

improving seed quality and yield via breeding of new hybrid varieties through heterosis, the effect of which is related to the genetic distinctiveness of parental lines. However, new possibilities have been created by de novo synthesis of *Brassica napus* (2n = 4x = 38) through interspecific hybridization between the highly polymorphic parental species *Brassica rapa* (2n = 2x = 20) and *Brassica oleracea* (2n = 2x = 18).

Research on the resynthesis of winter oilseed rape from different parental subspecies and incorporation of new genotypes into practical breeding has been conducted at the Plant Breeding and Acclimatization Institute - National Research Institute (IHAR-PIB) in Poznań (Cegielska-Taras et al., 2015). For this purpose, two in vitro culture methods, namely in vitro pollination and embryo rescue, were optimized. In the approved protocol, pollen grains were applied directly onto the surface of exposed ovules placed on Murashige and Skoog (MS) medium (Sosnowska & Cegielska-Taras, 2014) and well-developed ovules containing embryos at the early stage of development were isolated from the siliques and placed on MS medium supplemented with kinetin, 1-naphthaleneacetic acid (NAA), and coconut water. Next, embryos from the enlarged ovaries were isolated and placed on the same medium. After greening, the embryos were transferred to MS medium supplemented with 100 µM kinetin to promote shoot development. Next, the shoots were excised and rooted using 49.2 µM indole-3-butyric acid (IBA) (Cegielska-Taras et al., 2002). Plantlets were then transferred to soil. The resulting hybrids contained 19 chromosomes. When the number of chromosomes was doubled, a resynthesized (RS) oilseed rape with 38 chromosomes was obtained (Figure 1).

The application of the aforementioned protocol allowed for obtaining RS plants that were genetically and phenotypically different from natural *Brassica napus*, that is, from all genotypes of *Brassica napus* that were derived from oilseed rape resulting from spontaneous and independent hybridization between *Brassica rapa* and *Brassica oleracea*. Figure 2 illustrates the large phenotypic diversity in the leaves and flowers of RS plants obtained through interspecific hybridization, depending on the parental components. The use of in vitro culture techniques has also accelerated the reconstruction of oilseed rape from different parental subspecies.

The application of embryo culture techniques facilitated interspecific hybrids between all C and A genomes of *Brassica*. However, cytogenetic observations have revealed large genomic instability in some RS lines of oilseed rape. RS hybrids from ancestral species could introduce new diversity to *Brassica napus*, although the




Figure 2 Morphological variation in the leaves (**A**) and flowers (**B**) of different resynthesized (RS) oilseed rape lines: RS-2, RS-3, RS-26 [*Brassica rapa* ssp. *chinensis* var. *chinensis* (Pak Choy) × *Brassica oleracea* ssp. *acephala* var. *sabellica* 'Halbhoher Grüner']; RS-33, RS-43 [*Brassica rapa* ssp. *oleifera* 'Skye' (spring type) × *Brassica oleracea* ssp. *acephala* var. *sabellica* 'Halbhoher Grüner']; RS-34, RS-37, RS-39 [*Brassica rapa* ssp. *oleifera* 'Kova' (spring type) × *Brassica oleracea* ssp. *acephala* var. *sabellica* 'Halbhoher Grüner']; RS-42 [*Brassica oleracea* ssp. *acephala* var. *sabellica* 'Halbhoher Grüner']; RS-42 [*Brassica oleracea* ssp. *acephala* var. *sabellica* 'Vitessa' × *Brassica vapa* ssp. *oleifera* 'Skye' (spring type); RS-44, RS-48 [*Brassica oleracea* ssp. *acephala* var. *sabellica* 'Vitessa' × *Brassica rapa* ssp. *oleifera* 'Ludowy' (winter type)]; RS-50, RS-51 [*Brassica oleracea* ssp. *acephala* var. *sabellica* 'Vitessa' × *Brassica rapa* ssp. *oleifera* 'Kova' (spring type)]; RS-64, RS-54 [*Brassica oleracea* ssp. *acephala* var. *sabellica* 'Vitessa' × *Brassica rapa* ssp. *oleifera* 'Kova' (spring type)]; RS-64, RS-66 [*Brassica oleracea* ssp. *acephala* var. *sabellica* 'Vitessa' × *Brassica rapa* ssp. *oleifera* 'Kova' (spring type)]; RS-67 [*Brassica rapa* ssp. *oleifera* 'Saud' (winter type) × *Brassica oleracea* ssp. *acephala* var. *sabellica* 'Vitessa']; RS-71, RS-72, RS-73, RS-74 [*Brassica rapa* ssp. *oleifera* 'Crispus' × *Brassica oleracea* ssp. *acephala* var. *sabellica* 'Vitessa']; RS-75, RS-76, RS-77 [*Brassica oleracea* ssp. *fruticosa* var. *gemmifera* 'Crispus' × *Brassica rapa* ssp. *oleifera*, 'Stes']; RS-78, RS-79, RS-80 [*Brassica oleracea* ssp. *fruticosa* var. *gemmifera* 'Crispus' × *Brassica rapa* ssp. *oleifera*, breeding line CR2877 (winter type) × *Brassica oleracea* ssp. *acephala* var. *sabellica* 'Vitessa']; RS-76, RS-79, RS-80 [*Brassica oleracea* ssp. *fruticosa* var. *gemmifera* 'Crispus' × *Brassica rapa* ssp. *ole*

hybrids were often chromosomally unstable and presented morphological abnormalities. Using fluorescence in situ hybridization (FISH), chromosome constitutions in a range of new oilseed rape genotypes resynthesized from various parental subspecies were tested. Majority of the allopolyploids were euploid, with the expected chromosome numbers and constitution; however, some deviations were also identified (Sosnowska et al., 2020).

Introgression of the RS genotypes of *Brassica napus* in breeding programs can be used to enhance the variation in the oilseed rape gene pool. In general, the RS lines are characterized by a high content of erucic acid in the oil and glucosinolates in the meal. Moreover, the RS lines of oilseed rape exhibit poorer performance in terms of many agronomic traits and lower seed yield than the current breeding materials. In addition, RS lines are characterized by low fertility and unfavorable utility values (Sosnowska et al., 2020). Therefore, RS *Brassica napus* was crossed with double-low-quality oilseed rape. From the resulting hybrid, a population of doubled haploid (DH) semi-resynthesized (semi-RS; containing approximately 50% of the RS genome) lines could be obtained through androgenesis; from these, DH plants with improved seed yield and quality as well as significant genetic distance from the natural cultivars could be selected.

Next, RS plants were crossed with double-low winter oilseed rape lines harboring the *Rfo* gene for cytoplasmic male sterility (CMS-ogura). Populations of a large number of androgenic semi-RS plants were developed from F_1 hybrids using isolated microspore in vitro culture methods (Cegielska-Taras et al., 2002; Szała et al., 2020). The seeds of all obtained semi-RS DH lines with the *Rfo* gene were analyzed biochemically in terms of the 00 quality. Among the populations of semi-RS DH lines with the *Rfo* gene, lines with zero erucic acid content and low levels of glucosinolates were selected (Szała et al., 2016). Genetic similarity between these genotypes and natural *Brassica napus* has been assessed using different molecular markers (Sosnowska et al., 2017; Szała et al., 2016). The new semi-RS lines of

00 quality were genetically distinct from natural oilseed rape but closer to the RS *Brassica napus* lines (Sosnowska et al., 2017; Szała et al., 2019).

Preliminary field experiments with a double-low semi-RS restorer line as a component of the CMS-ogura line revealed a potentially high degree of heterosis compared with that in the natural component (Szała et al., 2016). The effectiveness of this strategy was confirmed based on the yield of the experimental hybrids evaluated in field experiments. Introduction of 50% of the RS oilseed rape (semi-RS) genotype into a natural restorer lines produced a marked heterosis effect on seed yield, ranging from 4.56% to 90.17%, with respect to the better parent (Szała et al., 2019).

In 2021, four new generations of hybrids, created with the involvement of the DH semi-RS line with the *Rfo* gene and in cooperation with the Plant Breeding Strzelce Company in Division Borowo, were tested for seed yield in field experiments at four locations. Among the 29 tested hybrids, three new-generation hybrids yielded the best reference hybrid cultivars (unpublished data).

3.3. Broadening the Variability of Oilseed Rape Through Interspecific Hybridization With Immature Embryo Culture

Research on interspecific hybridization of oilseed rape has been conducted in the Department of Genetics and Plant Breeding of the Poznań University of Life Sciences (PULS). The work started with the first reciprocal crosses between Brassica rapa and Brassica oleracea supported by the in vitro culture of immature embryos (Wojciechowski, 1985). Subsequent studies aimed at transferring valuable traits into the genome of oilseed rape, with special attention paid to the introduction of resistance to clubroot (Plasmodiophora brassicae). To achieve this goal, several reciprocal crosses between Brassica napus and Brassica rapa ssp. chinensis were performed. The results revealed unilateral crossability between hybridized species, manifesting in a greater pollen germination index and better embryo development when Brassica rapa ssp. chinensis was used as the female parent and Brassica napus as the male parent (Niemann et al., 2015). True F₁ hybrids between these species were intermediate in terms of morphological traits compared with the parental genotypes; however, in their pollen mother cells (PMCs), various abnormalities, such as univalent, lagging chromosomes and disorders in synchronization, were observed during meiosis (Niemann et al., 2019).

Next, series of interspecific crosses with the application of immature embryo culture between Brassica napus MS8 line (male sterile line, selected from the F₈ generation of RS oilseed rape Brassica rapa ssp. chinensis × Brassica oleracea var. gemmifera) and different Brassica species, including Brassica rapa ssp. trilocularis, Brassica rapa ssp. pekinensis, Brassica carinata A. Braun, Brassica juncea (L.) Czern., and Brassica napus, were developed. The hybrid generations obtained from these crosses were tested for various quality traits. First, seeds from 96 hybrid lines obtained through the crosses of MS8 with Brassica rapa ssp. trilocularis, Brassica carinata, and Brassica juncea were assessed for fiber and glucosinolate, sinapine, and tocopherol content. All tested hybrid lines showed greatly increased variability relative to the parental species; moreover, lines with reduced glucosinolate content were selected (Niemann et al., 2012). Second, the fatty acid composition of F_1 - F_3 generations of hybrids was analyzed, which allowed for the selection of a single hybrid line (H5) for further breeding programs (Niemann, Bocianowski, et al., 2020). Third, the F₄ generation of hybrids from crosses between MS8 and Brassica rapa ssp. pekinensis was tested for clubroot resistance, and the most resistant 10 lines were evaluated for seed quality. Characterization of plant material in these experiments included cytological techniques, such as FISH using two types of probes, namely ribosomal DNA for the detection of ribosomal genes (rDNA-FISH) and artificial bacterial chromosome (BAC) clone BoB014O06 from a Brassica oleracea BAC library for the detection of the C genome (BAC-FISH). Two of the tested hybrid lines showed marked resistance to clubroot, with appropriate plant morphology, good seed quality traits, and a stable chromosome number and arrangement (Niemann et al., 2017).

The next generations (F_5-F_7) of hybrids between MS8 and *Brassica rapa* ssp. *trilocularis*, *Brassica rapa* ssp. *pekinensis*, *Brassica carinata*, and *Brassica juncea*,

together with two lines of *Brassica napus* (MS8 and 'Californium') were tested for fiber, protein, oil, and glucosinolate levels in seeds at three different locations. All quality parameters were affected by either genotype or the environment. Specifically, the genotype had the most significant impact on glucosinolate content, whereas the fiber, protein, and oil levels were affected mostly by the field location. Finally, individual lines with appropriate combinations of desirable traits were identified (Niemann et al., 2018).

Another series of interspecific hybrids was generated through in vitro culture of isolated embryos from the crosses of six cultivars and one line of *Brassica napus* with *Brassica rapa* ssp. *pekinensis*, *Brassica rapa* ssp. *chinensis*, *Brassica rapa* 'Pak Choi', *Brassica oleracea* var. *alboglabra*, *Brassica carinata*, *Brassica fruticulosa* Cirillo, *Brassica tournefortii* Gouan., and *Sinapis alba*. The obtained hybrids were tested for resistance to cabbage root fly (*Delia radicum*) and cabbage aphid (*Brevicoryne brassicae*) and a hybrid combination (*Brassica napus* 'Jet Neuf' × *Brassica carinata* PI 649096), which exhibited marked resistance across all years tested, was selected (Niemann, Szwarc, et al., 2020).

3.4. Interspecific Crosses in Allium

Many important traits (disease and pest resistance and CMS) have been successfully transferred to Allium crops through sexual hybridization (Kik, 2002; van Heusden et al., 2000). At the Department of Plant Biology and Biotechnology (formerly Department of Genetics Plant Breeding and Seed Science) of the University of Agriculture in Krakow (URK), a series of experiments on interspecific crosses have been performed to introgress desirable traits from Allium fistulosum L., Allium roylei Stearn., and Allium galanthum Kar. & Kir. into Allium cepa L. (Adamus, 2004; Chuda & Adamus, 2005, 2009; Chuda et al., 2006, 2012). Introgression was performed through manual pollination. The plants were crossed in the following pairs: Allium cepa × Allium roylei, Allium cepa × Allium fistulosum, and Allium galanthum × Allium cepa (Figure 3A-E). Soon after successful pollination, the ovaries of the mother plants started enlarging (Figure 3F). Hybrid embryos were obtained via embryo rescue via the excision of ovules from the ovaries approximately 10-14 days after pollination. The embryos started emerging from the ovules approximately 3-4 weeks after the inoculation of the ovules on solid media (Figure 3G). The embryos were then regenerated and acclimatized to ex vitro conditions (Figure 3H,I). All regenerants were subjected to molecular analysis to verify their hybrid status. Then, F₁ hybrids were evaluated in terms of plant morphology, pollen viability, microsporogenesis, and female gametophyte development (Chuda et al., 2015; Kiełkowska, 2012; Kiełkowska & Adamus, 2010).

Hybridization of onion with *Allium fistulosum* was undertaken to transfer disease and pest resistance into cultivated onions. *Allium fistulosum* harbors resistance genes against onion smut (*Urocystis cepulae*), pinkroot (*Phoma terrestris*), onion leaf blight (*Botrytis squamosa*), anthracnose (*Colleotrichum gloeosporioides*), onion yellow dwarf virus (OYDV), onion fly (*Delia antiqua*), and thrips (*Thrips tabaci*) (Khrustaleva & Kik, 2000; Kik, 2002). Previously, the *Allium cepa* × *Allium fistulosum* hybrids were proven very less effective, because only a few seeds were obtained from several hundred hand pollinations (Khrustaleva & Kik, 1998, 2000; van der Valk et al., 1991). Thus, the aim of the experiments was to increase the number of plants obtained after crossing the two species. To achieve this goal, embryo rescue was applied (Adamus, 2004; Adamus & Samek, 2007). Through in vitro experiments, nearly 100 F₁ (*Allium cepa* × *Allium fistulosum*) hybrids were obtained. Unfortunately, because of hybrid sterility, difficulties in backcrossing F₁ plants to bulb onion occur (Chuda & Adamus, 2009).

Another species, *Allium roylei*, is considered a source of resistance to onion leaf blight, downy mildew (*Peronospora destructor*), and anthracnose (Khrustaleva & Kik, 2000). The first sexual hybridization between *Allium cepa* and *Allium roylei* was conducted by Van der Meer and de Vries (1990); as a result, only a single interspecific hybrid plant was obtained. To increase the number of plants obtained after crossing *Allium cepa* and *Allium roylei*, Chuda and Adamus (2005) used in vitro




Figure 3 Obtaining interspecific F_1 hybrids in *Allium* through in vitro culture. *Allium cepa*: An emasculated umbel (**A**) and an umbel serving as the pollen donor (**E**). Pollen donors: *Allium roylei* (**B**), *Allium fistulosum* (**C**). Emasculated umbel of *Allium galanthum* (**D**). Enlarged ovaries at 10 days after pollination of *Allium cepa* with the pollen of *Allium roylei* (**F**). Embryo rescue: Excised ovules and embryo development after crossing of *Allium cepa* and *Allium roylei* (**G**). Regenerated F_1 (*Allium cepa* × *Allium roylei*) plantlet (**H**). F_1 (*Allium galanthum* × *Allium cepa*) regenerant acclimatized to ex vitro conditions (**I**). Flowering of F_1 (*Allium galanthum* × *Allium galanthum* × *Allium galanthum* × *Allium cepa*) planted into pots (**K**). Pollen viability of F_1 (*Allium galanthum* × *Allium cepa*) hybrids (*J*). F_1 hybrids (*Allium galanthum* × *Allium cepa*) planted into pots (**K**). Pollen viability of F_1 (*Allium galanthum* × *Allium cepa*) hybrids (*J*). F_1 hybrids extender's dye: Partially viable (**L**) pollen; magenta-green pollens are viable, transparent-green pollens are sterile. Scale bar: 20 µm. All photographs are retrieved from the archives of the Department of Plant Biology and Biotechnology, Faculty of Biotechnology and Horticulture, University of Agriculture in Krakow.

culture. After pollination of *Allium cepa* with the pollen of *Allium roylei*, ovules were isolated in vitro and approximately 170 plants were obtained. These plants were examined for several morphological characteristics at both vegetative and generative stages (Figure 3J). Nuclear DNA analysis of the obtained progeny revealed that 98% of the regenerants were interspecific hybrids. Genomic in situ hybridization (GISH) revealed that hybrid plants possessed eight chromosomes identified as *Allium cepa* and eight chromosomes identified as *Allium roylei* (Chuda & Adamus, 2005, 2007, 2012; Chuda et al., 2012, 2015).

Hybrid onion seed production is based on CMS. Two CMS systems (S and T) have been characterized and commercially used to produce hybrid seeds. Majority of the hybrid onion cultivars are produced using the S cytoplasm (Havey, 1997). Diversification of male-sterile cytoplasm in onions is of great importance. Crosses between onion and Allium galanthum were aimed at the induction of a new type of male sterility. In particular, male sterile onion lines possessing cytoplasm from Allium galanthum have been produced. The interspecific F_1 (Allium galanthum \times Allium cepa) hybrids were obtained via embryo rescue and acclimatized to ex vitro conditions (Figure 3K). Morphological traits and pollen fertility of the hybrids and their parental plants were evaluated. The tested F₁ hybrids were similar to the maternal form in terms of leaf length, while the number of bulbil leaves and stem diameter were similar to the paternal form. Moreover, pollen viability test with Alexander's dye (Alexander, 1969) showed that the F_1 hybrid plants exhibited complete or partial male sterility (Figure 3L). Analyses of chloroplast DNA proved that all F1 progenies examined possessed Allium galanthum cytoplasm (Kiełkowska & Adamus, 2010).

All materials obtained from the abovementioned crosses (i.e., *Allium cepa* × *Allium fistulosum*, *Allium cepa* × *Allium roylei*, and *Allium galanthum* × *Allium cepa*), including the F_1 hybrids as well as backcross progenies, were transferred to Polish companies (Plantico, KHiNO POLAN, and Spójnia Nochowo) for further breeding.

4. Somatic Hybridization

Although extensive studies on the isolation of plant protoplasts started in Poland at the end of the 1960s following the initial work of Professor Edward Pojnar of the University of Agriculture in Krakow (Pindel et al., 2012), Professor Zenkteler was the first Polish researcher who attempted protoplast fusion (Zenkteler & Melchers, 1978). Although the trials aimed at obtaining somatic hybrids between *Nicotiana tabacum* and *Petunia hybrida* failed, further research conducted in Polish institutes, largely on cultivated potato (*Solanum tuberosum*) and its wild relatives, witnessed great success.

4.1. Somatic Fusion of Potato

Somatic hybridization has been frequently used to overcome crossing barriers between Solanum tuberosum and wild and primitively cultivated potato species. In Poland, researchers at IHAR-PIB in Młochów and Radzików as well as at the Institute of Biochemistry and Biophysics of the Polish Academy of Sciences (IBB PAS) in Warsaw have conducted studies on potato somatic hybrids, primarily to transfer resistance to Phytophthora infestans, potato viruses, nematodes, Colorado beetles, and bacterial diseases and tolerance of abiotic stresses, such as drought and salinity (Orczyk et al., 2003; Tiwari et al., 2018). The most frequent trait transferred via somatic fusion is resistance to Phytophthora infestans, one of the most destructive pathogens of cultivated potatoes globally, causing potato late blight disease (Fry, 2008). In Poland, resistance to Phytophthora infestans was transferred into cultivated potatoes from the wild potato species Solanum nigrum L. (Szczerbakowa, Bołtowicz, & Wielgat, 2003; Zimnoch-Guzowska et al., 2003), Solanum villosum Mill. (Tarwacka et al., 2013), and two of the most frequently used species, namely Solanum pinnatisectum Dunal (Szczerbakowa et al., 2005) and Solanum bulbocastanum Dunal (Bołtowicz et al., 2005; Szczerbakowa, Maciejewska, et al., 2003). Another promising source of resistance to late blight is Solanum ×michoacanum (Bitter.) Rydb., a diploid wild potato species originating from Mexico; it is a spontaneous hybrid of Solanum bulbocastanum and Solanum pinnatisectum (Hawkes, 1990) and has never been used

as a source of resistance. At the Młochów Research Center of IHAR-PIB, clones of *Solanum* ×*michoacanum* resistant to *Phytophthora infestans* in leaflets and tubers were selected (Jakuczun & Wasilewicz-Flis, 2004). In collaboration with IBB PAS and the Julius Kühn Institute (JKI) in Quedlinburg, Germany, *Solanum* ×*michoacanum* (+) *Solanum tuberosum* somatic hybrids were obtained via polyethylene glycol (PEG)-mediated hybridization (Szczerbakowa et al., 2010) and electrofusion (Smyda et al., 2013). Among the obtained fusion products, tuber-bearing and fertile hybrids that were resistant to late blight were selected.

During somatic hybridization, several procedures inhibit the growth of homokaryons in at least one of the parental populations. Heterokaryons can be selected through the addition of fluorescein diacetate (FDA) to the enzyme mixture; protoplasts with double fluorescence (red from chlorophyll and yellow/green from FDA) are recognized as heterokaryons and selected for further regeneration (Przetakiewicz et al., 2007). Smyda et al. (2013) have described the intentional selection of homokaryons (4x Solanum ×michoacanum). The increased degree of ploidy in Solanum ×michoacanum allowed for overcoming the crossing barriers with the cultivated potato.

Although most of the obtained potato somatic hybrids require backcrossing to remove undesirable traits of the wild parent, only a few studies have established BC_1 , BC₂, and BC₃ generations within potato somatic hybrids (e.g., Chen et al., 2013; Helgeson et al., 1998; Rakosy-Tican et al., 2015; Thieme et al., 2004, 2008). At IHAR-PIB, Młochów BC1 and F1 generations were obtained from crosses in both directions of Solanum ×michoacanum (+) Solanum tuberosum somatic hybrids resistant to Phytophthora infestans and 4x Solanum ×michoacanum autofusants with the selected potato cultivars (Smyda-Dajmund et al., 2017). After 2 years of Phytophthora infestans resistance screening, 25 BC₁ progeny originating from the crosses between Solanum × michoacanum and five F_1 progeny obtained between 4xSolanum ×michoacanum and potato cultivars were found to be resistant to late blight. Among these forms, two tetraploid BC1 genotypes were also fertile males and presented desirable agronomic traits; therefore, they were considered potentially useful for further crosses. Although several research centers have obtained BC offspring, no potato variety originating from somatic hybrids has been registered to date. The reason for such poor results appears to be alterations produced by the somatic hybridization process.

Somatic fusion may lead to the deletion of whole chromosomes or their parts, aberrations, elimination, or recombination between homologous fragments of chromosomes (Orczyk et al., 2003). Moreover, it is a highly random technique, and its results cannot be accurately predicted; therefore, the structure of the nuclear and organellar genomes of somatic hybrids must be analyzed. The chromosome composition of the somatic hybrids Solanum villosum (+) Solanum tuberosum (Tarwacka et al., 2013), Solanum brevidens Phil. (+) Solanum tuberosum (Gavrilenko et al., 2002), and Solanum bulbocastanum (+) Solanum tuberosum (Iovene et al., 2007) was assessed using GISH and/or FISH cytogenetic techniques. The genome composition of Solanum pinnatisectum (+) Solanum tuberosum was evaluated using restriction fragment length polymorphism (RLFP) markers (Menke et al., 1996), whereas that of Solanum bulbocastanum (+) Solanum tuberosum (Bołtowicz et al., 2005) and Solanum brevidens (+) Solanum tuberosum (Polgar et al., 1999) was examined using random amplification of polymorphic DNA (RAPD) markers. Simple sequence repeat (SSR) markers were used to analyze the Solanum chacoense (+) Solanum tuberosum genome (Chen et al., 2013). Chromosome deletions and recombination between homologous chromosomes were observed in the nuclear genomes of all characterized somatic hybrids. For the first time, microarray-based diversity array technology (DArT) in combination with genetic and physical maps of potato was used for detailed analysis of the genomic composition of Solanum ×michoacanum (+) Solanum tuberosum somatic hybrids (Smyda-Dajmund et al., 2016). Differences in the composition of individual chromosomes within and between fusion combinations were noted; however, there was no complete chromosome elimination. In addition, similarities were observed in the composition of the analyzed chromosomes between the fusion combinations. Thus, DArT may be

recommended for the analysis of nuclear genome structures of somatic hybrids in other plant species. Furthermore, the types of cytoplasmic DNA of *Solanum ×michoacanum* (+) *Solanum tuberosum* hybrids were analyzed using markers specific to chloroplast (cpDNA) and mitochondrial (mtDNA) DNA. The individual hybrids of *Solanum ×michoacanum* (+) *Solanum tuberosum* contained the cytoplasm of only one of the fusion components, which was randomly or non-randomly inherited. Changes in the structure of the nuclear and organellar genomes and different segregations of organelles in hybrid forms modify their mutual interactions and lead to epigenetic changes, resulting in the silencing of certain genes.

The analysis of the genome composition of *Solanum* ×*michoacanum* (+) *Solanum tuberosum* somatic hybrids was supplemented with the analysis of the degree of DNA methylation (Smyda-Dajmund et al., 2021). Quantitative and qualitative analyses of cytosine methylation in the genomic DNA of *Solanum* ×*michoacanum* (+) *Solanum tuberosum* indicated that somatic hybridization altered the level of cytosine methylation in potato somatic hybrids (Smyda-Dajmund et al., 2021). The degree of DNA methylation was increased in somatic hybrids compared with that in their parents, which may potentially affect the expression of desired trait. Comprehensive analyses of the nuclear and cytoplasmic genomes of many *Solanum* ×*michoacanum* (+) *Solanum tuberosum* somatic hybrids and autofusants, including the degree of cytosine methylation of their genomic DNA, as well as studies on the generative crosses of fusion products with cultivated potatoes, can provide novel information on fusion products and their use.

4.2. Somatic Hybridization of Other Crops and Ornamental Plants

In addition to potato, regeneration of interspecific hybrid plants following protoplast fusion has been achieved for tomato (Solanum lycopersicum L.) and gentians. In the case of tomato, somatic hybridization was aimed at utilizing the considerable variation in Solanum lycopersicoides Dun. to obtain plant materials that can be used in breeding. Experiments with PEG-mediated fusion between mesophyll protoplasts of Solanum lycopersicum (2n = 2x = 24) and cell suspension protoplasts of Solanum *lycopersicoides* (2n = 2x = 24) were conducted at the Department of Plant Genetics, Breeding and Biotechnology, Warsaw Agricultural University (SGGW). Of note, a transgenic line of Solanum lycopersicum, obtained after transformation with Agrobacterium tumefaciens carrying the neomycin phosphotransferase (nptII) and thaumatin genes, was used as the fusion partner, which enabled the development of a new system of hybrid selection on kanamycin-supplemented medium. Of the 50 calli, shoots were regenerated from two. These regenerants were slow-growing and possessed small, strongly wrinkled leaves and thick roots; however, they harbored transgenes derived from Solanum lycopersicum, as shown by Southern blot hybridization and PCR analyses. The work was the first in Poland that used GISH to describe the chromosomal composition of somatic hybrids (Kulawiec et al., 2003).

In the case of gentians, somatic hybrids representing different nucleocytoplasmic combinations could be used as new ornamental varieties and valuable sources of secondary metabolites (Tomiczak et al., 2015). Electrofusion of mesophyll and cell-suspension protoplasts of diploid *Gentiana kurroo* Royle (2n = 2x = 26), tetraploid Gentiana cruciata L. (2n = 2x = 52), and another tetraploid Gentiana *tibetica* King (2n = 2x = 52) was conducted at the Polish Academy of Sciences Botanical Garden – Center for Biological Diversity Conservation (PAS BG-CBDC) in Powsin. These experiments led to the regeneration of the first somatic hybrids within the genus Gentiana in the world, between Gentiana kurroo and Gentiana cruciata L. as well as between Gentiana cruciata and Gentiana tibetica King (Tomiczak et al., 2015). The genome composition of hybrids from both combinations and their genetic similarity to the parental species were evaluated using amplified fragment length polymorphism (AFLP) and inter-simple sequence repeat (ISSR) markers, and chloroplast inheritance was established using cleaved amplified polymorphic sequences (CAPS) markers, developed intentionally for these studies. Repeated flow cytometry analyses provided the evidence of genetic instability and gradual elimination of nuclear DNA in the highly polyploid Gentiana kurroo (+) Gentiana cruciata hybrids (Tomiczak et al., 2017) but no significant

decrease or increase in the total DNA content of hybrids between *Gentiana cruciata* and *Gentiana tibetica* (Tomiczak, 2020). Moreover, the first report on the use of FISH and GISH in gentians has been published recently (Tomiczak, 2020).

5. Conclusions and Future Prospects

Genetic recombination and selection are at the core of plant breeding. Since long, development of methods that may lead to specific and targeted genetic modifications of plants has been a desirable goal in fundamental and applied research worldwide and in Poland. Thanks to the use of biotechnology, specifically in vitro cultures, and their combination with interspecific hybridization, the genetic variability of many plant species could be enhanced and, in particular, their cultivated forms could be enriched with valuable traits from wild species. Polish research on wide hybridization complemented by in vitro pollination and/or embryo rescue techniques has revealed the following:

- Fertilization barriers can be overcome to generate intergeneric hybrids between *Salix* and *Populus* species. An in vitro system enabling the production of hybrids between willows and poplars with the characteristics of both parents is of great importance for increasing biomass production. Recent studies have opened new avenues for improving other traits of trees, such as pathogen resistance, inherited from one parent (Bagniewska-Zadworna et al., 2011).
- *Brassica napus* hybrid plants can be obtained by crossing *Brassica oleracea* and *Brassica rapa*. The resynthesized "genetically new" *Brassica napus* is strategically important for practical breeding, because it expands the genetic pool of this plant (Szała et al., 2019). Interspecific hybridization and use of relatives for crop improvement in the agriculturally significant *Brassica* genus may be implemented with the support of gene banks and information resources (Katche et al., 2019).
- Interspecific hybridization is an efficient way to introgress desirable traits, including relevant agronomic quality characteristics, in oilseed rape.
- The application of embryo rescue allows for increasing the number of interspecific hybrids obtained after crossing *Allium cepa* with *Allium fistulosum*, *Allium roylei*, and *Allium galanthum* and offers prospects for the transfer of resistance to many diseases and pests as well as CMS into cultivated onions.

Contrary to the research on wide hybridization, protoplast fusion in Poland is of little commercial interest. Somatic hybridization was described as "theoretically elegant but technically demanding" (Simmonds & Smartt, 1999), often requiring an incommensurable amount of work and cost relative to the actual achievements. These limitations are primarily due to the highly random nature of these techniques. In fact, despite many investigations, obtained somatic hybrids hardly ever have direct breeding value because of their high genetic instability, low fertility, or lack of expression of desirable traits. Thus, interest in this technique has waned. However, somatic hybrids still constitute a unique model system for studying the interaction of two distant genomes in the same individual and the processes of stabilization of allopolyploid genomes (Arcioni & Pupilli, 2003). Furthermore, somatic fusion may support conventional breeding methods, because it is more efficient than genetic transformation for transferring polygenically inherited traits and those conferred by organellar genomes.

References

- Adamus, A. (2004). Embryo-rescue for production of Allium cepa and Allium fistulosum interspecific hybrids. In M. G. Fári & I. Holb (Eds.), 5th International Symposium on In Vitro Culture and Horticultural Breeding "Biotechnology as Theory and Practice in Horticulture," September 12–17, 2004, Debrecen, Hungary (p. 235). Published by the Organizers.
- Adamus, A., & Samek, L. (2007). Żywotność pyłku i zaburzenia w jego tworzeniu u mieszańców F₁ Allium cepa × A. fistulosum [The viability of pollen and the defects in its formation in Allium cepa × A. fistulosum F₁ hybrids]. In P. Nowaczyk (Ed.), Naturalna i indukowana zmienność w genetycznym doskonaleniu roślin ogrodniczych [Spontaneous and induced variation for the genetic improvement of horticultural

crops] (pp. 7–11). Wydawnictwo Uczelniane Uniwersytetu Technologiczno-Przyrodniczego w Bydgoszczy.

- Alexander, M. P. (1969). Differential staining of aborted and nonaborted pollen. *Stain Technology*, 44, 117–122. https://doi.org/10.3109/10520296909063335
- Arcioni, S., & Pupilli, F. (2003). Somatic hybridization. In B. B. T. Thomas (Ed.), *Encyclopedia of applied plant sciences* (pp. 1423–1431). Academic Press. https://doi.org/10.1016/B0-12-227050-9/00184-8
- Bagniewska-Zadworna, A., Zenkteler, M., Zenkteler, E., Wojciechowicz, M. K., Barakat, A. B., & Carlson, J. E. (2011). A successful application of the embryo rescue technique as a model for studying crosses between *Salix viminalis* and *Populus* species. *Australian Journal of Botany*, 59(4), 382–392. https://doi.org/10.1071/BT10270
- Bołtowicz, D., Szczerbakowa, A., & Wielgat, B. (2005). RAPD analysis of the interspecific somatic hybrids Solanum bulbocastanum (+) S. tuberosum. Cellular and Molecular Biology Letters, 10, 151–162.
- Carlson, P. S., Smith, H. H., & Dearing, R. D. (1972). Parasexual interspecific plant hybridization. Proceedings of the National Academy of Sciences of the United States of America, 69(8), 2292–2294. https://doi.org/10.1073/pnas.69.8.2292
- Cegielska-Taras, T., Szała, L., Matuszczak, M., Babula-Skowrońska, D., Mikołajczyk, K., Popławska, W., Sosnowska, K., Hernacki, B., Olejnik, A., & Bartkowiak-Broda, I. (2015). Doubled haploid as a material for biotechnological manipulation and a modern tool for breeding of oilseed rape (*Brassica napus* L.). *BioTechnologia*, 96(1), 7–18. https://doi.org/10.5114/bta.2015.54169
- Cegielska-Taras, T., Tykarska, T., Szała, L., Kuraś, M., & Krzymański, J. (2002). Direct plant development from microspore-derived embryos of winter oilseed rape *Brassica napus* L. ssp. *oleifera* (DC) Metzger. *Euphytica*, *124*(3), 341–347. https://doi.org/10.1023/A:1015785717106
- Chen, L., Guo, X., Xie, C., He, L., Cai, X., Tian, L., Song, B., & Liu, J. (2013). Nuclear and cytoplasmic genome components of *Solanum tuberosum* + *S. chacoense* somatic hybrids and three SSR alleles related to bacterial wilt resistance. *Theoretical and Applied Genetics*, 126, 1861–1872. https://doi.org/10.1007/s00122-013-2098-5
- Chuda, A., & Adamus, A. (2005). *Allium cepa* × *Allium roylei* hybrids Production and identification. *Allium Improvement Newsletter*, *15*, 49–51.
- Chuda, A., & Adamus, A. (2007). Charakterystyka organów generatywnych Allium cepa i Allium roylei oraz ich mieszańców [Characteristic of reproductive organs of Allium cepa, Allium roylei, and their hybrids]. In P. Nowaczyk (Ed.), Naturalna i indukowana zmienność w genetycznym doskonaleniu roślin ogrodniczych [Spontaneous and induced variation for the genetic improvement of horticultural crops] (pp. 25–31). Wydawnictwo Uczelniane Uniwersytetu Technologiczno-Przyrodniczego w Bydgoszczy.
- Chuda, A., & Adamus, A. (2009). Aspects of interspecific hybridization within edible Alliaceae. *Acta Physiologiae Plantarum*, *31*, 223–227. https://doi.org/10.1007/s11738-008-0236-5
- Chuda, A., & Adamus, A. (2012). Hybridization and molecular characterization of F₁ *Allium cepa* × *Allium roylei* plants. *Acta Biologica Cracoviensia, Series Botanica*, 54(2), 25–31. https://doi.org/10.2478/v10182-012-0016-9
- Chuda, A., Grzebelus, D., & Adamus, A. (2006). Efektywność otrzymywania mieszańców międzygatunkowych cebuli i ich identyfikacja [Effectiveness of obtaining interspecific hybrids of onion and their identification]. In W. Sodkiewicz, T. Sodkiewicz, & M. Surma (Eds.), *Mieszańce oddalone roślin uprawnych* [Distant hybrids of crop plants] (pp. 115–119). PAGEN Centre of Excellence in Plant Agrobiology and Molecular Genetics.
- Chuda, A., Grzebelus, E., & Adamus, A. (2012). Experiments of backcrossing of interspecific F₁ *A. cepa* × *A. roylei* hybrids with *Allium cepa*. *Acta Horticulturae*, 969, 113–116. https://doi.org/10.17660/ActaHortic.2012.969.13
- Chuda, A., Kłosowska, K., & Adamus, A. (2015). Morphological, cytological and embryological characterization of F₁ A. cepa × A. roylei hybrids. Acta Biologica Cracoviensia, Series Botanica, 57(2), 98–105. https://doi.org/10.1515/abcsb-2015-0025
- Davey, M. (2017). Somatic hybridization. In B. Thomas, B. G. Murray, & D. J. B. T. Murphy (Eds.), *Encyclopedia of applied plant sciences* (2nd ed., pp. 480–486). Academic Press. https://doi.org/10.1016/B978-0-12-394807-6.00151-9
- Dhooghe, E., Reheul, D., & Van Labeke, M. C. (2021). Overcoming pre-fertilization barriers in intertribal crosses between *Anemone coronaria* L. and *Ranunculus asiaticus* L. *Horticulturae*, *7*, Article 529. https://doi.org/10.3390/horticulturae7120529
- Fry, W. E. (2008). *Phytophthora infestans*: The plant (and *R* gene) destroyer. *Molecular Plant Pathology*, 9, 385–402. https://doi.org/10.1111/j.1364-3703.2007.00465.x

- Gavrilenko, T., Larkka, J., Pehu, E., & Rokka, V. M. (2002). Identification of mitotic chromosomes of tuberous and non-tuberous *Solanum* species (*Solanum tuberosum* and *Solanum brevidens*) by GISH in their interspecific hybrid. *Genome*, 45, 442–449. https://doi.org/10.1139/g01-136
- Havey, M. J. (1997). On the origin and distribution of normal cytoplasm of onion. Genetic Resources and Crop Evolution, 44, 307–313. https://doi.org/10.1023/A:1008680713032

Hawkes, J. G. (1990). The potato, evolution, biodiversity, and genetic resources. Belhaven Press.

Helgeson, J. P., Pohlman, D., Austin, S., Haberlach, G. T., Wielgus, S. M., Ronis, D., Zambolim, L., Tooley, P., McGrath, J. M., James, R. V., & Stevenson, W. R. (1998). Somatic hybrids between *Solanum bulbocastanum* and potato: A new source of resistance to late blight. *Theoretical and Applied Genetics*, 96, 738–742. https://doi.org/10.1007/s001220050796

Iovene, M., Savarese, S., Cardi, T., Frusciante, L., Scotti, N., Simon, P. W., & Carputo, D. (2007). Nuclear and cytoplasmic genome composition of *Solanum bulbocastanum* (+) *S. tuberosum* somatic hybrids. *Genome*, 50, 443–450. https://doi.org/10.1139/G07-024

- Jakuczun, H., & Wasilewicz-Flis, I. (2004). New sources of potato resistance to *Phytophthora infestans* at the diploid level. *Plant Breeding and Seed Science*, 50, 137–145.
- Katche, E., Quezada-Martinez, D., Katche, E. I., Vasquez-Teuber, P., & Mason, A. S. (2019). Interspecific hybridization for *Brassica* crop improvement. *Crop Breeding Genetics and Genomics*, 1(1), Article e190007. https://doi.org/10.20900/cbgg20190007
- Khrustaleva, L. I., & Kik, C. (1998). Cytogenetical studies in the bridge cross Allium cepa × (A. fistulosum × A. roylei). Theoretical and Applied Genetics, 96, 8–14. https://doi.org/10.1007/s001220050702
- Khrustaleva, L. I., & Kik, C. (2000). Introgression of *Allium fistulosum* into *A. cepa* mediated by *A. roylei. Theoretical and Applied Genetics*, 100, 17–26. https://doi.org/10.1007/s001220050003
- Kiełkowska, A. (2012). Meiotic irregularities in interspecific crosses within edible alliums. In A. Swan (Ed.), *Meiosis – Molecular mechanisms and cytogenetic diversity* (pp. 349–366). InTech Open Access Publisher. https://doi.org/10.5772/30029
- Kiełkowska, A., & Adamus, A. (2010). Ocena morfologiczna, cytologiczna i molekularna międzygatunkowych mieszańców F₁ A. galanthum × A. cepa [Morphological, cytological and molecular evaluation of interspecific F₁ (A. galanthum × A. cepa) hybrids]. Biotechnologia, 2(89), 146–155.
- Kik, C. (2002). Exploitation of wild relatives for the breeding of cultivated Allium species. In H. D. Rabinowitch & L. Currah (Eds.), Allium crop science: Recent advances (pp. 81–100). CABI Publishing. https://doi.org/10.1079/9780851995106.0081
- Kulawiec, M., Tagashira, N., Pląder, W., Bartoszewski, G., Kuć, D., Śnieżko, R., & Malepszy, S. (2003). Chromosome number variation in somatic hybrids between transgenic tomato (*Lycopersicon esculentum*) and *Solanum lycopersicoides*. *Journal of Applied Genetics*, 44(4), 431–447.
- Menke, U., Schilde-Rentscheler, L., Ruoss, B., Zanke, C., Hemleben, V., & Ninnemann, H. (1996). Somatic hybrids between the cultivated potato Solanum tuberosum L. and the 1EBN wild species Solanum pinnatisectum Dun.: Morphological and molecular characterization. Theoretical and Applied Genetics, 92, 617–626. https://doi.org/10.1007/BF00224566
- Niemann, J., Bocianowski, J., Stuper-Szablewska, K., & Wojciechowski, T. (2020). New interspecific *Brassica* hybrids with high levels of heterosis for fatty acids composition. *Agriculture*, *10*(6), Article 221. https://doi.org/10.3390/agriculture10060221
- Niemann, J., Bocianowski, J., & Wojciechowski, A. (2018). Effects of genotype and environment on seed quality traits variability in interspecific cross-derived *Brassica* lines. *Euphytica*, 214, Article 193. https://doi.org/10.1007/s10681-018-2270-8
- Niemann, J., Kaczmarek, J., Książczyk, T., Wojciechowski, A., & Jędryczka, M. (2017). Chinese cabbage (*Brassica rapa* ssp. *pekinensis*) – A valuable source of resistance to clubroot (*Plasmodiophora brassicae*). European Journal of Plant Pathology, 147, 181–198. https://doi.org/10.1007/s10658-016-0991-x
- Niemann, J., Olender, M., Weigt, D., Tomkowiak, A., & Nawracała, J. (2019). Integration of cytological and molecular analysis to confirm a hybridity in F₁ *Brassica* progeny. *Pakistan Journal of Botany*, 51, 493–498. https://doi.org/10.30848/PJB2019-2(28)
- Niemann, J., Olender, M., Wojciechowski, A., & Tomkowiak, A. (2015). Interspecific hybridization between *Brassica napus* and *Brassica rapa* ssp. *chinensis* genotypes through embryo rescue and their evaluation for crossability. *BioTechnologia*, 96(2), 184–191. https://doi.org/10.5114/bta.2015.54204
- Niemann, J., Szwarc, J., Bocianowski, J., Weigt, D., & Mrówczyński, M. (2020). In-field screening for host plant resistance to *Delia radicum* and *Brevicoryne brassicae* within selected rapeseed cultivars and new interspecific hybrids. *Open Life Sciences*, 15, 711–720. https://doi.org/10.1515/biol-2020-0074

- Niemann, J., Wojciechowski, A., & Janowicz, J. (2012). Broadening the variability of quality traits in rapeseed through interspecific hybridization with an application of immature embryo culture. *BioTechnologia*, 93(2), 109–115. https://doi.org/10.5114/bta.2012.46575
- Orczyk, W., Przetakiewicz, J., & Nadolska-Orczyk, A. (2003). Somatic hybrids of *Solanum tuberosum* – Application to genetics and breeding. *Plant Cell, Tissue and Organ Culture*, 74, 1–13. https://doi.org/10.1023/A:1023396405655
- Pindel, A., Wiszniewska, A., & Piwowarczyk, B. (2012). Professor E. Pojnar's pioneer studies on isolated protoplasts, their continuation and development. In memory of Professor Edward Pojnar (1919–2011). *BioTechnologia*, 93(2), 81–86. https://doi.org/10.5114/bta.2012.46571
- Polgar, Z., Wielgus, A. M., Horvath, S., & Helgeson, J. P. (1999). DNA analysis of potato + Solanum brevidens somatic hybrid lines. Euphytica, 105, 103–107. https://doi.org/10.1023/A:1003451327553
- Przetakiewicz, J., Nadolska-Orczyk, A., Kuć, D., & Orczyk, W. (2007). Tetraploid somatic hybrids of potato (*Solanum tuberosum* L.) obtained from diploid breeding lines. *Cellular* & Molecular Biology Letters, 12, 253–267. https://doi.org/10.2478/s11658-006-0068-5
- Rakosy-Tican, E., Ramona, T., Nachtigall, M., Molnar, I., & Denes, R. E. (2015). The recipient potato cultivar influences the genetic makeup of the somatic hybrids between five potato cultivars and one cloned accession of sexually incompatible species *Solanum bulbocastanum* Dun. *Plant Cell, Tissue and Organ Culture, 122*, 395–407. https://doi.org/10.1007/s11240-015-0777-4
- Simmonds, N., & Smartt, J. (1999). Principles of crop improvement (2nd ed.). Wiley-Blackwell.
- Smyda, P., Jakuczun, H., Dębski, K., Śliwka, J., Thieme, R., Nachtigall, M., Wasilewicz-Flis, I., & Zimnoch-Guzowska, E. (2013). Development of somatic hybrids S. × michoacanum Bitter. (Rydb.) (+) S. tuberosum L. and autofused 4x S. × michoacanum plants as potential sources of late blight resistance for potato breeding. Plant Cell Reports, 32, 1231–1241. https://doi.org/10.1007/s00299-013-1422-5
- Smyda-Dajmund, P., Śliwka, J., Villano, C., Janiszewska, M., Aversano, R., Bednarek, P. T., Carputo, D., & Zimnoch-Guzowska, E. (2021). Analysis of cytosine methylation in genomic DNA of Solanum × michoacanum (+) S. tuberosum somatic hybrids. Agronomy, 11(5), Article 845. https://doi.org/10.3390/agronomy11050845
- Smyda-Dajmund, P., Śliwka, J., Wasilewicz-Flis, I., Jakuczun, H., & Zimnoch-Guzowska, E. (2016). Genetic composition of interspecific potato somatic hybrids and autofused 4x plants evaluated by DArT and cytoplasmic DNA markers. *Plant Cell Reports*, 35, 1345–1358. https://doi.org/10.1007/s00299-016-1966-2
- Smyda-Dajmund, P., Śliwka, J., Wasilewicz-Flis, I., Jakuczun, H., & Zimnoch-Guzowska, E. (2017). BC₁ and F₁ progeny from *Solanum × michoacanum* (+) *S. tuberosum* somatic hybrids, autofused 4*x S. michoacanum* and cultivated potato. *American Journal of Potato Research*, 94, 323–333. https://doi.org/10.1007/s12230-017-9568-2
- Sosnowska, K., & Cegielska-Taras, T. (2014). Application of in vitro pollination of opened ovaries to obtain *Brassica oleracea* L. × *B. rapa* L. hybrids. *In Vitro Cellular and Developmental Biology – Plant*, 50, 257–262. https://doi.org/10.1007/s11627-013-9587-8
- Sosnowska, K., Cegielska-Taras, T., Liersch, A., Karłowski, W., Bocianowski, J., Szała, L., Mikołajczyk, K., & Popławska, W. (2017). Genetic relationships among resynthesized, semi-resynthesized and natural *Brassica napus* genotypes. *Euphytica*, 213(9), Article 212. https://doi.org/10.1007/s10681-017-2000-7
- Sosnowska, K., Majka, M., Majka, J., Bocianowski, J., Kasprowicz, M., Książczyk, T., Szała, L., & Cegielska-Taras, T. (2020). Chromosome instabilities in resynthesized *Brassica napus* revealed by FISH. *Journal of Applied Genetics*, 61, 323–335. https://doi.org/10.1007/s13353-020-00557-5
- Sosnowska, K., Szała, L., Olejnik, A., & Cegielska-Taras, T. (2010). Preliminary study on resynthesis of winter oilseed rape (*Brassica napus* L.). *Rośliny Oleiste Oilseed Crops*, 31(2), 257–265.
- Szała, L., Kaczmarek, Z., Popławska, W., Liersch, A., Wójtowicz, M., Matuszczak, M., Biliński, Z. R., Sosnowska, K., Stefanowicz, M., & Cegielska-Taras, T. (2019). Estimation of seed yield in oilseed rape to identify the potential of semi-resynthesized parents for the development of new hybrid cultivars. *PLoS One*, *14*(4), Article e0215661. https://doi.org/10.1371/journal.pone.0215661
- Szała, L., Sosnowska, K., & Cegielska-Taras, T. (2020). Induced chromosome doubling in microspores and regenerated haploid plants of *Brassica napus*. Acta Biologica Cracoviensia, Series Botanica, 62(1), 23–31. https://doi.org/10.24425/abcsb.2019.127750
- Szała, L., Sosnowska, K., Popławska, W., Liersch, A., Olejnik, A., Kozłowska, K., Bocianowski, J., & Cegielska-Taras, T. (2016). Development of new restorer lines for CMS ogura

system with the use of resynthesized oilseed rape (*Brassica napus* L.). *Breeding Science*, 4, 516–521. https://doi.org/10.1270/jsbbs.15042

- Szczerbakowa, A., Bołtowicz, D., Lebecka, R., Radomski, P., & Wielgat, B. (2005). Characteristic of the interspecific somatic hybrids Solanum pinnatisectum (+) S. tuberosum H-8105. Acta Physiologiae Plantarum, 27, 317–325. https://doi.org/10.1007/s11738-005-0002-x
- Szczerbakowa, A., Bołtowicz, D., & Wielgat, B. (2003). Interspecific somatic hybrids Solanum bulbocastanum (+) S. tuberosum H-8105. Acta Physiologiae Plantarum, 25, 365–373. https://doi.org/10.1007/s11738-003-0018-z
- Szczerbakowa, A., Maciejewska, U., Zimnoch-Guzowska, E., & Wielgat, B. (2003). Somatic hybrids Solanum nigrum (+) S. tuberosum: Morphological assessment and verification of hybridity. Plant Cell Reports, 21, 577–584. https://doi.org/10.1007/s00299-002-0555-8
- Szczerbakowa, A., Tarwacka, J., Oskiera, M., Jakuczun, H., & Wielgat, B. (2010). Somatic hybridization between the diploids of S. × *michoacanum* and S. *tuberosum. Acta Physiologiae Plantarum*, 32, 867–873. https://doi.org/10.1007/s11738-010-0472-3
- Ślusarkiewicz-Jarzina, A., & Zenkteler, M. (1983). Development of hybrid plants from ovules of *Nicotiana tabacum* pollinated in vitro with pollen grains of *Nicotiana knightiana*. *Experientia*, 39, 1399–1400. https://doi.org/10.1007/BF01990125
- Tapingkae, T., Zulkarnain, Z., Kawaguchi, M., Ikeda, T., & Taji, A. (2012). Somatic (asexual) procedures (haploids, protoplasts, cell selection) and their applications. In A. Altman & P. M. Hasegawa (Eds.), *Plant biotechnology and agriculture. Prospects for the 21st century* (pp. 141–162). Academic Press. https://doi.org/10.1016/B978-0-12-381466-1.00010-9
- Tarwacka, J., Polkowska-Kowalczyk, L., Kolano, B., Śliwka, J., & Wielgat, B. (2013). Interspecific somatic hybrids Solanum villosum (+) S. tuberosum, resistant to Phytophthora infestans. Journal of Plant Physiology, 170, 1541–1548. https://doi.org/10.1016/j.jplph.2013.06.013
- Thieme, R., Darsow, U., Rakosy-Tican, L., Kang, Z., Gavrilenko, T., Antonova, O., Heimbach, U., & Thieme, T. (2004). Use of somatic hybridization to transfer resistance to late blight and potato virus Y (PVY) into cultivated potato. *Plant Breeding and Seed Science*, 50, 113–118.
- Thieme, R., Rakosy-Tican, E., Gavrilenko, T., Antonova, O., Schubert, J., Nachtigall, M., Heimbach, U., & Thieme, T. (2008). Novel somatic hybrids (*Solanum tuberosum* L. + *Solanum tarnii*) and their fertile BC₁ progenies express extreme resistance to potato virus Y and late blight. *Theoretical and Applied Genetics*, 116, 691–700. https://doi.org/10.1007/s00122-007-0702-2
- Tiwari, J. K., Devi, S., Ali, N., Luthre, S. K., Kumar, V., Bhardwaj, V., Sigh, R. K., Rawat, S., & Chakrabarti, S. K. (2018). Progress in somatic hybridization research in potato during the past 40 years. *Plant, Cell, Tissue and Organ Culture, 132*, 225–238. https://doi.org/10.1007/s11240-017-1327-z
- Tomiczak, K. (2020). Molecular and cytogenetic description of somatic hybrids between *Gentiana cruciata* L. and *G. tibetica* King. *Journal of Applied Genetics*, 61(1), 13–24. https://doi.org/10.1007/s13353-019-00530-x
- Tomiczak, K., Mikuła, A., & Rybczyński, J. J. (2015). Protoplast culture and somatic cell hybridization of gentians. In J. J. Rybczyński, M. R. Davey, & A. Mikuła (Eds.), *The Gentianaceae – Volume 2: Biotechnology and applications* (pp. 163–185). Springer-Verlag. https://doi.org/10.1007/978-3-642-54102-5_7
- Tomiczak, K., Sliwinska, E., & Rybczyński, J. J. (2017). Protoplast fusion in the genus Gentiana: Genomic composition and genetic stability of somatic hybrids between Gentiana kurroo Royle and G. cruciata L. Plant Cell, Tissue and Organ Culture, 131(1), 1–14. https://doi.org/10.1007/s11240-017-1256-x
- Tonosaki, K., Osabe, K., Kawanabe, T., & Fujimoto, R. (2016). The importance of reproductive barriers and the effect of allopolyploidization on crop breeding. *Breeding Science*, 66, 333–349. https://doi.org/10.1270/jsbbs.15114
- van der Meer, Q. P., & de Vries, J. N. (1990). An interspecific cross between *Allium roylei* Stearn and *Allium cepa* L., and it backcross to *A. cepa. Euphytica*, 47, 29–31. https://doi.org/10.1007/BF00040359
- van der Valk, P., de Vries, S. E., Everink, J. T., Verstappen, F., & de Vries, J. N. (1991). Pre- and post-fertilization barriers to backcrossing the interspecific hybrid between *Allium fistulosum* L. and *A. cepa* L. with *A. cepa. Euphytica*, 53, 201–209. https://doi.org/10.1007/BF00023272
- van Heusden, A. W., van Ooijen, J. W., Vrielink, R., Verbeek, W. H. J., Wietsma, W. A., & Kik, C. (2000). A genetic map of an interspecific cross in *Allium* based on amplified fragment length polymorphism (AFLPTM) markers. *Theoretical and Applied Genetics*, 100, 118–126. https://doi.org/10.1007/s001220050017

- van Tuyl, J. M., & de Jeu, M. J. (1997). Methods for overcoming interspecific crossing barriers. In K. R. Shivanna & V. K. Sawhney (Eds.), *Pollen biotechnology for crop production and improvement* (pp. 273–292). Cambridge University Press. https://doi.org/10.1017/CBO9780511525469.015
- Visarada, K. B. R. S., & Venkateswaran, K. (2019). Wide hybridization. In C. Aruna, K. B. R. S. Visarada, B. V. Bhat, & V. A. Tonapi (Eds.), *Breeding sorghum for diverse end uses* (pp. 131–139). Woodhead Publishing.

https://doi.org/10.1016/B978-0-08-101879-8.00008-5

- Wojciechowski, A. (1985). Interspecific hybrids between *Brassica campestris* and *B. oleracea*. I. Effectiveness of crossing. Observations of pollen tube growth. The course of embryogenesis. *Genetica Polonica*, 26(4), 423–436.
- Zenkteler, M. (1967). Test-tube fertilization of ovules in *Melandrium album* Mill. with pollen grains of several species of the Caryophyllaceae family. *Experientia*, 23, 775–776. https://doi.org/10.1007/BF02154172
- Zenkteler, M. (1970). Test-tube fertilization of ovules in *Melandrium album* Mill. with pollen grains of *Datura stramonium* L. *Experientia*, *26*, 661–662. https://doi.org/10.1007/BF01898751
- Zenkteler, M. (1990). In-vitro fertilization of ovules of some species of Brassicaceae. *Plant Breeding*, *105*, 221–228. https://doi.org/10.1111/j.1439-0523.1990.tb01199.x
- Zenkteler, M. (1992). Wide hybridization in higher plants by applying the method of test tube pollination of ovules. In Y. Dattée (Ed.), *Reproductive biology and plant breeding* (pp. 205–214). Springer-Verlag. https://doi.org/10.1007/978-3-642-76998-6_20
- Zenkteler, M. (1995). Self and cross pollination of ovules in test tubes. In M. Terzi, R. Cella, &
 A. Falavigna (Eds.), *Current issues in plant molecular and cellular biology* (pp. 191–199).
 Kluwer Academic Publishers. https://doi.org/10.1007/978-94-011-0307-7_25
- Zenkteler, M. (2000). In vitro pollination of angiosperm ovules with gymnosperm pollen grains. *In Vitro Cellular & Developmental Biology – Plant*, 36(2), 125–127. https://doi.org/10.1007/s11627-000-0025-3
- Zenkteler, M., & Melchers, G. (1978). In vitro hybridization by sexual methods and by fusion of somatic protoplasts Experiments with Nicotiana tabacum × Petunia hybrida, N. tabacum × Hyoscyamus niger, H. niger × P. hybrida, Melandrium album × P. hybrida. Theoretical and Applied Genetics, 52, 81–90. https://doi.org/10.1007/BF00281321
- Zenkteler, M., Tegeder, M., & Schieder, O. (1998). Embryological studies of reciprocal crosses between Vicia faba and Vicia narbonensis. Acta Societatis Botanicorum Poloniae, 67, 37–43. https://doi.org/10.5586/asbp.1998.004
- Zenkteler, M., Wojciechowicz, M., Bagniewska-Zadworna, A., & Jeżowski, S. (2003). Preliminary results on studies of in vivo and in vitro sexual reproduction of *Salix viminalis* L. *Dendrobiology*, 50, 37–42.
- Zenkteler, M., Wojciechowicz, M., Bagniewska-Zadworna, A., Zenkteler, E., & Jeżowski, S. (2005). Intergeneric crossability studies on obtaining hybrids between *Salix viminalis* and four *Populus* species. In vivo and in vitro pollination of pistils and the formation of embryos and plantlets. *Trees*, 19, 638–643. https://doi.org/10.1007/s00468-005-0427-2
- Zenkteler, M., & Zenkteler, E. (2013). 65 years of in vitro culture in Poland. *Acta Societatis Botanicorum Poloniae*, 82, 183–192. https://doi.org/10.5586/asbp.2013.022
- Zimnoch-Guzowska, E., Lebecka, R., Kryszczuk, A., Maciejewska, U., Szczerbakowa, A., & Wielgat, B. (2003). Resistance to *Phytophthora infestans* in somatic hybrids of *Solanum nigrum* L. and diploid potato. *Theoretical and Applied Genetics*, 107, 43–48. https://doi.org/10.1007/s00122-003-1221-4
- Zulkarnain, Z., Tapingkae, T., & Taji, A. (2015). Applications of in vitro techniques in plant breeding. In J. M. Al-Khayri, S. M. Jain, & D. V. Johnson (Eds.), Advances in plant breeding strategies: Breeding, biotechnology and molecular tools (pp. 293–328). Springer. https://doi.org/10.1007/978-3-319-22521-0_10