THE GENUS MIMOSA WITH SPECIAL REFERENCE TOM. QUADRIVALVIS L. VAR. LEPTOCARPA (D.C.) EARNEDY, A NEW SPECIES RECORD FOR THE WEED FLORA IN MALAYSIA*)

BAKI, B. BAKAR, H. NOORMA WATI and M.A. HAJI MOHAMED

Botany Dept., University of Malaya, 59100 Kuala Lumpur, Malaysia

ABSTRACT

An exploratory floristic survey of the genus *Mimosa* was conducted in 1993 to ascertain species diversity and their spatial patterns of distribution in Peninsular Malaysia. A new species record of uncertain indigene, *M.. quadrivalvis* was recorded for the first time in restricted localities along the roadsides in Pekan Darat and Bertam, Seberang Perai, Gurun and Bedong in Kedah in addition to widely distributed and seemingly ubiquitous presence *of M. invisa* Mart. ex. Colla and *M. pudica* L. The latter two species were mostly found in open, disturbed and derelict habitats, agricultural areas and ex-mining lands. Both species exhibited largely contagious and overdispersed distribution patterns with positive peaks in pattern intensity values although regularity or underdispersed distribution patterns do manifest in certain localities. The giant mimosa, *M. pigra* inhabited in clustered thickets, large pockets of lands in the urban and sub-urban localities in the states of Penang, Perak, Kelantan, Kuala Lumpur and Negeri Sembilan. In other states, *M. pigra* was confined to a few localities in smaller patches. Except for *M. quadrivalvis*, the other species of *Mimosa* are serious weeds in the agricultural, recreational and residential and derelict areas. A key to the *Mimosa* species is constructed along with brief descriptions on their morphology and ecology.

Key words: Malaysia/Weed *ecology/Mimosa invisa/Mimosa pigra/Mimosa pudica/Mimosa quadrivalvis/* Weed distribution/Weed anatomy and morphology.

INTRODUCTION

The genus *Mimosa*, in the family Mimosaceae (syn. Leguminosae or Fabaceae) is large and cosmopolitan with 300-500 species worldwide (Holm *et al.* 1977; Nielsen 1981, 1983, 1992). The intricacy of this genus has made it a subject of continued research interest and taxonomic revisions (e.g. Ridley 1925; Corner 1952; Henderson 1959; Burkill 1966; Metcalfe & Chalk 1972; Nielsen 1992). According to Index Kewensis (1991), there are well over 1800 binomials *of Mimosa* worldwide with heavy concentrations in tropical America. In Malesia, there are three introduced and naturalised species. Recent studies by Nielsen (1992) gave extensive accounts of the genus

Paper presented at the Symposium on Biology and Management of Weeds and Fourth Tropical Weed Science Conference, 22 - 24 November 1994, Bogor, Indonesia 38

on the world scale. In Malaysia, the genus *Mimosa* is known for its weedy elements viz. *M. invisa*, *M. pigra* and *M. pudica* infesting large areas of agricultural, residential, recreational, roadsides and derelict areas and ex-mining lands. Ridley (1925) gave the first account of the family in the Malay Peninsula while Burkill (1966) described a brief history of the various species that has been introduced into the Malay Peninsula. Waterhouse (1993) enlisted the three weedy species of *Mimosa* with the 15 to 19 ratings among the 140 most important weed species as appropriate targets for biological control in Southeast Asia in general and in Malaysia in particular.

This paper reports briefly on the morphology and distribution patterns of *Mimosa* spp. with emphasis on *M. quadrivalvis* L. var. *leptocarpa* (DC.) Barneby.

MATERIALS AND METHODS

An exploratory floristic survey was conducted in 1993 in Peninsular Malaysia to ascertain species diversity and spatial distribution patterns of the genus *Mimosa*. For such purpose, samplings were made at random in selected vegetable gardens, derelict areas, immature rubber and oil palm estates, ex-mining lands and roadsides. In addition, the list count quadrat (1m x 1m) method of Kim & Woody (1983) was also used. In the case of *M. pigra*, the line transect method was used with quadrat size of 2m x 2m. Only adjacent and accessible areas close to the roads were sampled. A total of 72 quadrat samples for each species were obtained (Table 1). The spatial distribution date for each species were subjected to pattern analysis (Allinson 1981) with pattern intensity values used as indices to measure the departure from randomness. Detailed morphological comparisons were made between species.

Table 1. Plot size,number of transects and quadrats transects employed in pattern analysis of plant population of *Mimosa* species

Species	Plot size (m)	No. of transects	No. quadrat/transect
M. invisa	1 x 1	12	6
M. quadrivalvis	1 x 1	12	6
M. pigra	2 x 2	12	6
M. pudica	1 x 1	12	6

RESULTS AND DISCUSSION

Pattern of distribution

Figure 1 illustrates the extent of infestation of the four species of *Mimosa* in Peninsular Malaysia. Generally, heavy concentrations of *M. pigra* are found in ex-mining lands, ex-padi farms and derelict areas both in rural and urban localities in the states of Penang, Perak, Kelantan, Kuala Lumpur and Negeri Sembilan, often in clustered thickets and large pockets. *Mimosa invisa* and *M. pudica* are widely distributed and seemingly ubiquitous mostly in open, disturbed and derelict habitats, agricultural areas and ex-mining lands. The soils range from rather wet of the inseptisol, vertisol and entisol types or the relatively dry soils of the oxisol or ultisol types. Soil samples taken in areas where rampant infestations of *Mimosa* spp. occur registered pH values ranging from 4.0 - 5.0. *Mimosa invisa* and *M. pudica* are also found on the bris soil habitat in Terengganu, Pahang, Kelantan and Pantai Remis areas of Perak.

Clump sizes of adult populations vary considerably according to the species of Mimosa. In the case of M. pigra, it ranges from 1.0 m to 6 m in diameter while for M. pudica and M. invisa these were about 0.25 m - 2.0 m. Mimosa quadrivalvis has a relatively smaller clump size of about 0.2 - 1.0 m (Table 2). Genet populations range from 0.2 - 1.0 plant/m 2 for M. pigra; 0.5 - 4.0 plants/m 2 (M. invisa and M. pudica) to 1.0 - 5.02 plants/m 2 for M. quadrivalvis, thereby emphasizing different morphology and growth habits of the different species of Mimosa (Table 2).

Table 2. Clump size and genet population density of Mimosa spp. in Peninsular Malaysia

Species	Clump size (m)	Genet population density (per m ²)
M. invisa	0.25 - 2.0	0.5 - 4.0
M. quadrivalvis	0.20-1.0	1.0-5.0
M. pigra	1.0 -6.0	0.2-1.0
M. pudica	0.25 - 2.0	0.5 - 4.0

The spatial distribution of the four species of *Mimosa* differed accordingly, showing *pattern* at different block sizes in different regions of survey. In the case of *M. pigra* population in the northern states of Penang, Perak and Kedah (Region a), *pattern* was observed with peak pattern intensity values at block size 12. Similar clusterings were observed among *M. pigra* populations in Malacca, Negeri Sembilan, Johore (Region c) and Kelantan (Region d). *Mimosa pigra* populations in the Federal Territory,

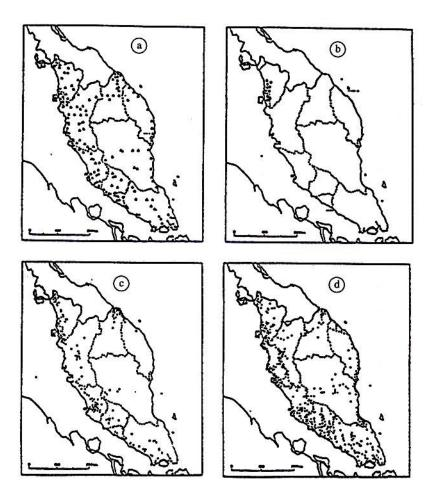


Figure 1. The distribution of (a) *Mimosa invisa*, (b) *M. quadrivalvis*, (c) *M. pigra*, and (d) *M. pudica* in Peninsular Malaysia. Each symbol represents at least one record within 5 m radius.

Selangor (Region b) and southern Perak showed *pattern* at block sizes 8 and 16. A tendency towards *regular* undispersed spatial distribution was observed among *M. pigra* populations in Region b at block size 1 (Figure 2a).

Individual genets among *M. invisa* population for all regions showed *regularity* for block sizes 1, 2 and 3. Contagious overdispersed individuals were observed at block size 6 for Region c and block size 8 for Regions a, b and d (Figure 2b).

Regularity in spatial distribution of individuals of *M. pudica* was recorded at block sizes 1, 2 and 3 for all Regions saved Region b. Positive peaks of pattern intensity values were recorded at block size 6 for Regions a, b and d and block sizes 6 and 16 for Region c (Figure 2c).

The spatial distribution of individual genets of *M. quadrivalvis* showed *pattern* at block size 6 but exhibited *regularity* at block sizes 1, 2 and 3 (Figure 2d).

No concrete arguments can be forwarded to explain the spatial heterogeneities exhibited by different populations of *Mimosa pigra*, *M. invisa*, *M. pudica and M. quadrivalvis*. Differential growth rates and differences in morphology among the species studied are too simple a notion to help illustrate such differences. Further analyses on the possible roles of environmental variables such as soil, pH, nutrient status, soil types, etc. in explaining the spatial heterogeneities and distribution patterns of the different *Mimosa* species are needed.

Morphology and Species Description

Morphological illustrations and habit of *M. quadrivalvis* are shown in Figures 3 -6. Comparative morphological traits and characteristics of the species are shown in Tables 3 and 4.

1. *Mimosa invisa* auct. non Mart, ex Colla: Backer & Bakh. f., Fl. Java 1 (1963) 561; Burkill, Diet. Econ. Prod. Mal. Penins. 2 (1966) 1498; Nielsen, Fl. Camb., Laos, Vietnam 19 (1983) 34, pi. 5: 1-7; Nielsen, Fl. Malesiana ser. 1, 2, 1 (1992) 184-185.

A procumbent perennial shrub, growing up to 3 m high. Stem conspicuously 4-angled, up to 4 m long, densely distributed with prickles. Leaves bipinnate, primary leaflets 4 to 9 pairs, leaflets opposite sessile 12 to 30 pairs, lanceolate, 6 to 12 mm long, 1.5 mm wide. Inflorescence a globular head, axillary, flowers pinkish violet, corolla 4-lobed with 8 pinkish violet exserted stamens. Fruit softly spiny, 3- to 4-seeded borne as clustered axillary, flattened pods, 1.0 to 3.5 cm long, 6 to 10 mm wide, splitting along the valves into 1-seeded segments when mature. Seeds flattened, ovate light brown, rather glossy, 2 to 3 mm long.

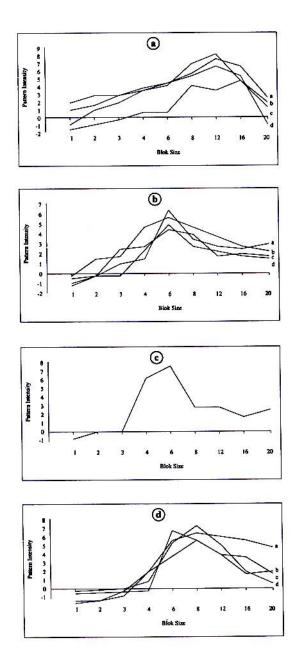


Figure 2. Pattern intensity values of spatial distribution of (a) *M. pigra*, (b) *M. invisa*, (c) *M. quadrivalvis*, and (d) *M. pudica* plants at different block sizes. Lower case letters on the curve denote regions of occurrence (see text for details).

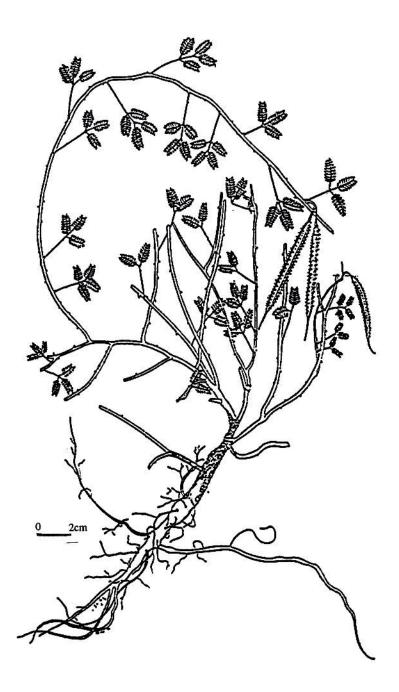


Figure 3. Mimosa quadrivalvis.

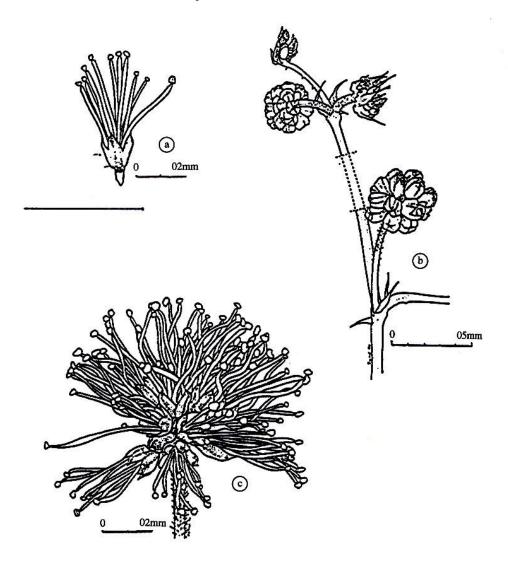


Figure 4. Mimosa quadrivdvis. (a) stamens, (b) axillary inflorescence, (c) opened flowers.

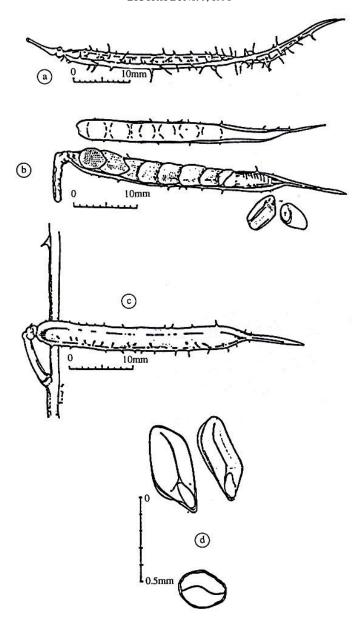


Figure 5. *Mimosa quadrivalvis*. (a) mature pod densely covered with long, fine prickles, (b) opened pod, (c) young pod, (d) seeds.

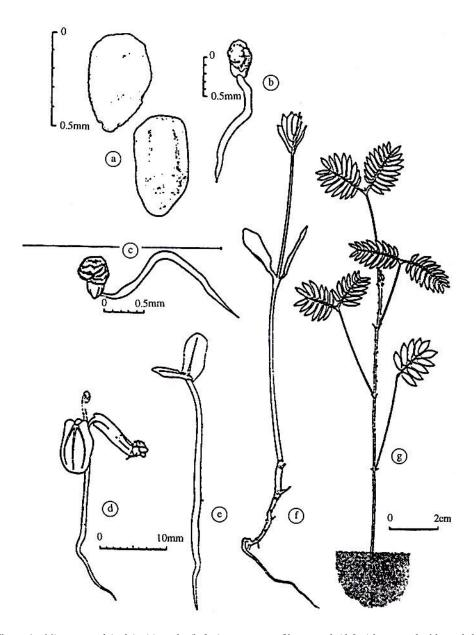


Figure 6. *Mimosa quadrivalvis*. (a) seeds, (b & c) emergence of hypocotyl, (d & e) hypocotyl with cotyledons, (f) emergence of once-pinnate, first true-leaf, (g) young plant.

BIOTROPIA No. 9, 1996

Table 3. Comparative morphological traits of four selected species of Mimosa

Morphological traits M. invisa Bipinnate, primary leaflets 4-9 pairs, leaflets 12-30 pairs, lanceolate, 6-12 mm long, 1-5 mm wide Conspicuously 4-angled, densely distributed with prickles Root Branching taproot, extending to 1- 2 m Howers In globular heads, axillary, pinkish violet, corolla 4-lobed, stamens 8, pinkish violet stamens 8, pinkish violet cm long, splitting into 1-seeded segments				
Pods	isa	M. quadrivalvis	M. pigra	M. pudica
rs Pods	leaflets 4-9 pairs, n long, 1-5 mm	Bipinnate, primary leaflets 1-2 pairs, leaflets 9-16 pairs, oblanceolate-oblong, pubescent, 2-8 mm long, 0.5-2 mm wide	Bipinnate, primary leaflets about 15 pairs, leaflets lanceolate	Bipinnate, primary leaflets 1-2 pairs, leaflets 12-25 pairs, oblong or linear, 9-12 mm long, 1.5 mm wide, margins hairy
g	igled, densely ckles	Angular but slightly rounded at younger age	Woody, sparsely distributed with prickles	Rounded, stiff, prickles scattered along internodes
ş	extending to 1-	Slightly woody, branched taproot	Branching taproot, extending 1-2 m	Slightly woody, branched taproot
	xillary, ıla 4-lobed, violet	In globular heads, axillary, pinkish stamens numerous, pinkish	In globular heads, axillary, pink or mauve, corolla 4-lobed, stamens 8, pink	In ovoid or globular heads, axillary, purplish pink, corolla 4- lobed, stamens 4, purplish pink
	+seeded, lary, 1.0-3.5 nto 1-seeded	Axillary flattened pods, covered with prickles, 4.0-9.5 cm long, apex sharply pointed, tapered to a point 1.0-1.5 cm long	Axillary flattened pods, densely hairy, 6.5-7.5 cm long, breaking into 1-seeded segment	Axillary flattened pods, oblong, 1- 2 cm long edge with prickles, breaking into 1-seeded segments
Seeds Flattened, ovate, light brown, glossy, 2-3 mm long	ght brown, g	Ovate to rhomboid, brownish- black, about 3 mm long	Flattened, oblong, brown or olive green, 4-6 mm long	Flattened with a finely granular surface, light brown, 2.5-3 mm long
Seedling First true leaf deeply divided into several opposite leaffets	ly divided into aflets	Emerge as a single stem carrying cotyledons and a once-pinnate, first rue-leaf	Emerge as a single stem carrying cotyledons and a deeply divided, once-pinnate, fust true-leaf	Emerge as single stem bearing cotyledons and the once-pinnate first true leaf

Table 4. Comparative selected characteristics of four selected species of Mimosa

Life-history characteristics M. inviso M. quadrivalvis M. quadrivalvis M. pigra M. pigra Habit procumbent/shrub procumbent creeping/shrub erect woody shrub procumbent creeping/shrub Habit shady tolerant to fully open, exposed, lateritic soils open, exposed; podsoilic, alluvial soils shady-exposed; lateritic soils shady-	2		Species	8	
shady tolerant to fully open, exposed, lateritic soils erect woody sirub procumbent/shrub procumbent creeping/shrub open, exposed; podsolic, exposed areas; many soil types alluvial soils alluvial soils perennial perennial perennial perennial perennial self-compatible se	Life-history characteristi		M. quadrivalvis	M. pigra	M. pudica
stady tolerant to fully open, exposed, lateritic soils exposed, podsolic, exposed areas; many soil types alluvial soils perennial perennial perennial flowers all year around ? flowers all year around self-compatible self-c	Habit	procumbent/shrub	procumbent creeping/shrub	erect woody shrub	procumbent creeping/shrub
perennial perennial perennial perennial flowers all year around flowers all year around flowers all year around self-compatible self-compatibl	Habitat	shady tolerant to fully exposed areas; many soil types	open, exposed, lateritic soils	open, exposed; podsolic, alluvial soils	shady-exposed, many soil types
flowers all year around ? flowers all year around self-compatible self-compatible self-compatible self-compatible self-compatible 1200 seeds/plant/yr ? 95 000 seeds/plant/yr aregies C-S S-R C-S S-R C-S seed decay seed decay ? predation, pathogens, density, seed decay seed decay	Life cycle	perennial	perennial?	perennial	perennial
rstern self-compatible self-compatible self-compatible self-compatible 1200 seeds/plant/yr 95 000 seeds/plant/	Phenology	flowers all year around	Ł	flowers all year around	flowers all year around
1200 seeds plantlyr ? 95 000 seeds plantlyr ttegies C-S S-R C-S con mortality predation, density, seed decay ? predation, pathogens, density, seed decay	Breeding system	self-compatible	self-compatible	self- compatible	self-compatible
C-S Predation, density, seed decay Predation, pathogens, density, seed decay	Pecundity	1200 seeds/plant/yr	ć	95 000 seeds/plant/yr	>700 seeds/plant/yr
predation, density, seed decay ? seed decay seed decay	Growth strategies	જ	S-R	స	C-S
	Major causes of mortality	predation, density, seed decay	ė.	predation, pathogens, density, seed decay	predation, pathogens, density, seed decay

C=competitive; S = stress tolerant; R = ruderal

2 Mimosa quadrivalvis L. var. leptocarpa (DC.) Barneby.

A straggling shrub. Mature stem angular, prickles sparsely distributed; younger stem slightly rounded. Leaves evenly bipinnate, primary leaflets 1 - 2 pairs, 0.5 - 1 cm apart from each other, leaflets opposite, 9-16 pairs, almost sessile, 2 - 8 mm long, 0.5 -2.0 mm wide, margin entire, pubescent, oblanceolate-oblong, both abaxial and adaxial surfaces sparsely distributed with glands and sparsely hairy but abaxial surface of outermost leaflet usually more hairy compared to abaxial surface of the inner leaflets. Secondary veins obscure, apex mucronate-truncate, base truncate. Secondary rachilla covered with short fine hairs, sparsely distributed. Inflorescence a globular head, axillary, 18-20 flowers per inflorescence. Stamen numerous, pinkish, 1.0 - 1.5 mm long, arranged in several rows forming a globular head. Bracts present, hairy. Fruits in axillary flattened pods, 1 - 3 in a group, usually the third one abortive, 4.0 - 9.5 cm long with prominent raised ridge along the edges, apex sharply pointed, tapered to a point 1.0 - 1.5 cm long, almost linear, moderately to densely covered with long, fine prickles, pedicel 0.8 - 1.1 cm long, hairy; mature fruits dehisce along sutures. Seed ovate to rhomboid in shape when dry, brownish-black, about 3 mm long.

3. *Mimosa pigra* L., Backer & Bakh. f., Fl. Java 1 (1963) 561; Nielsen, Fl. Camb. Laos, Vietnam 19 (1981) 34, pi. 5: 8-14; Nielsen, Fl. Malesiana ser. 1, 2,1 (1992) 185.

Mimosa sepiaria auct. non Benth.: Ridley, Fl. Mal. Pen. 1 (1922) 656, p.p.; Burkill, Diet. Econ. Prod. Mal. Pen. 2 (1966) 1499.

An erect, perennial woody shrub, growing up to 5 m high. Stem woody, up to 3 m long, sparsely distributed with prickles. Leaves bipinnate, primary leaflets about 15 pairs, leaflets sessile, lanceolate. Inflorescence a globular head, axillary, flowers pink or mauve, corolla 4-lobed with 8 pink stamens. Fruits densely hairy, 20- to 25-seeded axillary, borne as clustered flattened pods, 6.5 to 7.5 cm long, 7 to 10 mm wide, breaking into 1-seeded segments when mature. Seed brown or olive green, oblong, flattened, 4 to 6 mm long, 2 m wide.

4. *Mimosa pudica* L., Backer & Bakh. f., Fl. Java 1 (1963) 561; Nielsen, Fl. Camb. Laos Vietnam 19 (1981) 35, pi.; Nielsen, Fl. Malesiana ser. 1, 2, 1 (1992) 185-186.

A procumbent, perennial, creeping shrub growing up to 50 cm high. Stem rounded, stiff, up to 150 cm long, prickles scattered along the internodes. Leaves bipinnate, primary leaflets 1 to 2 pairs, leaflets opposite, 12 to 25 pairs, oblong or linear, 9 to 12 mm long, 1.5 mm wide, margins hairy. Inflorescence an ovoid or a globular head, borne on prickly axillary stalks, flowers purplish pink, corolla 4-lobed, stamens 4, purplish pink. Fruits oblong, flattened 1- to 5-seeded pod, 1 to 2 cm long, 3 to 6 mm wide, edge with prickles, borne in cluster on leaf axils, breaking into 1-seeded segments

when mature. Seeds light brown, flattened with a finely granular surface, 2.5 to 3 mm long.

Key to Mimosa species in Peninsular Malaysia

- 1. Primary leaflets 1-2 pairs
- 1. Primary leaflets more than 2 pairs

ACKNOWLEDGEMENTS

The authors are extremely thankful to Dr. G.P. Lewis of Kew Botanical Gardens, U.K. for identifying the species and Mr. Anuar Pandak and Mr. Zainal Mustafa for their technical assistance. Thanks are also due to Mr. Tan Lip Hong for typing the manuscript.

REFERENCES

ALLINSON, J.M. 1981. Numerical and experimental analysis of species relationships in grassland. PhD thesis, University of Wales.

BACKER, C.A. and R.C. BAKHUEEN VAN DEN BRINK. 1963. Flora of Java. Vol., 1. Rijksherbarium. Leyden. 547-565.

BIOTROPIA No. 9, 1996

BURKILL, I. H. 1966. A Dictionary of the Economic Products of the Malay Peninsula. 2nd ed. The Crown Agent for the Colonies, London.

CORNER, E.J.H. 1952. Wayside Trees of Malaya. 2nd ed. Govt. Print. Off. Singapore, p 413.

HENDERSON, M.R. 1959. Malayan Wild Flowers. Dicotyledons. Malayan Nature Society, p 100.

HOLM, L.G., D.L., PLUCKNETT, J.V. PANCHO and J.P. HERBERGER. 1977. The World's Worst Weeds. Distribution and Biology. Univ. Press of Hawaii, Honolulu.

INDEX KEWENSIS 1991. Oxford University Press.

KIM, S.C and K. WOODY. 1983. Comparison of some methodologies for vegetation analysis in transplanted rice. Korean Journal of Crop Science 28(3): 310-318.

METCALFE, C.R. and L. CHALK. 1972. Anatomy of the Dicotyledons. Vol. 1. Oxford, Clarendon Press, p 487.

NIELSEN, I. 1981-83. Flora of Cambodia, Laos and Vietnam, Vol. 19.

NIELSEN, I.C. 1992. Mimosaceae (Leguminosae - Mimosoideae). Flora Malesiana ser. 1, vol. 2, prt. 1.

RIDLEY, H.N. 1922. Flora of Malay Peninsula Vol. 1. Reeve and Co. London.

WATERHOUSE, D.F. 1993. The Major Arthropod Pests and Weeds of Agriculture in Southeast Asia: Distribution, Importance and Origin. ACIAR, Canberra. 141 p.