Business, Management and Economics Engineering



ISSN: 2669-2481 / eISSN: 2669-249X 2021 Volume 19 Issue 1: 49-69

https://doi.org/10.3846/bmee.2021.13362

THE MULTIPLE MEDIATION ROLES OF TRUST AND SATISFACTION IN THE EFFECT OF PERCEIVED CORPORATE SOCIAL RESPONSIBILITY ON LOYALTY

Abdullah USLU 1, Halil İbrahim ŞENGÜN 2*

¹Manavgat Tourism Faculty, Akdeniz University, Manavgat/Antalya, Turkey ²Faculty of Economics and Administrative Sciences, Dicle University, Diyarbakır, Turkey

Received 13 August 2020; accepted 08 January 2021

Abstract. *Purpose* – This study aims at investigating the effect of corporate social responsibility perceptions of local people living in Diyarbakır on bank loyalty in terms of banking services and the mediator roles of trust and satisfaction in this effect.

Research methodology – Cronbach's Alpha coefficients, reliability, convergent and discriminant validity and multicollinearity were examined before testing the hypotheses of the research. The validity of the measurement model for the variables that are included in the model was examined by the confirmatory factor analysis. Partial least squares path modelling was used to analyze the research model and hypotheses, and multiple mediation analysis was used to test the mediation effects. The collected data were analyzed by the software SPSS 22.0 and SmartPLS 3.3.0.

Findings – The research results exposed that the corporate social responsibility perceptions of bank customers have significant and positive effects on bank loyalty. Furthermore, satisfaction has had partial mediation effects on the relationship between CSR perception and loyalty.

Research limitations – The population covers individuals with regular wage or salary who live in Diyarbakır. The survey was conducted between October 1 and December 1, 2019, with convenience sampling technique and 400 questionnaires were collected.

Practical implications – When conducting CSR activities, businesses should emphasize that trust and satisfaction have an essential effect as well as loyalty.

Originality/Value – This study investigated the simultaneous multiple mediator effects of trust and satisfaction in the relationship between CSR and loyalty.

Keywords: corporate social responsibility, customer trust, customer satisfaction, customer loyalty, multiple mediation.

JEL Classification: M10, M14, M31.

*Corresponding author. E-mail: ibrahim.sengun@outlook.com

Copyright © 2021 The Author(s). Published by Vilnius Gediminas Technical University

Introduction

CSR is an essential issue for those seeking the recipe that today's businesses should implement and gain value in the eyes of customers. It is not easy to understand clearly whether the real intention of the companies is to take part in social projects or increase the sales volume.

Nevertheless, CSR activities should be participated and supported by stakeholders regardless of their intentions. Research on the history of CSR goes back to the 1930s when Berle and Means defended the need for more transparency and accountability for the business's stakeholders.

It can be stated that formal research on social responsibility was handled to a great extent in the 20th century; however, research in this area has increased especially in the last 50 years (Carroll, 1999).

Due to the information age we live in, the level of consciousness of consumers has significantly increased, which leads companies to take action as well. Thus, it has come to the conclusion that companies should gain a new motivation in their marketing efforts. The understanding of social marketing emerged, and the researchers emphasized that companies should not be indifferent to their social environment.

Creating plans and projects prioritizing rural development, taking steps to eliminate inequalities in education, ensuring the integration of disabled citizens with society, raising awareness of the people against infectious diseases and minimizing the social impacts of this disease to the extent possible, and many other social activities can be thought as the examples (Onaran et al., 2013).

Coronavirus (Covid-19), which spread via China in 2019, affected the world in a short time. As of July 2020, more than 10 million people were infected with this disease, and approximately 500000 of them died (Worldometer, 2020). The world is on alert against Coronavirus, a global epidemic. The vaccine development process is progressing rapidly. On the other side of the coin, positive outcomes of this outbreak can be seen. This virus has revealed the spirit of solidarity in people from many different nationalities. Businesses have not been silent despite this big event and have taken important steps for social responsibility. In this context, employers who took their employees on paid leave came to the agenda, and there were also businesses that used the factory band for equipment that should be used to fight disease free of charge. In addition, some sports clubs and businesses have taken steps to support the struggling healthcare workers.

In their study, Skvarciany and Jurevičienė (2017, p. 636) examined the effect of trust in internet banking and emphasized that the characteristics of the bank in Lithuania, risk perception of the customer in Latvia and characteristics of the bank, and the experience of cooperation with a bank of the respondents in Estonia are important in building trust. Besides, bank information in Lithuania, the website in Latvia, and the bank itself and trust in Estonia have been handled, and no findings have been found on the subject of satisfaction and loyalty.

Nejjari and Aamoum (2020) presented evidence on which ethics, trust and university image have an important and positive effect on student loyalty. It also proved the impact of ethics and shared values on university image. However, satisfaction was not covered in the study. Tambovceva et al. (2017), Latvia business representatives primarily consider CSR as a

corporate image provider. In addition, they are aware of the role of CSR in improving employee and customer satisfaction. Uhlig et al. (2020) concluded that the philanthropy dimension, one of the dimensions of CSR, has an effect on the intention to deal with socially responsible companies. Iglesias et al. (2018) showed that CSR affects customer loyalty both directly and indirectly through co-creation and customer trust, and concluded that co-creation has a direct effect on customer trust. In these studies, the issues of trust, satisfaction and loyalty are not sufficiently addressed. Therefore, in this study, it was tried closing this gap in the literature by looking at the role of trust and satisfaction in the relationship between CSR and loyalty.

This study investigated the effect of CSR perceptions of the people living in Diyarbakır regarding the banking service they received on their loyalty was examined. In addition, the effects of trust and satisfaction on this effect on loyalty have been investigated. In this context, data from 400 people were collected from people living in Diyarbakır according to the convenience sampling method.

In the study, first, a wide literature review was done on the subject. In the literature review, studies examining the relationships between CSR perception and customer loyalty were included. Then, the literature on customer trust and satisfaction was examined, and hypotheses were created accordingly. Next, the method section was started, and the model was created. Following the model, statistical analysis for the research was included, and the findings were interpreted. In the conclusion part, research-specific findings and recommendations were presented.

1. Literature review and research hypotheses

It is stated that the sustainability issue has three dimensions in general. These are environmental sustainability, economic sustainability and social sustainability. Although social sustainability is mentioned less than other dimensions, it actually has a very important place. Likewise, it covers vital issues such as humanitarian standards, equality, justice, community development, humanitarian support and assistance. Social sustainability overlaps with the goals of corporate social responsibility. It also addresses the welfare of humanity and society through the management of social resources (Govindan et al., 2020). Increased awareness of sustainability and CSR has increased the interest of human resources in efforts for a cleaner business (Amrutha & Geetha, 2020).

CSR has very long and different historical backgrounds. Indeed, CSR history can go back to the history of concern of society from business communities. In addition, official writings on social responsibility are largely a product of the 20th century, especially the last 50 years. It is possible to see the footsteps of CSR thought worldwide, mostly in developing countries. However, most of the official sources state that CSR practices are evident in the USA, where the literature is accumulated (Carroll, 1999). As a social structure, CSR is voluntary participation to fulfil its responsibilities toward the institutions' elements and solve some social problems (de Quevedo-Puente et al., 2007; Brammer & Pavelin, 2006; Cingöz & Akdoğan, 2012).

All these crises motivate companies to be more social and create social value. CSR activities enable many multinational companies to lead corporate strategies. For example, Unilever's Paul Polman claims that businesses can be a positive force for good in the world, and

this perspective is in the interest of all company stakeholders (van Doorn et al., 2017). Therefore, creating something useful for humanity does not only bring material gain to businesses but is also important for motivating the shareholders.

Having an important place in the development of the concept of CSR, Carroll examined social responsibility in four dimensions and defined the social responsibility of the companies as "the sum of the economic, legal, ethical and voluntary responsibility activities that the society expects from companies at a certain time" Carroll (1979). These responsibility activities are as follows:

Economic responsibilities: In the classical approach, economic responsibilities are accepted as the most important and fundamental responsibility of the business, both in the modern and postmodern periods. Economic responsibilities can be regarded as the most important existence causes of businesses, as they act with the motive of making a profit. It is not possible for a company that does not have any financial gain to survive (Torlak, 2007).

Legal Responsibilities: The legal responsibilities of companies cover issues such as compliance with the law, compliance with central and local regulations, being a law-abiding citizen and fulfilling the legal obligations of companies (Carrol, 1991).

Ethical Responsibilities: The enterprise should take precautions to minimize the potential harm to society and environment while performing its own goals and activities. In addition, to gain the trust of its stakeholders, it should determine the ethical performance conditions in all its activities and manage the process with this reference (Yakar & Özhan, 2017).

Discretionary Responsibilities: These responsibilities include acting in line with the charitable and generous expectations of society, supporting the arts, participating in volitional and charitable activities in their own regions, providing assistance to private and public educational institutions, and voluntarily supporting projects that contribute to the quality of life of the society (Carroll, 1991).

1.1. The link between corporate social responsibility and customer loyalty

The banking sector has a critical place in meeting the demand for funds to implement the increasing needs of individuals today. In this regard, the number of bank branches is increasing rapidly. In Turkey, the banking system, as of June 19, 2020, has 48 banks in operation; the number of domestic branches of these banks is 10079, and the number of branches abroad is 71 (The Banks Association of Turkey, 2020). When one looks at the activities of banks, it is seen that the environment they affect does not cover only bank owners, employees and customers but also they interact with many different institutions and organizations and can directly or indirectly affect the commercial activities of these institutions. Furthermore, in the postmodern period, all people on a global scale need to make bank transactions. It is not possible for such a huge sector to attract customers only with its financial instruments. Especially in parallel with the development of consumer awareness, the sensitivity of banks toward social responsibility has become more critical.

In the research carried out by Özmen (2009) on bank customers, the effect of various CSR activities on the overall brand image was examined. Accordingly, it was concluded that there is a relationship between the social responsibility activities related to the social environment, consumption and consumer, the environment, health, economic development, and

sports and cultural activities and the brand image and these activities have a positive effect on the brand image.

In their study, Doğan and Varinli (2010) examined the relationships between social responsibility understanding and corporate image of bank customers. According to the findings obtained from the study conducted with 537 participants, it was concluded that there is a relationship between the corporate image perceived by the customer, social responsibility activities and the brand image, and these activities affect the brand image positively.

In the study by Özgüven (2013), the impact of the concept of CSR on the banking sector was examined. According to this research, it was concluded that social responsibility activities positively affect the customers' trust in the bank and customer satisfaction. Accordingly, it also positively affected customer loyalty.

Respect for employees, philanthropic activities and respect for consumers, which constitute the perception of CSR, have had a significant impact on brand awareness, quality and brand loyalty, which are components of consumer-based brand equity (Koçoğlu, 2016).

Chen, Chang, and Lin (2012) have examined whether CSR impacts customer loyalty in their study on Taiwan airlines. Hence, it has been observed that CSR has an important and positive effect on the formation of behavioural and attitudinal commitment.

In a study on mobile telecommunication service, it was determined that CSR has a direct relationship with satisfaction and customer loyalty and satisfaction have a mediating effect (He & Li, 2011).

Köse (2015) concluded that the economic, ethical, legal and charitable sense of responsibility, which is one of the dimensions of CSR, is effective in creating customer loyalty and customer satisfaction. In addition, Chung, Yu, Choi, and Shin (2015) concluded that CSR positively influences customer loyalty. Similarly, Fatma and Rahman (2016) concluded that CSR is effective on the intention to repurchase in their study in the banking sector in India.

Skvarciany and Jurevičienė (2017) conducted research in Baltic countries to evaluate the determinants of trust in traditional banking. Hence, it has been emphasized that the characteristics of the bank in Lithuania, the risk perception of the customer in Latvia and the characteristic of the bank, and the cooperation experience of respondents in Estonia with a bank are essential in building trust. In another study, Skvarciany and Jurevičienė (2018) investigated the effect of trust in internet banking. Based on the views of 1013 participants and 21 experts, country-based evaluations were made as factors necessary for trust-building. Thus, it has been observed that bank information in Lithuania, website in Latvia and bank factors in Estonia are effective in building trust.

The study of Nejjari and Aamoum (2020) shows how the image of the university, ethical rules and common values of graduates positively affect trust affecting loyalty. According to the results of the research, ethics, trust and university image have an important and positive effect on student loyalty. It also proves the impact of ethics and shared values on university image.

Tambovceva et al. (2017) conducted a survey of Latvian business representatives. Latvian business representatives see CSR primarily as a corporate image provider. In addition, they are aware of the role of CSR in improving employee and customer satisfaction. Uhlig et al. (2020) aimed to learn the relationship intention of Brazilian consumers. Accordingly, it was concluded that the philanthropy dimension, one of the dimensions of CSR, has an effect on

the intention of dealing with socially responsible companies. Iglesias et al. (2018) examined the impact of CSR on customer loyalty, taking into account the roles of co-creation and customer trust. At the same time, the effect of co-creation on customer confidence has been explored. In this study conducted in Spain, it was determined that CSR affects customer loyalty both directly and indirectly through co-creation and customer trust. It was also concluded that co-creation has a direct impact on customer confidence. In line with the information obtained, as seen in Figure 1, hypotheses from H_1 to H_3 were formed as follows:

 H_1 : Corporate social responsibility positively affects customer loyalty.

1.2. The mediating roles of customer trust and satisfaction

1.2.1. The mediating role of customer trust in the corporate social responsibility-customer loyalty link

In the study by Özgüven (2013), the impact of the concept of CSR on the banking sector was examined. According to this research, social responsibility activities positively affected the customers' trust toward the bank and customer satisfaction. In another study, it was determined that there was a significant and positive relationship between the perceived corporate social responsibilities of the customers and the corporate image, customer loyalty and customer trust (Saraçoğlu, 2013). On the other hand, Kim et al. (2008) examined brand equivalence within the scope of customer relations management through an application they performed on hospitals and put forward that 5 factors affect brand equivalence through successful customer relations. Thus: trust, customer satisfaction, relational loyalty, brand loyalty and brand awareness are the factors that help hospitals create brand equity and can be managed through customer relations. The findings also indicate that hospitals would be successful in obtaining an image and creating positive brand equity if they manage customer relations well (Kim et al., 2008). Uslu et al. (2020) found that the brand equity dimensions of hotel businesses have a mediator effect of trust on customer satisfaction. On the other hand, Diallo and Lambey-Checchin (2016) and Afridi et al. (2018) found the mediator effect of customer trust between CSR and customer loyalty in their study. Hence, we formed the following hypothesis:

 H_2 : Customer trust has a positive mediate effect on the relationship between corporate social responsibility and customer loyalty.

1.2.2. The mediating role of customer satisfaction on the corporate social responsibility-customer loyalty link

In the research conducted in the durable consumer goods sector by Eren and Eker (2012), they found that the corporate social responsibility activities that they have implemented in the companies significantly affect the brand image and perceived value. In addition, in this research, it was determined that the brand image has an impact on the perceived value, customer satisfaction and brand loyalty, and the perceived value has an effect on customer satisfaction. In addition, Hoeffler and Keller (2002) concluded that CSR phenomenon creates brand awareness, brand image, trust in the brand and loyalty to the brand.

There are studies in the literature that determine the mediating effect of customer satisfaction between CSR and customer loyalty, though in a limited number (Isa, 2012; Rivera et al., 2019; Latif et al., 2020). Thus, we constructed the hypotheses:

 H_3 : Customer satisfaction positively mediate the relationship between corporate social responsibility and customer loyalty

2. Method

2.1. Research model

It has been determined that customer satisfaction has a mediating effect between CSR and brand loyalty (Rivera et al., 2019). Afridi et al. (2018) found the mediator effect of customer trust between CSR and customer loyalty in their study. Are there multiple mediation effects of customer satisfaction and customer trust in the relationship between the Perception of CSR and Customer loyalty? Based on the research question, as can be seen in Figure 1, the research model was created, and the analysis was carried out. In the context of the hypotheses established in line with the literature in the research, the research model was created as in Figure 1 below to test the causal structures.

2.2. Purpose of the study and variables

The purpose of this study is to investigate the effects of corporate social responsibility (CSR) perceptions of people with a certain wage or salary who are living in Diyarbakır on the banks they receive service on trust, satisfaction and loyalty. Furthermore, we aimed at determining the mediation role of relationship quality (trust and satisfaction) in the relationship between CSR and loyalty. The fact that the mediation role of both variables was examined by multiple mediation analysis is considered as a unique approach. In this framework, the study of Swaen

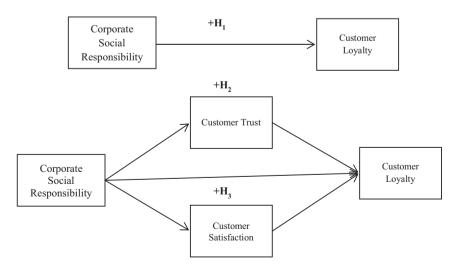


Figure 1. The research model (source: authors own elaboration)

and Chumpitaz (2008), which includes 18 expressions from the scales used in previous studies, was taken as a basis to measure CSR dimensions. Five expressions to measure the variable of trust and 3 expressions to measure customer satisfaction, which are the sub-dimensions of relationship quality, were developed using the Aydın and Özer (2005) study.

2.3. Population and sampling

The population of this study is the people having a certain wage or salary who are living in Diyarbakır. According to the 2019 census of the population by Turkey Statistical Institute (TSI), the province of Diyarbakir consists of 1,756,353 people. Sample size calculated for this population calls for at least 384 individuals (Cohen et al., 2017). In this respect, we assumed that the 400 questionnaires collected for our study have a sample size that can represent the population.

2.4. Data collection and analysis

In order to collect the research data, a questionnaire consisting of pre-prepared close-ended questions were used. The survey comprises three parts. In the first part, gender, age, marital status and monthly income questions were included in determining the demographic characteristics of the local people. In the second part, there are 3 questions asking for information about the bank from which the service is received. In the third part, there are 30 questions that measure the variables of the research (CSR, trust, satisfaction and loyalty). Respondents were asked to answer the questionnaire using the 7-point Likert scale (1 – Strongly Disagree, 2 – Disagree, 3 – Partially Disagree, 4 – Neither agree nor disagree, 5 – Partially Agree, 6 – Agree, 7 – Strongly Agree).

During the survey application period, a total of 500 questionnaires were distributed in October–December 2019 to be made to those who live in Diyarbakır and have a regular salary or wage regularly received from the bank. The surveys were applied to people visiting historical and touristic places such as Ulu Camii (Great Mosque), Diyarbakır Surları (city walls), On gözlü (ten eyed) bridge located in the city centre of Diyarbakır. The surveys were conducted by one of the authors and 3 interviewers (students) who knew the purpose of the research in this region, which is the city centre and one of the most crowded places in the city. The survey was carried out on the basis of voluntary participation according to the convenience sampling method. As a result, 420 were returned from 500 respondents, which means 84% of the distributed questionnaires. Twenty unusable questionnaires that were unusable and left blank were excluded from the study, and the remaining 400 questionnaires were evaluated.

In this study, it is aimed to investigate the trust, satisfaction and loyalty relationships of corporate social responsibility (CSR) perceptions of banks, where the participants receive a salary or other banking services (credit, credit card, etc.). PLS-SEM (partial least squares structural equation model) was used to determine the role of relationship quality (trust and satisfaction) in the relationship between CSR and loyalty. Validity, reliability and confirmatory factor analysis (CFA) were performed using the partial least squares measurement model. Then, in the structural model, all hypotheses of the research were tested by conducting path

analysis and mediation test. SPSS 22.0 and SmartPLS 3.3.2 statistical packages were used during the analysis of the data.

2.5. The measurement model

Prior to the estimation of the model, the scales' psychometric properties were tested for reliability, discriminant and convergent validity and also multicollinearity.

2.5.1. Reliability, discriminant and convergent validity

Before the research model was analyzed, the validity and reliability of the research variables were performed with the measurement model with the purpose of testing the validity and reliability of the measurement model. In this context, internal consistency reliability, convergent validity and discriminant validity were checked out. For internal consistency reliability, Cronbach's Alpha and Composite Reliability values were examined. In determining the convergent validity, factor loads, and average variance extracted values were used. Factor loads, CR values and Cronbach's Alpha (α) coefficients are required to be over 0.70 while the average variance extracted value is expected to be over 0.50 (Fornell & Larcker, 1981; Bagozzi & Yi, 1988; Hair et al., 2017). Table 1 shows the results regarding internal consistency, reliability, convergent validity, and Cronbach's Alpha (α) coefficients.

We have stated that Cronbach's Alpha (α) coefficients and CR values should be greater than 0.70 to ensure reliability and internal consistency (Nunnally, 1978; Gefen et al., 2000). Cronbach's Alpha (α) coefficients of the variables used in the research were between 0.953 and 0.912, and CR values are between 0.962 and 0.943. It can then be stated that internal consistency reliability is provided. The rho_A coefficients that show whether the expressions in the factors are reliable were found above 0.70 for all factors. The rho_A coefficients have recently been reported in the literature to support the Cronbach's Alpha coefficient and are more reliable than the Cronbach's Alpha value (Henseler et al., 2016). It can be stated that due to factor loadings of all variables between 0.938 and 0.646 and AVE values between 0.865 and 0.558, convergent validity is provided.

Fornell and Larcker Criteria and HTMT (Heterotrait-Monotrait Ratios) criteria were used to determine the discriminant validity (Fornell & Larcker, 1981; Chin, 2010; Hair et al., 2014; Henseler et al., 2015). According to the Fornell and Larcker (1981) criteria presented in Table 2, the square root (bold values) of AVE values should be higher than the correlation values between the other structures in the study (Fornell & Larcker, 1981; Chin, 2010). The results presented in Table 2, according to Fornell and Larcker criteria show that the discriminant validity is provided. Another way to check discriminant validity is HTMT rates. If these rates are less than 0.90, it is considered acceptable (Gold et al., 2001; Henseler et al., 2015). As shown in Table 2, it is understood that the HTMT ratios obtained are below the threshold value of 0.90 and that the model provides the discriminant validity.

The goodness of fit values is not required when using PLS-SEM (Henseler, 2018). However, Henseler et al. (2014) suggested that the value of SRMR (Standardized Root Mean Square Residual) can be used to determine the model-data fit in PLS-SEM. The fact that the SRMR value is at a sufficient level such as 0.062 and that the SRMR <0.08 (Hu & Bentler, 1999) condition is met in the research shows that the model-data fit is sufficient. As a result,

Table 1. Results of measurement model and reliability coefficients (source: authors own elaboration)

Factors & Items	Code	Factor Loadings	T Statistics (O/	Cronbach's Alpha coefficients (a)	rho_A	Composite Reliability (CR)	Average Variance Extracted (AVE)
Corporate Social Responsibility				0.953	0.955	0.958	0.558
The bank from which I receive service helps developing countries.	CSR1	0.702	24.998				
The bank where I receive service supports social and cultural activities in the regions.	CSR2	0.782	37.089				
The bank from which I receive services develops projects for poor countries.	CSR3	0.763	32.875				
The bank that I receive service supports philanthropy.	CSR4	0.779	36.511				
The bank from which I receive service reduces the consumption of natural resources.	CSR5	0.702	17.983				
The bank from which I receive service carries out environmentally friendly production practices.	CSR6	0.817	38.111				
The bank from which I receive service maintains an ecological balance as much as possible.	CSR7	0.804	37.159				
The bank from which I receive service protects consumer rights. (post-loan services etc.).	CSR8	0.747	31.990				
The bank from which I receive service treats consumers honestly.	CSR9	0.764	34.515				
It gives consumers accurate information about the bank products that I receive service from.	CSR10	0.776	36.699				
The bank from which I receive service treats employees well, regardless of gender, ethnicity or region.	CSR11	0.707	23.563				
The bank from which I receive service creates employment.	CSR12	0.715	24.461				
The bank from which I receive service acts in compliance with applicable laws and laws.	CSR13	0.701	23.474				
The bank from which I receive service protects the rights of employees.	CSR14	0.713	20.611				

Factors & Items	Code	Factor Loadings	T Statistics (O/ STDEV)	Cronbach's Alpha $coefficients$ (α)	rho_A	Composite Reliability (CR)	Average Variance Extracted (AVE)
The bank from which I receive service helps all employees who want to receive more training.	CSR15	0.792	38.048				
The bank from which I receive service guarantees the health and safety of the employees.	CSR16	0.749	31.954				
The bank from which I receive service respects human rights in all countries where it operates.	CSR17	0.767	32.116				
The bank from which I receive service does not operate in countries where human rights are violated.	CSR18	0.646	15.323				
Customer Trust				0.923	0.927	0.943	0.767
I trust the bank I receive service from.	TRU1	0.907	87.815				
I feel that I can rely on the bank to serve well.	TRU2	0.927	97.550				
I trust the payment system of the bank I receive service from.	TRU3	0.888	50.594				
I believe that I can trust that the bank from which I receive service does not try cheating me.	TRU4	0.804	30.595				
This bank reliable because it is mainly concerned with the customer's interests.	TRU5	0.848	50.489				
Customer Loyalty		0.920	62.070	0.948	0.949	0.962	0.865
I will go on using this X bank.	LOY1	0.938	101.177				
If I received service from new bank, I would prefer this bank.	LOY2	0.936	97.380				
I recommend this bank to people.	LOY3	0.925	72.667				
I encourage friends who receive service from this bank.	LOY4	0.908	83.079				
Customer Satisfaction		0.928	105.378	0.912	0.914	0.945	0.851
This X bank completely meets expectations from any other bank.	SAT1	0.930	83.243				
I am satisfied with the X bank that I receive service from.	SAT2	0.907	87.815				
This X bank meets my pre-purchase expectations.	SAT3	0.927	97.550				
Moder The riveriff som so loved for all forter loads is m > 0.001 and Destaturancing vines	Postanojao	20000	90				

Note: The significance level of all factor loads is p < 0.001 and Bootstrapping was performed over 5000 samples.

Variables	Forne	ll and La	rcker Cri	terion	НТМТ	Γ (Hetero Rat		notrait	VIF
	CSR	LOY	SAT	TRU	CSR	LOY	SAT	TRU	
Corporate Social Responsibility	0.747								2.75
Loyalty	0.664	0.930			0.693				4.35
Satisfaction	0.734	0.839	0.922		0.783	0.900			3.14
Trust	0.777	0.750	0.808	0.876	0.823	0.801	0.880		3.65

Table 2. Discriminant validity and VIF values (source: authors own elaboration)

Note: Diagonal elements (bold) are the square root of variance shared between the constructs and their measures (AVE). RMStheta: 0.149; SRMR:0.062; NFI:0.794.

the validity, reliability and structural validity of the model are met. After all these values obtained for the model show that the model is well-fit, the hypotheses established based on the model can be tested

2.5.2. Multicollinearity

An indicator's information can become redundant due to high levels of multicollinearity. The variance inflation factor (VIF) is identified in the literature as a good indicator to determine whether there is multicollinearity (Kock, 2015). When the variance inflation factor (VIF) values are less than 5, the multicollinearity problem is not expected (Hair et al., 2014). The variance inflation factor (VIF) values in Table 2 that it is much lower than 5 points out that there is no multicollinearity problem for the research.

3. Findings

This part of the study includes the demographic characteristics of the local population, descriptive statistics, correlation coefficients and testing the hypotheses formed by the structural equation model.

3.1. Demographic characteristics of the local population

It is determined that 65.3% (261 people) of the respondents were male and 34.8% (139 people) were female; 57.5% (230 people) of the respondents married and 42.5% (170 people) single. It is seen that more than half of the respondents (51.7% = 207 people) are in the age range of 25–34, and 27.0% (108 people) in the age range of 35–44. Monthly income levels range from 3501–4500 TL for 42.5% (170 people), and 4501–5500 TL for 38.5% (154 people). The local people responding to the research are mostly male, married, middle-aged young people with a monthly income between 3500 TL and 5500 TL (Table 3).

Gender	f	%	Marital status	f	%
Male	261	65.3	Married	230	57.5
Female	139	34.8	Single	170	42.5
Age	f	%	Monthly income	f	%
18-24	27	6.8	3501–4500 TL	170	42.5
25-34	207	51.7	4501–5500 TL	154	38.5
35-44	108	27.0	5501-6500 TL	57	14.2
45-54	44	11.0	6501–7500 TL	15	3.8
55-64	14	3.5	7501–8500 TL	4	1.0
65 and older	27	6.8	Total	400	100

Table 3. Demographic characteristics of local people (n = 400) (source: authors own elaboration)

3.2. Descriptives and correlation coefficients

When Table 4 is examined, it is seen that the variable with the highest arithmetic average $\overline{x}=4.35$ according to the perceptions of local people about banking services is the variable of trust. Loyalty was found to have an arithmetic mean of $\overline{x}=4.28$. It is seen that the lowest arithmetic average is the perceived corporate social responsibility dimension with $\overline{x}=3.96$. It can be stated that the respondents generally agreed with low arithmetic mean for the scale questions. The correlation coefficients were found to be between ± 0.3 and ± 0.9 values (Raykov & Marcoulides, 2006). This shows that there are significant and positive relationships between variables.

Table 4. Means, standard deviations and correlation coefficients (source: authors own elaboration)

	Mean	Standard deviation	CSR	Satisfaction	Loyalty	Trust
CSR	3.96	1.21	1			
Satisfaction	4.21	1.58	.731**	1		
Loyalty	4.28	1.70	.660**	.840**	1	
Trust	4.35	1.52	.773**	.808**	.749**	1

Note: **p < 0.01, n = 400.

3.3. Testing the research model and results

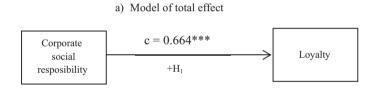
Partial least-squares path analysis (PLS-SEM) was used to analyze the structural equation model. For the research model, the PLS algorithm was used in calculating linearity, path coefficients and R². In the calculation of t-values used to evaluate the significance of the PLS path coefficients, 5000 subsamples (resamples) were taken from the sample and bootstrapping analysis was performed.

Relationships	Model A	Support	Model B	Support
	$R^2_{LOY} = 0.443$		$R^2_{LOY} = 0.719$	
			$R^2_{TRU} = 0.604$	
			$R^2_{SAT} = 0.539$	
CSR→LOY	0.664*** (23.681)	Yes	0.027 ^{ns} (0.560)	No
CSR→TRU			0.777***(38.249)	Yes
TRU→LOY			0.193**(2.915)	Yes
CSR→SAT			0.734 ***(30.517)	Yes
SAT→LOY			0.664***(12.252)	Yes

Table 5. Structural model results (source: authors own elaboration)

Note: CSR – Corporate Social Responsibility; TRU – Customer Trust; LOY – Customer Loyalty; SAT – Customer Satisfaction; t values in parantheses *** p < 0.001, **p < 0.01; is – not significant.

The results of the structural equation model formed to test the research hypotheses are shown in Figure 2 and Table 5. This model shows whether established relationships are supported by the model. Table 5 also shows the explained variance (explained variance) (R²) values, path coefficients and t-values obtained by bootstrapping method for endogenous variables.



b) Model with Multiple Mediation

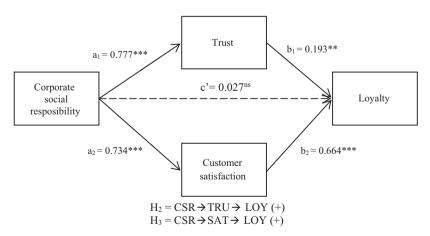


Figure 2. Structural model and a multiple mediation model results (source: authors own elaboration)

Table 5 includes the direct paths for both models A and B. Model A solely comprises the corporate social responsibility-customer loyalty direct link. When Figure 2 and Table 5 are examined, it was determined that perceived corporate social responsibility according to model A affects customer loyalty ($\beta = 0.666$; t-value = 23.681; p < 0.001). However, according to Model B, it was determined that customers' perceived corporate social responsibility of banks do not affect customer loyalty ($\beta = 0.027$; t-value = 0.560; p > 0.575) along with the mediation effects of customer trust and satisfaction. H₁ hypothesis for this purpose is supported. H₁ hypothesis was supported because the p-value of the standardized (β) coefficient between perceived corporate social responsibility and customer loyalty, according to Model A is less than 0.05. On the other hand, considering the R² value of Model A, it was found that the perceived corporate social responsibility explained customer loyalty at a moderate level of 44% (Henseler et al., 2014). When the R² values are examined according to Model B, it is determined that perceived corporate social responsibility explains customer loyalty by 72%, customer satisfaction by 54% and customer trust by 60% (Henseler et al., 2014).

3.4. Multiple mediation analysis

In the model built with PLS, besides the PLS-SEM method, the mediator effect between variables can also be tested. Recently, the bootstrapping method has been used in PLS, which suggests that it provides more reliable results than the classical mediation method of Baron and Kenny (1986) in mediation variable analysis (Hayes, 2018). Therefore, in this study, as shown in Table 6, bootstrapping method (Williams & MacKinnon, 2008) and VAF values (Nitzl et al., 2016) were used to test the mediation hypotheses (H_2 and H_3).

Chin (2010) suggests a two-step procedure for assessing indirect effects on PLS. The first step deals with using the specific model in question, including both direct and indirect paths, performing N-bootstrap resampling and finally multiplying the direct paths that make up the indirect path under evaluation. The second step is the estimation of significance and the size of the indirect effects in relation to the total effect, through the assessment of the variance accounted for (VAF). In this case, it is possible to determine to what extent the variance of the dependent variable can be indirectly explained through mediator variables. As seen in Figure 2, (a) is the path value between the independent variable and the mediator variable, while (b) is the path value between the mediator variable and the dependent variable. In the calculation of VAF, the formulae of VAF = $a \times b / (a \times b + c)$ is used (Nitzl et al., 2016). On the other hand, c value is the value of the path coefficient between perceived corporate social responsibility and customer loyalty. In single-step multiple mediator models, c value can be calculated using the formulae of $c = c' + a_1b_1 + a_2b_2$ (VanderWeele & Vansteelandt, 2014). If VAF values are below 20%, there is a zero mediator effect (there is no mediation), whereas 20% to 80% of the VAF value means partial, and more than 80% means the full mediator effect (Hair et al., 2017).

When the VAF values in Table 6 are examined, it is determined that the calculated VAF value is 19% and there is no mediating effect between perceived corporate social responsibility and customer loyalty to determine the mediator effect of trust. Therefore, the $\rm H_2$ hypothesis was not supported. On the other hand, when the VAF value calculated to determine the mediating effect of customer satisfaction between perceived corporate social responsibility

Total effect on Loya		Dire	ct effect of CS Loyalty	SR on]	Indirect ef	fects of	CSR on	Loyalty
Coefficient	<i>t</i> -value		Coefficient	<i>t</i> -value		Point estimate	Perce 95%	entile 6 CI	VAF
						estimate	Lower	Upper	VAF
0.664***	23.681	$H_1 = c$	0.027ns	0.560	$ \text{Total} = \\ a_1b_1 + a_2b_2 $	0.637	0.452	0.825	60.73%
					1 1 2 2				
					$H_2 = b_1 c_1$	0.150	0.048	0.250	18.42%
					$H_3 = b_2 c_2$	0.487	0.404	0.575	42.31%

Table 6. Results of mediating effect tests (source: authors own elaboration)

and customer loyalty was determined, it was determined that it was calculated as 42% and partial mediation effect was supported that means the $\rm H_3$ hypothesis was also supported. Considering VAF is over 60% measuring the total effect of both customer satisfaction and trust together points out the joint indirect effect of SAT and TRU partial mediate the influence of CSR on LOY link.

Discussion and conclusions

CSR finds a significant place on the agenda of all companies that aim to prioritize community interests. The trio of price-quality-presentation that determines the customer value in the banking sector, which is mentioned more frequently with its increasing business volumes and the harsh competition conditions among themselves, is homogenized similar to other sectors. Therefore, the factor that brings a bank to the forefront in the eyes of the customer is its capacity to show itself in CSR activities.

Banks can ensure customer loyalty with CSR, but if it is determined which other variables are effective in the formation of this loyalty, customer loyalty will be achieved more easily. As a matter of fact, it is assumed that the variables of customer trust and satisfaction, which are considered effective in the formation of this loyalty, will have mediating effects. Thus, the purpose of this research has been to investigate the relationship between customer loyalty and customer loyalty of banks benefiting from banking services, and the mediating role of customer trust and satisfaction in this relationship. It is expected that this study makes an important contribution to the literature in terms of the city where the research was conducted and the variables it deals with. As a matter of fact, the meaningful results obtained in the study provide important clues for professionals in the banking sector.

The results of this research revealed that perceived corporate social responsibility has effects on customer loyalty. Studies by Chen et al. (2012), Özgüven (2013), Köse (2015), Chung et al. (2015), Fatma and Rahman (2016), Gültekin (2018) have similar results. In addition, this research determined that customer satisfaction has mediating role between perceived CSR and customer loyalty. It is seen that this result shows parallel results with the study conducted by Isa (2012), Rivera et al. (2019), Latif et al. (2020).

Consequently, the better the CSR perceived by customers regarding banking services, the better the satisfaction towards the bank is. Perceived CSR is associated with customer loyalty.

With this study, it is revealed that the bank loyalty of customers is due to perceived CSR and if the customers are satisfied with banks, the loyalty of the bank increases.

According to another important result obtained in the study, it was determined that customer trust does not play a mediating role between customers' CSR perceptions and customer loyalty. This result does not match the results obtained in the studies of Diallo and Lambey-Checchin (2016) and Afridi et al. (2018).

It was assumed that customer trust and customer satisfaction would have a mediator effect on customer loyalty. Likewise, the effect of trust and satisfaction on loyalty is known. As a matter of fact, Nejjari and Aamoum (2020) study show that ethics, trust and university image have a significant and positive effect on student loyalty. Also, Iglesias et al. (2018) show that CSR affects customer loyalty both directly and indirectly through co-creation and customer trust in a study examining the effect of CSR on customer loyalty by considering the roles of co-creation and customer trust. In these studies, strong links between trust and loyalty were examined, and determinations were made based on clear findings. However, when looking at the literature, no study has been found that the relationship between CSR and customer loyalty would affect customer trust and customer satisfaction together. In this respect, the study has made an important contribution to the literature.

Banks must provide enlightening information in determining customer-oriented policies. Similarly, banks should explain themselves well to customers regarding CSR. Indeed, it is very well known that CSR practices are essential for the client both in this research and in the literature. In this way, it is possible to establish trust and loyalty-based relationship.

In order for loyalty to occur, a sense of satisfaction must develop. This will enable potential or real customers to become loyal customers. In addition, trust and satisfaction together create a mediating effect in the building of loyalty and its relationship with CSR, revealing that being a reliable business and a satisfactory role is a determinant. Likewise, in today's world, where trust in CSR activities has been shaken to a great extent, it will be important to build trust by focusing on policies that prioritize CSR's philanthropy dimension.

Nowadays, while purchasing a product of a company, consumers with a sense of responsibility make their choices by considering criteria such as the quality and price of the product, as well as how effective the company is in social issues. This is one of the most important factors that push businesses to corporate social responsibility efforts. Businesses that can effectively implement corporate social responsibility practices are generally perceived more positively by their consumers. It is necessary to motivate the customers to ensure that their loyalty to the bank is based on CSR practices. In fact, sharing the gains with society prevent economic crises globally. In this way, the trust of the customers toward the bank is ensured, and even conflicts between classes are prevented. Customers would respect the bank, and the bank would see customers as a "value" rather than a "customer" aspect.

Theoretical and managerial implications and limitations

The theoretical contribution requires specific kinds of research findings that can present novel insights into a phenomenon that is deemed important for improving CSR on banking industries. Our study offers an original insight based on the empirical data on the perception of CSR,

customer satisfaction, customer trust and customer loyalty, as well as various contributions to professionals and researchers. It thereby contributes by determining between the perception of CSR and customer loyalty with multiple mediating roles of customer satisfaction and customer trust. Hence, this study expanded research on customer relationship by examining how CSR, customer satisfaction and customer trust determine the customer loyalty of the banking sector. Moreover, this study identifies how large banking organizations control their perception of CSR, customer satisfaction and customer trust in achieving customer loyalty.

In addition to its theoretical contributions, this research has important implications for professionals. First, if professionals want to increase customer loyalty derived from their CSR activities, they need to link with customers. The results of our study build on this literature by suggesting that managers should embrace CSR to increase customer trust and customer satisfaction into enhanced customer loyalty.

The research has some constraints. The main constraint of the research is that the data collected from the local people is of only the city of Diyarbakır, and the results of the research cannot be generalized. In future studies, it is evaluated that people from different cities should also be involved so that comparisons can be made, and the research model can be enriched with variables such as perceived quality and price. On the other hand, it can be considered that this study, which is generally carried out for the banking sector, should be done separately for public, private and participation banks customers. At the same time, more holistic results can be obtained by conducting in-depth research with qualitative research methods.

Author contributions

Dr. Abdullah USLU 50%: conceptualization, methodology, data analysis. Dr. Halil İbrahim ŞENGÜN 50%: conceptualization, data collection, literature review.

References

- Afridi, S., Gül, S., Haider, M., & Batool, S. (2018). Mediating effect of customers' trust between the association of corporate social responsibility and customers' loyalty. *Pakistan Journal of Commerce and Social Sciences*, 12(1), 214–228.
- Amrutha, V. N., & Geetha, S. N. (2020). A systematic review on green human resource management: Implications for social sustainability. *Journal of Cleaner Production*, 247, 119131. https://doi.org/10.1016/j.jclepro.2019.119131
- Aydın, S., & Özer, G. (2005). National customer satisfaction indices: An implementation in the Turkish mobile telephone market. *Marketing Intelligence and Planning*, 23(5), 486–504. https://doi.org/10.1108/02634500510612654
- Bagozzi, R. P., & Yi, Y. (1988). On the evaluation of structural equation models. *Journal of the Academy of Marketing Science*, 16, 74–94. https://doi.org/10.1007/BF02723327
- Baron, R. M., & Kenny, D. A. (1986). The moderator–mediator variable distinction in social psychological research: Conceptual, strategic, and statistical considerations. *Journal of Personality and Social Psychology*, *51*(6), 1173–1182. https://doi.org/10.1037/0022-3514.51.6.1173
- Brammer, S. J., & Pavelin, S. (2006). Corporate reputation and social performance: The importance of fit. *Journal of Management Studies*, 43(3), 435–455. https://doi.org/10.1111/j.1467-6486.2006.00597.x
- Carroll, A. B. (1979). A three-dimensional conceptual model of corporate performance. *Academy of Management Review*, 4(4), 497–505. https://doi.org/10.5465/amr.1979.4498296

- Carroll, A. B. (1991). The pyramid of corporate social responsibility: Toward the moral management of organizational stakeholders. *Business Horizons*, *34*(4), 39–48. https://doi.org/10.1016/0007-6813(91)90005-G
- Carroll, A. B. (1999). Corporate social responsibility. *Business & Society*, 38(3), 268–295. https://doi.org/10.1177/000765039903800303
- Chen, F.-Y., Chang, Y.-H., & Lin, Y.-H. (2012). Customer perceptions of airline social responsibility and its effect on loyalty. *Journal of Air Transport Management*, 20, 49–51. https://doi.org/10.1016/j.jairtraman.2011.11.007
- Chin, W. W. (2010). How to write up and report PLS analyses. In V. V. Esposito, W. W. Chin, J. Henseler, & H. Wang (Eds.), *Handbook of partial least squares: Concepts, methods and applications in marketing and related fields* (pp. 655–690). Springer. https://doi.org/10.1007/978-3-540-32827-8_29
- Chung, K.-H., Yu, J.-E., Choi, M.-G., & Shin, J.-I. (2015). The effects of CSR on customer satisfaction and loyalty of China: The moderating role of corporate image. *Journal of Economics, Business and Management*, 5(3), 542–547. https://doi.org/10.7763/JOEBM.2015.V3.243
- Cingöz, A., & Akdoğan, A. A. (2012). İşletmelerin kurumsal sosyal sorumluluk faaliyetleri: Kayseri İli'nde bir uygulama. *Atatürk Üniversitesi Sosyal Bilimler Enstitüsü Dergisi*, 16(3), 331–349.
- Cohen, L., Manion, L., & Morrison, K. (2017). *Research methods in education* (8th ed.). Routledge. https://doi.org/10.4324/9781315456539
- de Quevedo-Puente, E., de la Fuente-Sabate', J. M., & Fombrun, C. J. (2007). Corporate social performance and corporate reputation: Two interwoven perspectives. *Corporate Reputation Review*, *10*(1), 60–72. https://doi.org/10.1057/palgrave.crr.1550038
- Diallo, M. F., & Lambey-Checchin, C. (2016). Relationships between CSR and customer loyalty: What lessons for retailers? *Energyie, Environement, et Mutations Sociates* (pp. 1–20). Saint Etienne.
- Doğan, S., & Varinli, İ. (2010). İşletmelerde sosyal sorumluluk anlayışı ve kurumsal imaj ilişkisi: Banka müşterilerine yönelik bir araştırma. Abant İzzet Baysal Üniversitesi İİBF Ekonomik ve Sosyal Araştırmalar Dergisi, 6(2), 1–26.
- Eren, S., & Eker, S. (2012). Kurumsal sosyal sorumluluk algısının marka imajı, algılanan değer, müşteri tatmini ve marka sadakatine etkisi üzerine bir saha araştırması: X markası örneği. Süleyman Demirel Üniversitesi İİBF Dergisi, 17(2), 451–472.
- Fatma, M., & Rahman, Z. (2016). The CSR's influence on customer responses in Indian banking sector. *Journal of Retailing and Consumer Services*, 29, 49–57. https://doi.org/10.1016/j.jretconser.2015.11.008
- Fornell, C., & Larcker, D. F. (1981). Evaluating structural equation models with unobservable variables and measurement error. *Journal of Marketing Research*, *18*(1), 39–50. https://doi.org/10.1177/002224378101800104
- Gefen, D., Straub, D. W., & Boudreau, M.-C. (2000). Structural equation modeling techniques and regression: Guidelines for research practice. Communications of the Association for Information Systems, 4, 1–78. https://doi.org/10.17705/1CAIS.00407
- Gold, A. H., Malhotra, A., & Segars, A. H. (2001). Knowledge management: An organizational capabilities perspective. *Journal of Management Information Systems*, 18(1), 185–214. https://doi.org/10.1080/07421222.2001.11045669
- Govindan, K., Shaw, M., & Majumdar, A. (2020). Social sustainability tensions in multi-tier supply chain: A systematic literature review towards conceptual framework development. *Journal of Cleaner Production*, *279*, 123075. https://doi.org/10.1016/j.jclepro.2020.123075
- Gültekin, S. (2018). Kurumsal Sosyal Sorumluluk ve Müşteri Sadakat İlişkisi Üzerine Bir Araştırma: Alışveriş Merkezi Örneği [Unpublished Master's thesis]. Toros University Institute of Social Sciences, Mersin.
- Hair, J., Black, W., Babin, B., & Anderson, R. (2014). *Multivariate data analysis*. Pearson New International Edition (7th ed.). Pearson Education.

- Hair, J. F., Hult, G. T. M., Ringle, C. M., & Sarstedt, M. (2017). A Primer on Partial Least Squares Structural Equation Modeling (PLS-SEM) (2nd ed.). SAGE Publications.
- Hayes, J. (2018). The theory and practice of change management. Palgrave.
- He, H., & Li, Y. (2011). CSR and service brand: The mediating effect of brand identification and moderating effect of service quality. *Journal of Business Ethics*, 100(4), 673–688. https://doi.org/10.1007/s10551-010-0703-y
- Henseler, J., Dijkstra, T. K., Sarstedt, M., Ringle, C. M., Diamantopoulos, A., Straub, D. W., Ketchen, Jr. D. J., Hair, J. F., Hult, G. T. M., & Calantone, R. J. (2014). Common beliefs and reality about PLS: Comments on Rönkkö amd Evermann. *Organizational Research Methods*, *17*(2), 182–209. https://doi.org/10.1177/1094428114526928
- Henseler, J., Ringle, C., & Sarsted, M. (2015). A new criterion for assesing discriminant validity in variance-based structural equation modeling. *Journal of Academy of Marketing Science*, 43, 115–135. https://doi.org/10.1007/s11747-014-0403-8
- Henseler, J., Hubona G. S., & Ray, P. A. (2016). Using PLS path modeling in new technology: Updated guidelines. *Industrial Management & Data Systems*, 116(1), 1–19. https://doi.org/10.1108/IMDS-09-2015-0382
- Henseler, J. (2018). Partial least squares path modeling: Quo vadis? *Quality & Quantity*, 52(1), 1–8. https://doi.org/10.1007/s11135-018-0689-6
- Hoeffler, S., & Keller, K. L. (2002). Building brand equity through corporate: Social marketing. *Journal of Public Policy & Marketing*, 21(1), 78–89. https://doi.org/10.1509/jppm.21.1.78.17600
- Hu, L., & Bentler, P. (1999). Cutoff criteria for fit indices in covariance structure analysis: Conventional criteria versus new alternatives. Structural Equation Modeling, 6(1), 1–55. https://doi.org/10.1080/10705519909540118
- Iglesias, O., Markovic, S., Bagherzadeh, M., & Singh, J. J. (2018). Co-creation: A key link between corporate social responsibility, customer trust, and customer loyalty. *Journal of Business Ethics*, 163, 151–166. https://doi.org/10.1007/s10551-018-4015-y
- Isa, S. M. (2012). An analysis of corporate social responsibility (CSR) on stakeholders loyalty: Perceptions of Malaysian organizations. *International Journal of Business and Social Research*, 2(7), 1–12.
- Kim, K. H., Kim, K. S., Kim, D. Y., Kim, J. H., & Suk, H. K. (2008). Brand equity in hospital marketing. *Journal of Business Research*, *61*(1), 75–82. https://doi.org/10.1016/j.jbusres.2006.05.010
- Koçoğlu, C. M. (2016). Kurumsal Sosyal Sorumluluk Algısının Tüketici Temelli Marka Denkliği Bileşenleri Üzerindeki Etkisi; TR 81 Düzey 2 Bölgesindeki Ford Kullanıcıları Üzerine Bir Araştırma [Unpublishd PhD thesis]. Bülent Ecevit University Institute of Social Sciences, Zonguldak.
- Kock, N. (2015). Common method bias in PLS-SEM: A full collinearity assessment approach. *International Journal of e-Collaboration (IJeC)*, 11(4), 1–10. https://doi.org/10.4018/ijec.2015100101
- Köse, G. (2015). Pazarlama Anlayışında Değişimler Açısından KSS'nin Müşteri Tatmini ve Müşteri Sadakatiyle İlişkisi Üzerine Bir Araştırma. 20. Ulusal Pazarlama Kongresi (pp. 443–454). Eskişehir.
- Latif, K. F., Perez, A., & Sahibzada, U. F. (2020). Corporate social responsibility (CSR) and customer loyalty in the hotel industry: A cross-country study. *International Journal of Hospitality Manage*ment, 89, 1–13. https://doi.org/10.1016/j.ijhm.2020.102565
- Nejjari, Z., & Aamoum, H. (2020). The role of ethics, trust, and shared values in the creation of loyalty: Empirical evidence from the Moroccan University™. *Business, Management and Education*, 18(1), 106–126. https://doi.org/10.3846/bme.2020.12237
- Nitzl, C., Roldán, J. L., & Cepeda, G. (2016). Mediation analysis in partial least squares path modeling: Helping researchers discuss more sophisticated models. *Industrial Management & Data Systems*, 116(9), 1849–1864. https://doi.org/10.1108/IMDS-07-2015-0302
- Nunnally, J. C. (1978). Psychometric theory. McGraw Hill.

- Onaran, B., Uyar, A., & Avan, A. (2013). Eğitim destekli kurumsal sosyal sorumluluk kampanyalarına yönelik tüketici algılamaları. *Business & Economics Research Journal*, 4(3).
- Özgüven, N. (2013). Sosyal pazarlama kampanyalarına yönelik tutumun müşteri memnuniyeti ve bağlılığına etkisi. *Ege Akademik Bakis*, 13(1), 29.
- Özmen, S. (2009). Kurumsal İmaj ve İtibarın Geliştirilmesinde Sosyal Sorumluluk Kampanyalarının Rolü: Küresel Isınma Üzerine Türkiye'de Bir Örnek" Doğa İçin Garanti Kampanyası. İstanbul University Institute of Social Sciences.
- Raykov, T., & Marcoulides, A. G. (2006). A first course instructural equation modeling (2th ed.). Lawrence Erlbaum Inc.
- Rivera, J. J., Bigne, E., & Curraz-Perez, R. (2019). Effects of corporate social responsibility on consumer brand loyalty. *Review of Business Management*, *21*(3), 395–415. https://doi.org/10.7819/rbgn.v21i3.4003
- Saraçoğlu, N. (2013). İşletmelerde Kurumsal Sosyal Sorumluluk Uygulamalarının Müşteri Güveni, Müşteri Bağlılığ Ve Firma İmajı Üzerindeki Etkileri [Unpublished Master's thesis]. Adnan Menderes University İnstitute of Social Sciences, Aydın.
- Skvarciany, V., & Jurevičienė, D. (2017). Factors affecting personal customers' trust in traditional banking: Case of the Baltics. *Journal of Business Economics and Management*, 18(4), 636–649. https://doi.org/10.3846/16111699.2017.1345784
- Skvarciany, V., & Jurevičienė, D. (2018). Factors influencing individual customers trust in internet banking: Case of Baltic states. *Sustainability*, 10(12), 4809. https://doi.org/10.3390/su10124809
- Swaen, V., & Chumpitaz, R. C. (2008). Impact of corporate social responsibility on consumer trust. Resherche Et Applications En Marketing, 23(4), 7–33. https://doi.org/10.1177/205157070802300402
- Tambovceva, T., Titko, J., & Alksne, A. (2017, November 8–9). Corporate social responsibility perceived by Latvian Enterprises. In *Proceedings of the 30th International Business Information Management-Association Conference (IBIMA 2017) Vision 2020: Sustainable Economic Development, Innovation Management, and Global Growth* (pp. 1557–1568). Spain, Madrid.
- The Banks Association of Turkey. (2020). *Statistics of banks*. https://www.tbb.org.tr/modules/banka-bilgileri/banka_sube_bilgileri.asp
- Torlak, Ö. (2007). Pazarlama ahlâkı. Beta Yayınları, İstanbul.
- Uhlig, M. R. H., Mainardes, E. W., & Nossa, V. (2020). Corporate social responsibility and consumer's relationship intention. *Corporate Social Responsibility and Environmental Management*, 27(1), 313–324. https://doi.org/10.1002/csr.1807
- Uslu, A., Ergün, G. S., & Karabulut, A. N. (2020). Otel işletmelerinde marka denkliğinin müşteri memnuniyeti üzerindeki etkisi: Güven değişkeninin aracı rolü. *Türk Turizm Araştırmaları Dergisi*, 4(3), 2264–2281. https://doi.org/10.26677/TR1010.2020.479
- VanderWeele, T., & Vansteelandt, S. (2014). Mediation analysis with multiple mediators. *Epidemiologic Methods*, 2(1), 95–115. https://doi.org/10.1515/em-2012-0010
- van Doorn, J., Onrust, M., Verhoef, P. C., & Bügel, M. S. (2017). The impact of corporate social responsibility on customer attitudes and retention- the moderating role of brand success indicators. *Marketing Letters*, 28(4), 607–619. https://doi.org/10.1007/s11002-017-9433-6
- Williams, J., & MacKinnon, D. (2008). Resampling and distribution of the product methods for testing indirect effects in complex models. *Structural Equation Modeling: A Multidisciplinary Journal*, *15*(1), 23–51. https://doi.org/10.1080/10705510701758166
- Worldometer. (2020). Statistics of Covid-19 pandemic. http://www.worldometers.info
- Yakar, G., & Özhan, Ş. (2017). Kurumsal sosyal sorumluluk uygulamalarına yönelik algıların müşteri bağlılığına etkisi: Bankacılık sektöründe bir uygulama. *Adnan Menderes Üniversitesi Sosyal Bilimler Enstitüsü Dergisi*, 4(4), 249–262. https://doi.org/10.30803/adusobed.351663