Communication and Sensemaking in the Dutch Railway System: Explaining coordination failure between teams using a mixed methods approach

Authors: Danny Schipper^a, Lasse Gerrits^b

a Department of Public Administration, Erasmus University Rotterdam, The Netherlands

E-mail: schipper@fsw.eur.nl

b Department of Political Science, Otto-Friedrich University of Bamberg, Germany

E-mail: lasse.gerrits@uni-bamberg.de

Early in 2014, the Dutch railway system spiralled out of control after traffic management was confronted with the decision to take four double switches and two rail tracks out of service. A lack of coordination between the responsible teams resulted in the decision to stop all traffic in one of the busiest parts of the network during the rush hour. In this study we aim to understand why the teams in the Dutch railway system were not able to adopt a coordinated approach to reschedule rail services. To answer this question, we used a mixed-method approach by combining dynamic network analysis (DNA) with sensemaking. Our analyses show that a diverging framing of the situation accumulated over time, leading to inconsistent actions, incorrect assumptions and a lack of effective communication. Informal and indirect communication spurred uncertainty and promoted negative emotions, which eventually resulted in a conflict between the actors. We discuss the difficulties of managing ambiguous events in multi-team systems.

Keywords: Coordination; sensemaking; communication; railway; Dynamic Network Analysis; complex system disruptions

1. Introduction

Early in 2014 the Dutch railway system spiralled out of control after the rail infrastructure manager decided to take four double switches and two rail tracks out of service. This decision was taken early in the afternoon by the responsible track team who thought that the equipment no longer met the authority's safety standards. These switches and tracks are located at three of the busiest train stations in the Netherlands in two different rail traffic control areas (from here on: areas A and B). Since their decision would have a huge impact on the train service, the track team decided to give the other teams several hours of preparation time. Regardless, what should have been a coordinated procedure, resulted in a loss of control. While the train dispatchers in area B managed the process adequately, train dispatchers in area A decided to stop the entire service during peak hours. Many passengers were stranded, which drew negative attention from the media and politicians. We aim to answer the following research questions: Why were the actors in



the railway system unable to adopt a coordinated approach in order to adjust operations, and what explains the difference in response between the traffic control centres of areas A and B?

Like many other critical infrastructures (CIs) in Europe, the Dutch railway system has undergone major changes over the past decades under the influence of EU policies. The Dutch railway system has changed from a mostly large-scale integrated monopoly into a networked system consisting of multiple private and public organizations with diverging goals and specialized tasks, which may be conflicting (De Bruijne & Van Eeten, 2007; Schulman, Roe, Eeten, & Bruijne, 2004). Providing reliable services therefore requires multiple teams, who are separated by organizational and geographical boundaries, to continuously negotiate and renegotiate issues related to reliability (De Bruijne, 2006). However, this network of teams poses additional challenges in terms of coordination and communication. For example, studies have found that geographically dispersed teams have difficulties in distributing information evenly, accurately, and in time (Hinds & McGrath, 2006). We are therefore interested in how actors in such networks communicate. To study the flows of information, we used social network analysis tools, more specifically Dynamic Network Analysis (DNA).

The premise for this research is that coordination problems aren't just the result of deficiencies in the quantity of information flows. Given the contextual differences in which people are working and their differences with regard to knowledge, goals and expertise, there is a considerable chance that information will be interpreted differently (Vlaar, van Fenema, & Tiwari, 2008). This could lead to different understandings of specific situations and therefore to potential conflicts regarding the course of actions to be followed. Successful coordination stems from a congruent framing of a situation (Cornelissen, Mantere, & Vaara, 2014). Consequently, the structural dimensions of communication need to be studied in conjunction with the attribution of meaning in order to understand coordination in a network of diverse teams. In this study we therefore combined DNA with theories of sensemaking to understand how information is processed within and among actors in order to understand how their actions made sense to them at that time (Dekker, 2006; Muhren, Eede, & Van de Walle, 2008).

This research contributes to the literature in three areas. First, we extend coordination beyond individual actors or collocated groups and look at coordination on the level of the whole network of geographically and organizationally separated teams, something which has received little attention (Gittell & Weiss, 2004; Zaccaro, Marks, & DeChurch, 2012). Second, we use a mixed-method approach by combining Dynamic Network Analysis with an analysis of sensemaking. Third, we answer the call for the integration of time dynamics into network studies using DNA, to see how the structure of the inter-organizational network changes over time and how the relative importance of actors within the network changes (Abbasi & Kapucu, 2012; Wolbers, Groenewegen, Mollee, & Bím, 2013).

The remainder of the paper is structured as follows. We will discuss the dynamics of communication and sensemaking in network coordination in section 2. The mixed methodology is explained in Section 3, followed by an introduction to the case in Section 4. We will identify key moments and actors by looking at communication patterns in Section 5. The case is analyzed in Section 6. The discussion and conclusions are presented in sections 7 and 8.

2. Coordination and sensemaking between teams

Coordination can be achieved through pre-defined plans and procedures, but these formal modes of coordination are not always able to deal with the dynamics and uncertainty of specific



situations and may severely limit the flexibility of organizations (Bigley & Roberts, 2001; Johansson & Hollnagel, 2007). Adjusting to uncertain situations requires actors to mutually adapt and collectively improvise (Cornelissen et al., 2014). Communication plays a crucial role in the coordination of actions. Especially rich informal communication has been identified as one of the most important sources of resilient system performance (Roe & Schulman, 2008). Regular information updates to other team members help to create and maintain a shared understanding of problems and the actions needed to tackle them (Kontogiannis & Malakis, 2013). Thus, accurate information updates should be provided regularly and on time (Gittell & Weiss, 2004).

33

While previous researchers emphasized the importance of effective communication for successful coordination, they also found that geographically distributed teams face greater obstacles in sharing information effectively. Since communication between distributed teams is often technology-mediated, the information flows in these processes are restricted (e.g. number of communication lines) and the updating of information suffers from delays (Salas, Burke, & Samman, 2001). As Hinds & McGrath (2008) describe, distributed work settings lead to less informal and spontaneous communication in comparison to teams that are collocated. People working at different locations will also have different information assumptions, preferences and constraints (Vlaar et al., 2008). Consequently, information is often distributed unevenly and communication patterns can be quite unpredictable (Powell, Piccoli, & Ives, 2004). Moreover, since information flows and format are mediated by technology, important visual and social cues associated with traditional face-to-face interaction methods that help to interpret communication and team members' actions are absent (Fiore, Salas, Cuevas, & Bowers, 2003). In short, challenges of understanding and communication are more salient in a network of diverse teams, which could result in the development of a different framing of situations.

It is therefore important that the communicating parties can reach at least a congruent or compatible shared understanding during non-routine situations, (Fiore et al., 2003). Following Wolbers & Boersma (2013), we see this act of creating a sufficiently shared understanding as a process of sensemaking. Sensemaking means that actors try to understand events that are novel, ambiguous or contrary to expectations. They deal with this ambiguity or uncertainty by creating plausible interpretations of reality through the extraction of cues from their environment to create an initial sense of the situation (Maitlis, 2005; Maitlis & Christianson, 2014; Sandberg & Tsoukas, 2014; Weick, Sutcliffe, & Obstfeld, 2005). Cues trigger sensemaking as they indicate a discrepancy in the ongoing flow of events, which creates uncertainty about how to act. Actors then try to interpret and explain these surprising events by placing these cues in a mental model or frames of roles, rules, procedures and authority relations (Weick, 1993). These frames thus play an important role in terms of coordination as they trigger specific activities and expectations regarding the behaviour of others (Cornelissen et al., 2014). Finally, the sense made of the situation has to be put into action, to see whether it restores the interrupted event or if it is necessary to revise the interpretation. Sensemaking is therefore essentially an episodic process that occurs from the moment organizational activities are interrupted until they are restored or permanently interrupted and contains three recurrent steps: noticing and bracketing cues from the environment, creating interpretations and action taking (Maitlis & Christianson, 2014; Sandberg & Tsoukas, 2014).

Sensemaking is a social process because actors interpret their environment in and through interactions with each other, thereby constructing shared accounts that allow them to comprehend the world and act collectively (Maitlis, 2005). Actors can therefore influence the sensemaking and meaning construction of others, a process that is called *sensegiving* (Gioia & Chittipeddi, 1991). Actors can also actively demand information and clarification, which is called



sensedemanding (Vlaar et al., 2008). As Cornelissen et al. (2014) put it, successful or failed coordination depends on how actors individually and collectively frame and reframe situations as a basis for action. These accounts don't have to be completely overlapping, but they should be equivalent enough to allow coordinated action (Maitlis & Christianson, 2014). However, the creation of a shared understanding is a difficult task that requires much effort and interaction (Bechky, 2003). The responses to violated expectations or ambiguous events depend on a variety of factors, e.g. individual, social, or organizational identity and personal and strategic goals (Maitlis & Christianson, 2014). This means that sensemaking is tied to individuals and that meaning in organizations is often contested because of the different positions, interests and backgrounds of actors (Brown, Stacey, & Nandhakumar, 2008).

34

To sum up, coordination in a network of diverse teams requires both effective information sharing and acts of collective sensemaking in order to create a sufficient shared understanding of the task situation. In this study we therefore combined Dynamic Network Analysis to capture the flows of information with a qualitative analysis of how this information is processed by the actors. In the next section we will explain how we gathered and analyzed the data for both the DNA and the sensemaking process and how we combined both methods.

3. Research methodology

We obtained recordings of all telephone conversations between all actors involved in the disruption. From these recordings, we selected the calls in which information on the switches and tracks was shared between actors. These recordings were transcribed (156 telephone calls in total). In addition, we carried out 9 in–depth interviews with actors involved in the case. Respondents were selected on the basis of their different roles and their geographically different locations. The interviews were used to reconstruct the events of the day from their respective locations. All interviews were transcribed. We also studied all relevant written documents, such as shift reports, e-mail conversations and logs. Finally, we attended a meeting during which actors reconstructed the day and shared their perspectives on the events. We observed this meeting and took detailed notes.

In order to reconstruct the network, it is necessary to know "who talks to whom and at what time". The telephone recordings offer rich and complete network data. Most of the files included information on the specific actors communicating and the time of communication. We transcribed the recordings and then translated them into numerical data. Using these data, we created an edge list containing the sources and targets of information flows and the time of communication. The telephone conversations don't cover the communication between actors located in the same room. The interviews and documents fill in this data-gap.

Next, we created six time slices, each lasting half an hour, following the example of Wolbers et al. (2013). Comparison of the different time slices shows how the network evolved over time. We found that a thirty-minute time interval offered us enough detail to show the general communication dynamics. We also created a two-mode network that shows which actors (mode 1) were involved during certain time periods (mode 2) of the process. The two-mode network was recorded as an incidence matrix, marking the presence (1) or absence (0) of actors in the different time periods (seen as events). The relationship between the two modes shows how many actors were actively communicating during each specific period of time. To show the relative importance of a time slice, we divided the number of actors in a time slice by the maximum number of actors (Borgatti & Halgin, 2011). This two-mode analysis required us to use time slices of fifteen



minutes in order to obtain a more detailed picture of the network development. We used the software package ORA¹ to structure the data.

35

The metrics from the DNA form the backbone for the analysis of the sensemaking process. To this end, we performed a qualitative analysis of the telephone conversations. This allowed us to identify which frames emerged, persisted or disappeared throughout the day, and how that was caused by both sensegiving and sensedemanding activities. First, we coded cues or occurrences that interrupted the expectations of actors regarding normal work practices. This is where actors collect and bracket information to get an initial sense of the interrupted situation (Sandberg & Tsoukas, 2014). We then focused on how these events were categorized as interruptions to define a specific situation. Following Cornelissen et al (2014), we coded words and expressions within communication that cued or prompted a cognitive or schema of interpretation. In this step we also looked for the factors influencing sensemaking as mentioned in the literature, i.e. identity and emotions. In the final step, we identified the actions taken by actors based on the framing of the interrupted situation and how this fed into the next phase. This allowed us to detect whether and how frames are updated with the help of new information.

4. Introduction to the situation

The Dutch railway system is managed by the government-owned organization ProRail, which manages the maintenance of the railway network, assigns capacity to the train operating companies (TOC) and monitors and controls all train movements. Maintenance has been outsourced to contractors, but is monitored by ProRail's track managers and track inspectors. Railway traffic is controlled by thirteen regional traffic control centres. Regional traffic controllers optimize traffic flows within their own region and train dispatchers are responsible for safe rail traffic on the sections assigned to them. The management of the railway system is decentralized, with considerable local autonomy. Over the years, this has led to problems with local optimization and working at cross-purposes. A national control room, the Operational Control Centre Rail (OCCR), was established in 2010 to overcome such problems. In the OCCR, ProRail and Dutch Railways (by far the largest TOC in the Netherlands) monitor the railway system at the national level. We present the main actors in the Dutch railway system in Table 1².

Table 1. The main actors involved in the case and a description of their role

Role	Abbreviation	Role description
Track Manager	WD 2 AM	Is responsible for the quality of the railway infrastructure in order to assure safe usage
Track Inspector	-	Supports the track manager by monitoring deviations and consulting him on corrective measures





36

Regional Traffic	Traffic	Is responsible for the optimization of rail traffic flows in specific		
Controller	Control	geographical areas.		
Train Dispatcher	-	Is responsible for the safe allocation of railway tracks to trains,		
		primarily by using signalling and controlling switches		
National Asset Manager	RIIB	Monitors incidents, malfunctions and maintenance work and their		
Coordinator		impact on railway traffic at national level in the OCCR		
National Traffic	RLVL	Manages railway traffic at national level in the OCCR		
Coordinator				
National Traffic	LVL	Monitors the railway traffic on the main corridors of the railway system		
Controller		in the OCCR		
Power switching and	SMC	Takes calls on malfunctioning infrastructure and reports them to the		
monitoring centre		contractors		
National Train Operating	LBC	Manages the train operations for Dutch Railways at national level in the		
Coordinator		OCCR.		
Team Leader	TL	Team leader of the regional traffic control centres		
Node Coordinator	NC	Manages the shunting of trains at the large stations		

We began our study when a regular inspection was conducted by the contractor in area A on February 19th, 2014. The contractor noticed that two rail tracks did not meet the safety standards defined by ProRail. This did not mean that there was an immediately unsafe situation, but action was required to assess the situation. The contractor informed the track inspector about these deviations at 8:30. At the same moment the track inspector was reading his monthly reports on four double switches (2 in area A and 2 in area B), which had been showing deviations from safety standards for some time. These switches were being monitored on a monthly basis. Large-scale renewal of switches had been scheduled for some years, but they had been postponed due to a lack of funds. Subsequently, the track team started to deviate from their own safety rules and had to increasingly rely on their own expert judgments. Audits conducted by the Human Environment and Transport Inspectorate, in which they rebuked the maintenance team for not following their own rules, served as a wake-up call. This made the team aware of their own behaviour and changed their perspective on how to apply safety standards. Consequently, the track inspector and track manager decided that the switches and tracks should immediately be taken out of service and that large-scale renewal was the only viable option left.

The formal procedures prescribe that train dispatchers should be notified immediately in the event that rail infrastructure is no longer safe to be used. This allows them to immediately take the required safety measures to prevent trains from running over the designated switches and tracks. The SMC should provide the train dispatchers with a specific reference number (RVO number), which is also used by the contractor. In view of the huge impact of their decision on the train service, the track inspector and track manager decided that the switches and tracks could be used until 18:00 to give themselves and others some preparation time. Hence, they decided to issue an early warning to the OCCR, to let them coordinate the whole process. As the track inspector explained: "In my opinion when you call the OCCR, which is our big institute, the coordination centre, they will manage things. They will make sure that the loop is closed and the train dispatchers are informed."



However, the train dispatchers were not officially informed about the switches and tracks until just half an hour before the 18:00 deadline. Minutes before the deadline, the train dispatcher in area A deemed it necessary to suspend all rail traffic in the middle of rush hour. We will analyze the events leading up to this decision.

37

5. Identifying key moments and actors in the process

We start our analysis by making a reconstruction of the flows of information between the different teams and organizations leading up to the decision. The quantitative network analysis acts as a first stage in our research to identify key moments and actors in the process, which serve as important starting points for a more in-depth qualitative analysis of how the information was processed. We identified a total of 156 instances of information sharing among 40 actors. To grasp the dynamics in the spreading of information we created six time slices of half an hour each (from 15:15 until 18:15). Each time slice shows all the information exchanges between actors or nodes in that period. Network graphs of each time slice, showing the development of the communication network over time, are presented in Figures 4 through 9. In the figures each node represents an individual performing a specific role in the process. The round nodes are actors of traffic management, the square nodes are asset management, triangular nodes are Dutch Railways and the diamond-shaped nodes are contractors. The arrows show who provided whom with information during that specific time period.

We then used several network metrics to quantitatively assess the development of the network over time. As Figure 1 shows, the number of actors involved and interactions fluctuated throughout the process, with a peak in the number of interactions at time slice 6 (17:45-18:14). The spike in the number of actors involved and information exchange between time slices 2 and 3 (15:45-16:44), as well as the sudden drop at T4 (16:45-17:14), are especially remarkable and need further investigation.



Figure 1: Number of actors and interactions throughout the process.

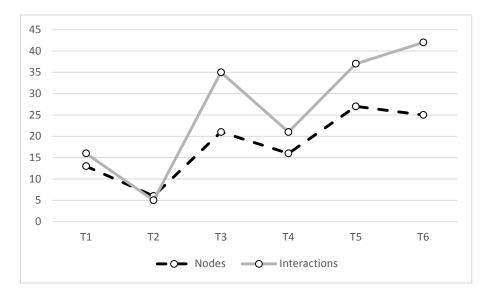


Figure 2 shows the density and betweenness centralization scores of the networks. Density describes the number of links between nodes as opposed to the maximum number of linkages possible. A dense communication structure enables a free flow of information between actors and can therefore facilitate coordination. Furthermore, a dense network also gives actors more opportunities to engage in sensemaking dialogue with others. As Figure 2 shows, density increased slightly during T1 - T2, but then fell to five percent at T5. Overall, the density is very low, which shows that many actors were not directly communicating with each other, i.e. the network was rather sparse, resulting in long communication lines. Betweenness centrality measures the extent to which a particular node lies in-between the other nodes in the network. The more central an actor is, the more control he or she has over information flows through the network and the more able to coordinate group processes (Hossain, Wu, & Chung, 2006). Networks with a high betweenness centralization thus have one node or a small group of nodes that have more potential to control the flows of information. Figure 2 shows that the network features high centralization at T1 and T2, before becoming more decentralized in the following time periods. The overall low percentages as opposed to the theoretical maximum indicate that there was little potential for a single actor or a small group to control the information flows. This was confirmed by one of the actors.

National Coordinator Rail: "It is true that everyone had received some information, but they were just bits and pieces of information. We all knew that something was going on, but there was no one in control of the process."



25,00% 20,00% 15,00% O 10,00% 0 5,00% 0,00% Τ1 Τ2 Т3 Т4 Τ5 Τ6 Density Centralization Betweenness

Figure 2: Density and betweenness centralization of the network over time.

It is also important to identify the most central nodes or actors in each time slice. Table 2 shows the three most central actors based on their degree and betweenness centralities. Although there are differences in the rankings between the time slices, some actors show a high level of consistency in terms of centrality. These are the National Asset Manager Coordinator (RIIB 2), National Traffic Controller (LVL 1), and the National Traffic Coordinator (RLVL) in the OCCR and the Regional Traffic Controller of area A. Their consistency can be seen as an indication of their ability to digest and distribute information in different time periods (Wolbers et al., 2013). As such their central position in the network makes them important in terms of sensedemanding and sensegiving and we should therefore follow up on the role of these actors in the sensemaking process.

Table 2.

Time Slice Degree		Betweenness	
T1	1. RIIB 2	1. RIIB 2	
(15:15-15:44)	2. RLVL	2. RLVL	
	3. WD 2 AM	3. LBC	
T2	1. RIIB 2	1. RIIB 2	
(15:45-16:14)	2.	2.	
	3.	3.	
Т3	1. Traffic Control A	1. Traffic Control A	
(16:15-16:44)	2. RLVL	2. LVL 1	
	3. LVL 1	3. RIIB 2	
T4	1. RIIB 2	1. Traffic Control A	
(16:45-17:14)	2. Traffic Control A	2. LVL 1	

The most central actors per time slice in terms of degree and betweenness centrality



	3. LVL 1	3. RLVL
T5	1. WD RBI VL	1. WD RBI VL
(17:15-17:44)	2. RIIB 2	2. RLVL
	3. RLVL	3. RIIB 2
T6	1. RLVL	1. RLVL
(17:45-18:14)	2. LVL 1	2. Train Dispatcher A1
	3. RIIB 2	3. RIIB 2

Finally, we created a two-mode network on the basis of time slices of fifteen minutes to identify the critical moments of coordination in more detail. Critical periods are the ones when many actors are connected together and information can be shared to create a common understanding. Figure 3 shows the time slices ordered according to their normalized degree and betweenness centrality. Degree centrality shows the number of direct ties that a node has. In this case nodes are the time slices and direct ties indicate the number of actors sharing information during that time period. For betweenness centrality calculations, we follow Wolbers et al., (2013), by understanding time slices with a high betweenness centrality as critical periods in which actors could relay information to others since they were only linked to each other at that time period.

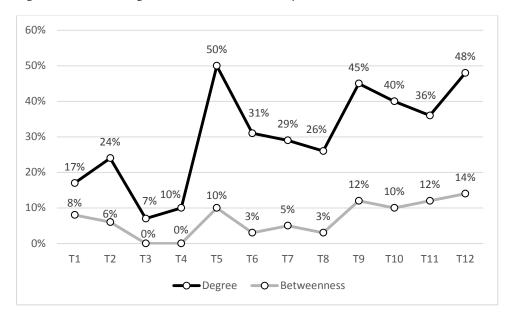


Figure 3: Time slices degree and betweenness centrality in a two-mode network

Figure 3 shows that time slice 5 (16:15-16:29) features the highest degree centrality, with half of the actors involved during this time period. This means that the spike in the number of actors communicating occurred quite early on in the process. The large gap between the degree centrality of T4 and T5, represents a sudden increase in the number of actors involved during T5, as could also be seen in Figure 1. During time slices T6 and T8 (16:30-17:14) there is a drop in the number of actors communicating, with the time slices T9-T12 (17:15-18:14) showing once again a large number of actors present in these time periods. The betweenness scores show that time slices 5 and 9-12 were critical periods of information sharing and collective sensemaking. We

used these critical periods to divide the whole process into specific episodes of collective sensemaking to study how actors make sense of a situation, the actions they subsequently undertake, and the revisions that may be made to these interpretations.

41

```
Figure 4: Time Slice 1 (15:15-15:44)
```

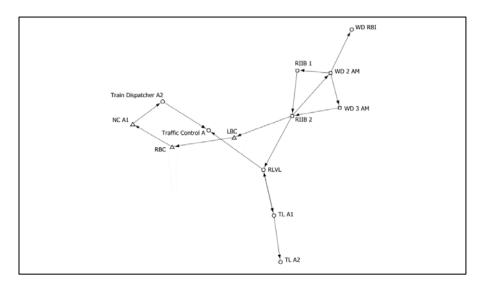


Figure 5: Time Slice 2 (15:45-16:14)

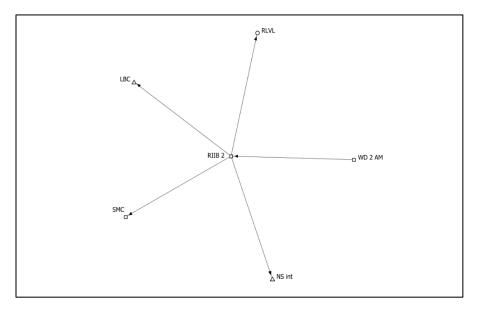




Figure 6: Time Slice 3 (16:15-16:44)

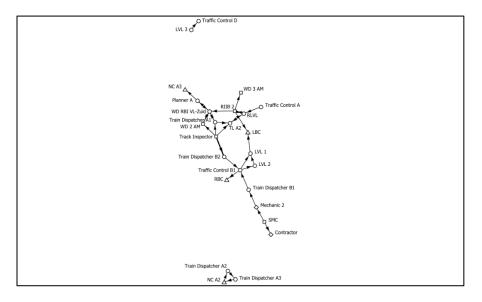
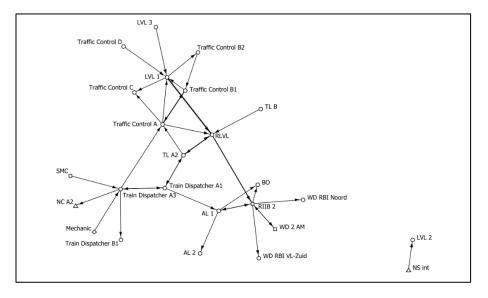


Figure 7: Time Slice 4 (16:45-17:14)



😳 👰 👖 University of Bamberg Press

Figure 8: Time Slice 5 (17:15-17:44)

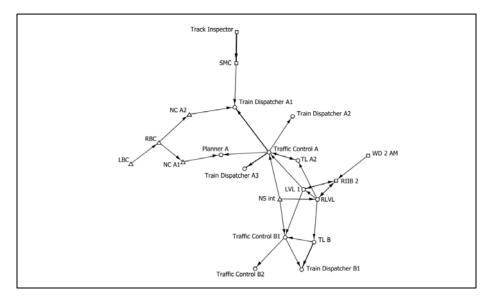
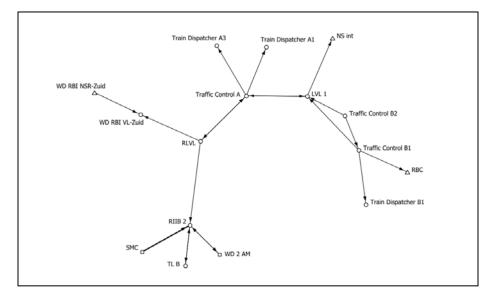


Figure 9: Time Slice 6 (17:45-18:14)



6. Making sense of the decision to stop the train service

Having covered the structural and quantitative features, it is now time to turn to the content of the communication, i.e. the sensemaking processes. Table 3 describes the process leading to the train dispatchers' decision to stop the train service. This table is based on the one Cornelissen et al. (2014) developed for their analysis of sensemaking in the Stockwell Shooting. Using the findings from the DNA, we divided the process into three episodes. The first episode started with the first phone call from the Track Manager to the Asset Management Coordinator (RIIB) in the OCCR



and ended at time slice four (Figures 3, time 16:14) when the schematics with all the details were sent to the OCCR. Episode 2 started at T5 (16:15), when there was a sudden peak in the number of actors and interactions, marking the start of the official procedure. The second episode ended at T8 (17:14), when it was discovered that no one had taken responsibility to inform the train dispatchers. The third episode consists of time slice T9-12 (17:15-18:14) during which there was considerable communication. It started with the Track Inspector informing the train dispatchers and ended with the decision by the train dispatchers in area A to suspend the rail traffic during rush hour. For each episode we looked at how the key actors (as identified in Table 2) tried to make sense of the disrupting events or how they shaped the meaning construction of others (sensegiving). The last column describes the actions that followed from the initial sense made by the key actors, from which a new cycle of sensemaking commenced.

44

Table 3.

Overview of the episodes of sensemaking among key actors following the decision to take several rail tracks and switches out of service, and outcomes.

Time	Event	Key Actor(s)	Sensemaking	Actions/ Outcome
08:30	The Track Inspector receives the information that two rail tracks do not meet the safety standards, while reading the monthly maintenance reports on four switches which have deviated from the standard for quite some time.	Track Inspector	The Track Inspector feels that he can no longer look away and that concrete measures have to be taken, given the recent audits by the inspectorate and the worsened measurement results for the switches.	The Track Inspector decides to consult with his superior, the Track Manager.
10:30 - 13:00	The Track Inspector discusses the measurement results with the Track Manager.	Track Inspector and Track Manager	After a long debate the Track Inspector and Track Manager conclude that it is too great a risk to continue using the switches and tracks. Hence, they should be taken out of service, but not immediately given the impact this would have on the train service.	The Track Inspector and Track Manager start giving the other parties in the rail system an early warning that the switches and tracks will be taken out of service at 18:00.
Episode 1	I: An early warning to the O	CCR		
15:19	The Track Manager (WD 2 AM) gives an early warning to the Asset Management Coordinator in the OCCR (RIIB).	Track Manager and RIIB	The RIIB was told that there was a very serious situation which would have a huge impact on the train service for which he used the term red flag often: "While you are seated, I want to share something with you (). We have four red flags at this moment (in area A) and it's pretty serious. There have been inspections last night, which showed major deviations from standard. In terms of responsibility we have to plant a red flag now."	The RIIB hands this information over to his colleague working the next shift (RIIB 2).
15:27	The RIIB 2 asks for	Track	The RIIB does not hesitate to	The RIIB warns his



	· c · ·	1	1.1.1.1.1	11 1 0 0 0 0 0
	more information on	Manager and	abide by the track team's	colleagues in the OCCR of
	the situation from the	RIIB 2	decision and wants to stay in	Traffic Control and Dutch
	Track Manager and		control of the situation: "It's just	Railways (RLVL and RLBC).
	schematics showing		a fact that this red flag will be	
	which switches and		planted, but when we have more	
	tracks should be taken		information we will be able to	
	out of service.		prepare our logistics."	
15:30	The RLVL calls the	RLVL and	The RLVL feels that there is still	The RLVL tells the Team
	Team Leader of Traffic	Team Leader	not enough information to justify	Leader to keep his eyes and
	control area A.		alarming the train dispatchers:	ears open, without letting the
			"We don't know exactly what is	train dispatchers know
			going on and why, so we first want	anything.
			to gather more information.	
			Because imagine if it (red flag -	
			authors) isn't necessary, then we	
			would be making a lot of fuss about	
			nothing, and I would regret that."	
15:41	Nevertheless, the	Regional	Both agree that since this is a	Both the Regional Traffic
13.41	information that a red	Traffic	safety issue, the train dispatcher	Controller and the RLVL still
			should have been called first and	believe it to be a regular
	flag will be planted in	Controller and	should have been called first and that the OCCR shouldn't be the	situation in which a
	the rail tracks reaches	RLVL		mechanic has judged the
	the regional control		first in the line of	switches and rail track as no
	centre of Area A.		communication. They also find it	longer safe and that the train
			strange that trains are still	dispatcher will be called
			running over the switches and	anytime soon.
			tracks despite the apparent safety	
			risks.	
15:57	The RIIB receives	RIIB and	The Track Manager once more	The RIIB appreciates the
	schematics with details	Track	warns that there are safety risks	postponement of the red
	on the four switches	Manager	and that they actually should	flags in order to keep the
	and two tracks and	-	have acted immediately, but that	train service in control. He
	discusses them with the		they have given a deferment until	shares the latest information
	Track Manager.		6 pm: "You know they have been	with his colleagues in the
	i i delle i i i di i delle i i delle i i delle		running (over the switches and	OCCR during the standard
			tracks) all morning, so I expect	meeting at the beginning of
			them to hold for another couple of	their shifts.
			hours. However, if the Inspectorate	then sints.
			· ·	
			saw these values, we would get a big	
T 1 2		1	fine."	
Episode 2	2: The official procedure is s	tarted		
16:18-	The Track Inspector	Track	The Track Inspector enumerates	Based on advice from the
16:43	calls the SMC to start	Inspector and	which switches and tracks should	SMC it is decided to follow
	the official procedure.	SMC	no longer be used after 6 pm and	the simpler RVO procedure,
				- · ·
	r i r i r		that the surrounding switches	instead of the more time-
	I I I I I I I I I I I I I I I I I I I		that the surrounding switches should be locked to prevent	
	r r r r		should be locked to prevent	consuming BUTA procedure,
	I		should be locked to prevent trains from passing over the	consuming BUTA procedure, the latter being the normal
	I		should be locked to prevent trains from passing over the switches. When the SMC asks	consuming BUTA procedure, the latter being the normal procedure in the case of
	I		should be locked to prevent trains from passing over the switches. When the SMC asks who will inform the train	consuming BUTA procedure, the latter being the normal procedure in the case of deferred maintenance work.
	I		should be locked to prevent trains from passing over the switches. When the SMC asks who will inform the train dispatchers, the Track Inspector	consuming BUTA procedure, the latter being the normal procedure in the case of deferred maintenance work. In contrast to what the RVO
			should be locked to prevent trains from passing over the switches. When the SMC asks who will inform the train dispatchers, the Track Inspector states that they have informed	consuming BUTA procedure, the latter being the normal procedure in the case of deferred maintenance work. In contrast to what the RVO procedure prescribes, the
			should be locked to prevent trains from passing over the switches. When the SMC asks who will inform the train dispatchers, the Track Inspector states that they have informed the OCCR and thus the train	consuming BUTA procedure, the latter being the normal procedure in the case of deferred maintenance work. In contrast to what the RVO procedure prescribes, the SMC believes they have no
			should be locked to prevent trains from passing over the switches. When the SMC asks who will inform the train dispatchers, the Track Inspector states that they have informed the OCCR and thus the train dispatchers should be aware of	consuming BUTA procedure, the latter being the normal procedure in the case of deferred maintenance work. In contrast to what the RVO procedure prescribes, the SMC believes they have no role in informing the train
			should be locked to prevent trains from passing over the switches. When the SMC asks who will inform the train dispatchers, the Track Inspector states that they have informed the OCCR and thus the train dispatchers should be aware of the situation and preparations	consuming BUTA procedure, the latter being the normal procedure in the case of deferred maintenance work. In contrast to what the RVO procedure prescribes, the SMC believes they have no role in informing the train dispatchers about the
			should be locked to prevent trains from passing over the switches. When the SMC asks who will inform the train dispatchers, the Track Inspector states that they have informed the OCCR and thus the train dispatchers should be aware of	consuming BUTA procedure, the latter being the normal procedure in the case of deferred maintenance work. In contrast to what the RVO procedure prescribes, the SMC believes they have no role in informing the train

University of Bamberg Press

16.00		D 1		
16:23- 16:29	Once again information on the red flags reaches the traffic control centres of areas A and B from the train operating companies. Both regional traffic control centres are surprised to receive this information indirectly and to hear that the red flag has been deferred until 6 pm.	Regional Traffic Controllers of areas A & B and the National Traffic Controller (LVL).	The National Traffic Controller assures the regional traffic controllers that the normal RVO procedure will be followed: "We expect a phone call from you later on that the train dispatchers have been informed on what will be taken out of service at 6 pm. I just received a whole bunch of information, but said sorry let them speak with the train dispatcher."	The RLVL and LVL feel that they have no role in the process until the train dispatchers have been informed. They therefore decide not to communicate with the regional traffic controllers until the train dispatchers have been informed and it is clear which switches should be taken out of service.
16:29	By now the train dispatchers in area A are starting to look for confirmation of the 'troubling messages' they have received about several red flags with the SMC	Train Dispatcher and SMC	The SMC can't give the train dispatcher more information and instead blames the train dispatcher for acting on rumours. He assures the train dispatcher that official procedures and lines of communication will be followed.	The train dispatchers have the feeling that, given the many rumours, other actors have more information on the switches and tracks and that they are intentionally being excluded from the process: "I got the impression that everyone knew what was going on and we, the train dispatchers, knew nothing! Who is responsible for safety? And how is it possible that we can use the switches until 6 pm?"
16:30	The RIIB asks the Back Office of ProRail to make a logging in the communication system with the exact numbers of the switches and tracks that have to be taken out of service, which can be read by the regional traffic controllers.	Regional Traffic Controllers, Train Dispatchers, National Traffic Controller	The regional traffic control rooms are still in doubt as to whether the information in the communication system is correct and if so, in which position the switches will be locked. The latter is of great importance in terms of rail capacity. Hence, they find it difficult to formulate a contingency plan. The train dispatchers in area A even show reluctance to seek solutions, as long as they are not informed.	Given the high amount of uncertainty it is decided to prepare firm measures in order to stay in control of the train service.
17:08	After waiting and inquiring with the regional control rooms if they have received more details on the red flags, the RLVL urges the RIIB to ask the SMC when they will inform the train dispatchers.	RIIB and SMC	Here there is a clash between the two different frames of the situation held by the SMC and the RIIB. While the RIIB believes that the SMC will inform the train dispatchers in accordance with formal procedures, the SMC is under the impression that the OCCR has already informed the train dispatchers.	Both parties believe they are not authorized to impose restrictions on the usage of the switches and tracks. They conclude that the Track Inspector or a contractor does have the authority and therefore should do the job. The RIIB calls the Track Manager to let the Track Inspector inform the train dispatchers.
Episode 3	3: The train service is stoppe	d	1	*
17:27	The Track Inspector calls a train dispatcher in area A to inform her	Train Dispatcher area A and	Since the train dispatchers have been using the switches and tracks for the last couple of hours	The train dispatchers in area A decide not to cooperate and continue to operate the



	Cut :: 11	T 1	.1 1 1	· 1 1. 1 471
	of the situation. The	Track	they believe that there is no	switches and tracks. The
	Track Inspector	Inspector	immediate risk and therefore do	Track Inspector is told to get
	mentions the switches		not feel obliged to cooperate.	in contact with the Team
	and tracks that should		Cooperating is also seen as an	Leader of area A.
	be taken out of service		invitation to the track team to let	
	at 18:00 and indicates		them deviate from the	
	that the RVOs will be		procedures more often.	
	provided shortly. He		Moreover, the Track Inspector is	
	also emphasizes that		not seen as an expert who can tell	
	there are safety issues		them to take the rail	
	concerning the switches		infrastructure out of service:	
	and tracks.		"Only experts can tell me if there is	
			something wrong with the	
			infrastructure (). We need to hear	
			it from an expert, which is a	
			mechanic or the SMC."	
17:30	The Track Inspector	Train	For the train dispatcher it is	Immediately after the phone
-	calls a train dispatcher	Dispatcher	inconceivable that the red flags	call from the Track Inspector,
	in area B to inform him	area B and	have been deferred until 18:00 on	the train dispatcher in area B
	of the situation. Once	Track	the basis of its impact on the	decides to take the switches
	more, the Track	Inspector	train service and workload of the	out of service. In other words:
	Inspector says the	mpector	operators, thereby giving less	30 minutes before the deadline.
	switches that should be		priority to the role of safety. The	deadline.
	taken out of service at		train dispatcher feels it is too	
	18:00 and that the RVOs		great a risk to let another train	
	will be provided shortly.		pass over one of the switches,	
	He also mentions that			
			given the information provided	
	there are safety issues		by the Track Inspector.	
	with the switches and			
	that all approach			
	switches need to be			
	locked.			
17:40	A Regional Manager	Regional	The Regional Manager asks the	The train dispatcher tells the
	(WD VL RBI) calls the	Manager and	train dispatcher what they need	Regional Manager to get in
	Team Leader of area A,	Train	to take the switches and tracks	contact with the team leader
	but gets put through to	Dispatcher	out of service at 18:00. They are,	as she refuses to cooperate
	one of the train		however, unable to create a	
	dispatchers (A1).		shared understanding of the	
			situation. The train dispatcher	
			expresses a lot of negative	
			emotions, as she feels they are	
			being left on their own: "The	
			whole course of events is flawed and	
			everyone is just actively cooperating.	
			<i>It</i> (taking the switches and tracks	
			out of service) should happen no	
			matter what. This is just	
			ridiculous!"	
17:47	A mechanic calls a train	Mechanic and	The train dispatcher repeatedly	The train dispatchers see the
1/.7/		Train	asks whether he can use the	mechanic as an expert on
	dispatcher in area A to		switch since a train is	whose judgement they
	tell him that two	Dispatcher in		should act. However, since the mechanic also can't
	switches have to be	area A	approaching it, but the mechanic	
	taken out of service		can't give any absolute certainty.	provide exact details, the train
	because they don't		Given the high amount of	dispatcher decides to let the
	meet safety standards.		uncertainty the train dispatcher	train make an emergency
	However, the		is no longer certain whether the	stop as he believes it is no



17.54	information he received from the SMC is very sketchy and he is still unsure in what position the switches should be locked at 6 pm. At that moment a train approaches one of the switches mentioned by the mechanic.	Train	switches in his area of control are safe to be operated.	longer safe.
17:54	The train dispatcher in area A calls the SMC to check the information he received from the mechanic.	Train Dispatchers area A and SMC	The SMC assures the train dispatcher that the message on the switches and tracks comes from an expert, the Track Inspector. Nevertheless, the train dispatchers feel that there is too much uncertainty regarding which switches are safe and which ones are not, and that they are thus unable to guarantee safe rail traffic. Train dispatcher: "Look, a situation is safe or unsafe! How is it possible that the people responsible for safety know nothing, at least not officially?"	The dispatchers once more reject the Track Inspector as an expert, along with his information. They decide to suspend all rail traffic around the two major train stations in their area of control until they receive the correct information from a contractor, along with the official reference numbers, according to formal procedures. Consequently, there are no services between various main cities during rush hour.

7. Discussion

As the summaries in Table 3 show, even though it was rooted in good intentions, the track team's decision to give an early warning to the OCCR created an ambiguous situation for the other actors in the system. The early warning violated expectations in several ways. Firstly, an early warning is not a regular practice in the Dutch railway sector. Secondly, although the track team designated the situation as a 'red flag', they also allowed a six-hour delay. This sent a contradictory message. Thirdly, informing the OCCR created a top-down flow of information, which deviated from the formalized bottom-up approach for maintenance work. In such situations people have to ask themselves and others: "what is going on?" As the case has shown, the term 'red flag' played a very important role in the sensemaking process. A red flag is jargon for a situation in which the safe usage of a railway track or switch can no longer be guaranteed and so trains are forbidden to run over the track or switch. By framing their actions as placing several red flags the track team thus created the impression of an immediate safety risk. As one of the managers explained: "A red flag can be like a red rag to a bull. A red flag means an unsafe situation".

Labels, like the term red flag, carry their own implications for action. They focus attention and shrink the number of possibilities as to what is occurring (Weick, 2001). In this case the term red flag triggered a routine procedure in which the train dispatchers should take the lead according to formal procedures and be informed by a mechanic or the SMC. This frame was dominant among the actors in the OCCR throughout the entire process and was reinforced through their communication and actions. For instance, there was a strong commitment to restoring action to familiar practices, i.e. to make sure that the train dispatchers were officially



notified by the SMC or a mechanic in order to start the official procedure. This frame was also shared with the regional traffic control centres. Even when the regional traffic control centres confronted the national traffic controllers with the absence of an official notification and the contradictory signals they had received, the national traffic controllers repeatedly reinforced the frame of a routine procedure. In fact, they decided to reduce communication with the regional control centres (as could be seen in figure 1, fourth time slice) when confusion started to increase, agitation grew among the regional operators, and communication became mainly focused on blaming instead of problem solving.

49

The dominance of the frame also explains why the National Asset Management Coordinator and the National Traffic Control Coordinator did not use their central position in the network (Table 2) to provide others with this crucial information, despite them having full details on the switches and tracks. They simply did not believe that it was their role, or that they had the authority to do so. Instead, communication and actions were aimed at restoring standard procedures, which conflicted with the intentions of the track team for an improvised course of action with the OCCR coordinating the process and informing the regional control centres. The latter framing of the situation was also shared with the SMC by the track inspector. As a result of these different interpretations of the situation, actors started to make wrong assumptions about what others knew and which actions they would take. Consequently, the task of informing the train dispatchers was not assigned to anyone. In addition, the strategy of waiting until the train dispatchers had been officially notified was severely undermined by the many rumours that were circulating, because other actors in the system were checking, updating and revising their sense of events. The time slices show that the train dispatchers and regional traffic controllers in areas A and B were approached several times by train operating companies seeking confirmation of the 'rumours' they had heard about the red flags (Figures 4 through 9).

However, the train dispatchers and regional traffic controllers could not officially confirm any information to the train operating companies, as they had still not been officially notified of the situation. The sensedemanding of the train operating companies caused a chain of reactions, which explains the sudden increase in the number of interactions between time slices 2 and 3 (figure 1). More and more actors became involved and information on the red flags spread through the network uncoordinatedly. With information being dispersed among people and locations, sensemaking became fragmented, i.e. diverse accounts of the situation existed among the actors in the railway system. As a result, the train dispatchers felt isolated and lost grasp of what was happening. Train dispatchers rely on a strong dichotomy between safe or unsafe, as they are held responsible for safe operation. Hence, for them it is very difficult to understand that they are running trains over a piece of infrastructure, the safety of which cannot be guaranteed. Although they knew that there were issues with the safety of some switches and tracks, they had not received any official information or a reference number, and therefore they could not fulfil their role.

What explains the difference in response between the train dispatchers in areas A and B? The telephone conversations revealed that there were considerable negative emotions among the train dispatchers in area A, and this negativity increased during the day. These emotions were fuelled by the fact that critical information was not shared with them. This was not only seen as a threat to their social identity, but also created a state of anxiety which was widely shared among the train dispatchers in the control room. The literature on sensemaking points to the importance of emotions (Maitlis & Sonenshein, 2010; Maitlis, Vogus, & Lawrence, 2013; Maitlis & Christianson, 2014). These studies show that emotions are an important factor in individual and collective sensemaking. Negative emotions, in particular, are contagious and can easily spread



among group members (Bartunek, Rousseau, Rudolph, & DePalma, 2006). In this case, a collective belief that emerged among the train dispatchers of area A was that non-compliance and strictly following procedures was the best course of action. Hence, they continued to operate the switches and tracks and rejected the track inspector as an expert. Such negative emotions were less prominent in area B. An important explanatory difference is that area B had a team leader on-site, while in area A the team leader was on call. As the team leader of area B explained: "After receiving the phone call from the RLVL I was busy tempering emotions, saying 'Guys keep on going, don't get carried away by emotion because of this uncertainty about what we can and can't do. Make sure that the trains keep running!"

50

The lack of contextual information made it difficult for the team leader of area A, who was on call, to identify the specific coordination issues and to recognize the negative emotions emerging among his train dispatchers. In area A, the regional traffic controller played an important role in the line of communication between the train dispatchers and the OCCR, as can be seen in the graphs and Table 2. The regional traffic controller, however, was very busy with his preparations to adjust the train service and showed resistance in his communication. Therefore, national traffic control did not want to antagonize him. Instead, new actors who were able to circumvent the formal lines of communication, such as the regional manager, stepped in to help create some common ground between the track team and the train dispatchers and to mediate in their conflict. However, the regional manager failed to develop a congruent understanding of the situation with the train dispatcher and actually contributed to the growing negative emotions. In the end the lack of a common ground between the track team and the track team and the train dispatchers resulted in their dispatchers in both areas A and B not to comply (each in their own manner) with the track inspector's six o'clock deadline.

The unexpected split-second decision taken by the train dispatchers of area A to suspend the rail traffic, also cascaded into area B, where the dispatchers and regional traffic controllers were struggling to keep the traffic flowing. Large service cuts had to be made in order to cope with the reduced capacity in an orderly fashion. As a result, many passengers were stranded. Altogether, it took more than an hour for the train dispatchers in area A to receive the correct information and reference numbers so that they could gradually restart the train service. A nightly inspection of the switches by ProRail revealed that three out of the four switches could be put back into service by applying new broadened safety standards that were scheduled to enter into effect two months later.

8. Conclusion

We have demonstrated how and why the actors involved were unable to create a shared understanding on which to base coordinated action. The OCCR's framing of the situation as a normal procedure on the basis of the term 'red flag' and their desire to restore action to familiar practices was in conflict with the track team's intention to find an improvised way of managing the process. We have shown how these different understandings of the situation accumulated over time, leading to inconsistent actions, incorrect assumptions and a lack of effective communication. Our DNA results show how information spread among the actors in the system, rapidly and uncoordinatedly. Consequently, actors held different pieces of information and created fragmented accounts of the situation. We found that informal and indirect communication (sensedemanding) negatively influenced the process, as it increased uncertainty among the train dispatchers about the course of action to be followed and their role in the



University of Bamberg Press

process. We observed two different responses to this uncertainty and the time pressure: one in which procedures were strictly followed and the track inspector was excluded as an authority, which eventually resulted in the decision to stop the train service (area A), and one in which safety concerns triggered improvisation (area B).

The findings in this research confirm earlier work on networks of teams, in that there are additional challenges for effective coordinated action between multiple teams with a variety of skills, functions, and knowledge (Shuffler, Rico, & Salas, 2014; Zaccaro et al., 2012). In order for these teams to work together effectively, it is important to develop shared mental models on expected behaviour patterns concerning task procedures, team and team member behaviours and needs, and patterns of communication (Rentsch & Staniewicz, 2012). Shared mental models thus help individuals to choose actions that are coordinated with other team members. As we show in our study, failure to develop a common set of assumptions and expectations may lead to role violations, communication failures, and even conflicts between teams. Building shared mental models in a large system with many diverse teams can, however, be a challenge. It is therefore important to ensure that common understanding is established around a congruent framing of the situation through collective sensemaking (Cornelissen et al., 2014).

However, strict adherence to a framing can also have a negative outcome. Commitment to frames reduces the number of cues that are considered and so it ties actors to a certain repertoire of actions and assumptions regarding the behaviour of others (Cornelissen et al., 2014). In our case, adherence to the initial framing of the situation by the actors in the OCCR, and their attempts to restore procedures, along with the long and indirect lines of communication, created blind spots that led people to miss the signs that they were not dealing with a routine situation. Hence, it is important to be able to update frames when dealing with ambiguous events (Maitlis & Sonenshein, 2010). This particularly applies to networks of teams. As teams are geographically separated it is often difficult to quickly identify misunderstandings and prevent escalation. Hence, it is important that actors feel free to doubt and question the information they receive from their partners and to take the time to deliberate with them on the framing, instead of blaming each other for not following procedures or diminishing communication (Weick, 1993; Weick, 2005). This is not something that is easily achieved, but in the long run it can help to improve the adaptive capacity of the system.

Acknowledgement

This research was carried out as part of the ExploRail research programme, within the Managing Complex System Disruptions (MaCSyD) project. This project is co-funded by NWO and ProRail. Funding number 438-12-308



References

- Abbasi, A., & Kapucu, N. (2012). Structural dynamics of organizations during the evolution of interorganizational networks in disaster response. *Journal of Homeland Security and Emergency Management*, 9(1), article 23.
- Bartunek, J. M., Rousseau, D. M., Rudolph, J. W., & DePalma, J. A. (2006). On the receiving end sensemaking, emotion, and assessments of an organizational change initiated by others. *The Journal of Applied Behavioral Science*, 42(2), 182-206.
- Bechky, B. A. (2003). Sharing meaning across occupational communities: The transformation of understanding on a production floor. *Organization Science*, *14*(3), 312-330.
- Bigley, G. A., & Roberts, K. H. (2001). The incident command system: High-reliability organizing for complex and volatile task environments. *Academy of Management Journal*, 44(6), 1281-1299.
- Borgatti, S. P., & Halgin, D. (2011). Analyzing affiliation networks. In P. Carrington, & J. Scott (Eds.), *The sage handbook of social network analysis* (pp. 417-433). London: Sage Publications.
- Brown, A. D., Stacey, P., & Nandhakumar, J. (2008). Making sense of sensemaking narratives. *Human Relations*, 61(8), 1035-1062.
- Cornelissen, J. P., Mantere, S., & Vaara, E. (2014). The contraction of meaning: The combined effect of communication, emotions, and materiality on sensemaking in the stockwell shooting. *Journal of Management Studies*, 51 (5): 699-736.
- De Bruijne, M., & Van Eeten, M. (2007). Systems that should have failed: Critical infrastructure protection in an institutionally fragmented environment. *Journal of Contingencies and Crisis Management*, 15(1), 18-29.
- De Bruijne, M. (2006). Networked reliability: Institutional fragmentation and the reliability of service provision in critical infrastructures (PhD).
- Dekker, S. (2006). The field guide to understanding human error. Aldershot: Ashgate.
- Fiore, S. M., Salas, E., Cuevas, H. M., & Bowers, C. A. (2003). Distributed coordination space: Toward a theory of distributed team process and performance. *Theoretical Issues in Ergonomics Science*, 4(3-4), 340-364.
- Gioia, D. A., & Chittipeddi, K. (1991). Sensemaking and sensegiving in strategic change initiation. *Strategic Management Journal*, *12*(6), 433-448.
- Gittell, J. H., & Weiss, L. (2004). Coordination networks within and across organizations: A Multi-level framework*. *Journal of Management Studies, 41*(1), 127-153.
- Hinds, P., & McGrath, C. (2006). Structures that work: Social structure, work structure and coordination ease in geographically distributed teams. Proceedings of the 2006 20th Anniversary Conference on Computer Supported Cooperative Work, 343-352.
- Hossain, L., Wu, A., & Chung, K. K. (2006). Actor centrality correlates to project based coordination. *Proceedings of the* 2006 20th Anniversary Conference on Computer Supported Cooperative Work, 363-372.
- Johansson, B., & Hollnagel, E. (2007). Pre-requisites for large scale coordination. *Cognition, Technology & Work, 9*(1), 5-13.
- Kontogiannis, T., & Malakis, S. (2013). Strategies in controlling, coordinating and adapting performance in air traffic control: Modelling 'loss of control' events. *Cognition, Technology* & Work, 15(2), 153-169.
- Maitlis, S. (2005). The social processes of organizational sensemaking. Academy of Management Journal, 48(1), 21-49.
- Maitlis, S., & Christianson, M. (2014). Sensemaking in organizations: Taking stock and moving forward. *The Academy* of Management Annals, 8(1), 57-125.
- Maitlis, S., & Sonenshein, S. (2010). Sensemaking in crisis and change: Inspiration and insights from weick (1988). Journal of Management Studies, 47(3), 551-580.
- Maitlis, S., Vogus, T. J., & Lawrence, T. B. (2013). Sensemaking and emotion in organizations. Organizational Psychology Review, 3(2), 222-247.
- Muhren, W., Eede, G. V. D., & Van de Walle, B. (2008). Sensemaking and implications for information systems design: Findings from the Democratic Republic of Congo's ongoing crisis. *Information Technology for Development, 14*(3), 197-212.
- Powell, A., Piccoli, G., & Ives, B. (2004). Virtual teams: A review of current literature and directions for future research. *ACM Sigmis Database*, *35*(1), 6-36.
- Rentsch, J. R., & Staniewicz, M. J. (2012). Cognitive similarity configurations in multiteam systems. In S. J. Zaccaro, M. A. Marks & L. A. DeChurch (Eds.), *Multiteam systems: An organization form for dynamic and complex environments*. (pp. 225-253). New York: Routledge.
- Roe, E., & Schulman, P. (2008). High reliability management. Stanford, CA: Stanford University Press.
- Salas, E., Burke, C. S., & Samman, S. N. (2001). Understanding command and control teams operating in complex environments. *Information Knowledge Systems Management*, 2(4), 311-323.
- Sandberg, J., & Tsoukas, H. (2014). Making sense of the sensemaking perspective: Its constituents, limitations, and opportunities for further development. *Journal of Organizational Behavior*, 36(S1), S6-S32.

😟 👰 🚺 University of Bamberg Press

Schipper, D., Gerrits, L., & Koppenjan, J. F. (2015). A dynamic network analysis of the information flows during the management of a railway disruption. EJTIR, 15(4), 442-464.

Schulman, P., Roe, E., Eeten, M. v., & Bruijne, M. d. (2004). High reliability and the management of critical infrastructures. Journal of Contingencies and Crisis Management, 12(1), 14-28.

- Shuffler, M. L., Rico, R., & Salas, E. (2014). Pushing the boundaries of multiteam systems in research and practice: An introduction. In M. L. Shuffler, R. Rico & E. Salas (Eds.), Pushing the boundaries: Multiteam systems in research and practice (pp. 3-16). Bingley: Emerald Group Publishing Limited.
- Vlaar, P. W., van Fenema, P. C., & Tiwari, V. (2008). Cocreating understanding and value in distributed work: How members of onsite and offshore vendor teams give, make, demand, and break sense. MIS Quarterly, 32(2), 227-255.
- Weick, K. E. (1993). The collapse of sensemaking in organizations: The mann gulch disaster. Administrative Science Quarterly, 38, 628-652.
- Weick, K. E. (2001). Making sense of the organization. Oxford: Blackwell Publishing.
- Weick, K. E. (2005). 5 managing the unexpected: Complexity as distributed sensemaking. In R.R. MacDaniel Jr. & D.J. Driebe (Eds), Uncertainty and surprise in complex systems (pp. 51-65). Berlin: Springer.
- Weick, K. E., Sutcliffe, K. M., & Obstfeld, D. (2005). Organizing and the process of sensemaking. Organization Science, 16(4), 409-421.
- Wolbers, J., & Boersma, K. (2013). The common operational picture as collective sensemaking. Journal of Contingencies and Crisis Management, 21(4), 186-199.
- Wolbers, J., Groenewegen, P., Mollee, J., & Bím, J. (2013). Incorporating time dynamics in the analysis of social networks in emergency management. Journal of Homeland Security and Emergency Management, 10(2), 555-585.
- Zaccaro, S. J., Marks, M. A., & DeChurch, L. A. (2012). Multiteam systems: An introduction. In S. J. Zaccaro, M. A. Marks & L. A. DeChurch (Eds.), Multiteam systems: An organization form for dynamic and complex environments (pp. 3-32). New York: Routledge.

Endnotes

¹ See Schipper, Gerrits & Koppenjan (2015) for more details on the use of DNA and ORA in analyzing railway disruptions.

² See Schipper, Gerrits & Koppenjan (2015) for more details on traffic control in the Dutch railway system

