Assessing Collection Usefulness: An Investigation of Library Ownership of the Resources Graduate Students Use

Erin T. Smith

A two-phase assessment tool was developed for evaluating the "fit" of the University of Georgia Libraries' collections with the needs of their patrons. First, a citation analysis of a sample of 2001 theses and dissertations revealed the specific titles and materials used by a disciplinary cross section of graduate students. Second, searches were conducted in the OPAC and in electronic resources to determine library ownership of those cited works. The process then was repeated with a sample of graduate works completed in 1991 in order to investigate whether the further stretching of library budgets due to the influx of electronic resources has had an impact on the usefulness of the overall collection.



o date, collection developers have used citation analysis for two types of research. It has been used to determine the most im-

portant journals in a discipline as part of a journal collection evaluation. It has also been used to determine the ratio of monographs to serials cited by researchers in a discipline in order to develop a library budget allocation formula for that discipline.

This study represents the combination and broadening of these two methodologies in order to quantitatively measure the overall health of a collection. Rather than focusing on either the importance of individual journal titles or the ratio of monographs to serials, this project was designed to assess the usefulness of the University of Georgia Libraries' collections to an extremely important user group at any research institution—graduate students.

By looking at the citation patterns in a disciplinary cross section of theses and dissertations written by University of Georgia students in concert with library ownership of the works they cited, this study sought to answer one simple, but absolutely critical, question: Do we own the things our students use?

Literature Review

Since P. L. K. Gross and E. M. Gross published their landmark article in 1927, citation analysis has been used to determine the value of individual journal titles to specific disciplines and subdisciplines. In fact, this type of study was conducted so frequently that one of the primary applications of citation analysis described in Linda Smith's seminal article was its use in library decisions as to whether "to acquire or not acquire a particular title, to

Erin T. Smith is Cataloging and Systems Librarian in McGill Library at Westminster College; e-mail: smithet@westminster.edu. This research was conducted between March 2001 and July 2002, at which time the author held the position of Science Reference Librarian with the University of Georgia Libraries.

continue or to discontinue a subscription, to weed or not to weed a backset."2

However, in the late 1970s, as skyrocketing subscription prices began to consume more and more of acquisitions budgets, citation analysis became a budget allocation tool for determining the ratio of monographs to serials.3 Academic libraries concerned about maintaining "balanced" collections used bibliographic analysis to determine the proportion of materials cited by researchers in a discipline as an indicator of the relative importance of various material formats. The ratio of materials cited in the literature then was used as part of a formula for determining the appropriate ratio of monographs to serials in the acquisitions budget for the library collection in that discipline.4

Harry M. Kriz was one of the first to employ this more holistic application of citation analysis in his 1978 study of the West Virginia University College of Engineering.5 Other researchers soon followed, each examining a distinct discipline or subdiscipline. By 1990, Robin B. Devin and Martha Kellogg found that "more than 50 such articles have appeared ... cover[ing] almost the entire spectrum of subjects from the fine arts to engineering."6

Disciplinary-specific data were invaluable to collection developers because, as Joseph J. Kohut said in his article on allocating academic book budgets, the appropriate ratio of monographs to serials varies greatly by subject discipline.7 In general, however, the studies analyzed by Devin and Kellogg provided quantitative evidence of what librarians already suspected from experience: The humanities and social sciences tend to be more book dependent, whereas science and technology fields tend to be more journal dependent.8

Robert D. Stueart and George B. Miller found that the "cultures" also differ in the age of materials cited: "the areas of science and technology also tend to be less interested than the humanities in older material and consequently to feel less need for retrospective purchases."9 This issue of time span, defined by Rosalind Walcott as

"the number of years that a researcher in a field reaches back into the literature to find useful materials," became particularly important to libraries making decisions about collection weeding and the remote storage of older materials.10

Then, in the late 1990s, the challenging task of allocating appropriate funds to monographs and serials was further complicated by the addition of electronic resources to academic library budgets. Surveys of both faculty and students have shown that the World Wide Web (Web) has had a tremendous impact on the way the academic community conducts research.11 However, bibliometric methods have not been a particularly effective tool for assessing the use of electronic resources because, more often than not, bibliographies do not indicate how a cited work was accessed.

The notable exception was a study published by Philip M. Davis and Suzanne A. Cohen in 2001, in which the authors compared the bibliographies of undergraduate term papers written in 1996 and 1999.12 They found that not only had the Web become a significant resource in student bibliographies in 1999, but also that the students cited significantly fewer books than they had just three years earlier.13

The Davis-Cohen study is also noteworthy because it examines the research habits of a segment of the academic population largely untouched by bibliographic analysis-the students. The vast majority of bibliographic studies focus on either faculty citation patterns or citations in the published literature. Undergraduate studies are difficult to conduct because most papers are graded and then returned to the students. However, academic libraries have a wealth of data on graduate student citation patterns in the form of theses and dissertations, a resource that surprisingly few researchers outside the sciences have exploited.

Walcott was one of the few to take advantage of this largely untapped data source. In her 1994 citation analysis of the importance of individual journal titles to the biological sciences at Stony Brook University, Walcott stated that she chose to

study graduate students because they represented the "largest and most active group of users of the library collection." In 1999, Sherri Edwards chose to investigate citation patterns in polymer science and polymer engineering theses and dissertations in order to determine that field's most important material formats and journal titles. 15

In addition, a study by Louise S. Zipp indicated that the data derived from research on graduate students do more than provide valuable insight into student research behavior. Zipp found that citation analyses of theses and dissertations are a reliable "surrogate for faculty publication citations in evaluations of the research portion of library collection use" because the research interests of graduate students often reflect the interests of their faculty advisors.¹⁶

Methodology

Phase 1: Citation Analysis

The goal of this study was two pronged: one, to evaluate the usefulness of the current library collection as a whole; and two, to investigate whether the usefulness of the collection had changed during the past ten years because of the introduction of electronic resources and the increases in periodical expenditures. A search was conducted in the libraries' OPAC to identify all theses and dissertations written at the University of Georgia in 1991 and 2001. The theses and dissertations then were grouped into general categories based loosely on the division of subject areas among the libraries' collection development staff: arts and humanities, education, sciences, and social sciences.

This search resulted in a total of 647 works in the 1991 population: 121 in the arts and humanities, 132 in education, 241 in the sciences, and 153 in the social sciences. The total for 2001 was 748 theses and dissertations: 156 in the arts and humanities, 121 in education, 324 in the sciences, and 146 in the social sciences.

A sample of thirty works from each population (60 total) was chosen to keep the data set small enough to complete the study in time for the results to be available for budgeting decisions, but large enough to provide a reasonably accurate snapshot of the usefulness of the collection to patrons and the appropriateness of current budget allocation policies.

A stratified sample based on the four broad disciplinary categories was selected randomly from each population. The resulting pool included thirteen theses and seventeen dissertations for each year: seven works in the arts and humanities, six in education, ten in the sciences, and seven in the social sciences.

Bibliographies from the 2001 theses and dissertations were printed from the university's Electronic Theses and Dissertation Library, when available.¹⁷ All 1991 bibliographies and those 2001 works not available online were photocopied. Each bibliography then was assigned an identification number, and all personal information was removed to preserve student confidentiality.

If a bibliography had seventy-five or fewer citations, all citations were analyzed; if it had more than that number of citations, only the first seventy-five were included in the study. Unpublished primary resources, such as personal interviews, correspondence, and lecture notes, were not included in the analysis. In addition, secondary sources were given preference for inclusion in the study over published primary documents when analyzing history theses and dissertations (for example, primary newspaper and magazine articles were included only if a bibliography listed fewer than seventy-five secondary sources).

Citations were coded based on the format of the material: monograph, periodical, conference proceeding or paper, newspaper or magazine, theses or dissertation, or Web site. These more precise terms were employed rather than adopting one category for all serials in accordance with the *ALA Glossary of Library and Information Science*. If the cited work did not fit any of the six format categories listed above, the designation "other" was assigned. The date of publication for each citation also was recorded in order to calculate time span.

Phase 2: Library Ownership

The second phase of the study was to determine library ownership of the works cited in the sample of theses and dissertations. Print ownership of all 1991 cited works and all 2001 works, with the exception of Web sites, was determined by an OPAC search. Electronic ownership of all serials cited in 2001 works was determined by a search in the University of Georgia's Electronic Journal Locator (EJL). 19

For the purposes of this study, print ownership was defined as possession of the specific edition cited in the case of nonserial materials or the specific issue in the case of serials. Electronic ownership was defined as access to the complete full-text of the specific article cited.

As the data-gathering portion of this study was conducted in the spring of 2002, the author could assume with confidence that any item currently listed in the OPAC also was available to graduate students finishing theses and dissertations in 2001. However, this same assumption could not necessarily be made about those students who completed their studies in 1991.

Unfortunately, due to the libraries' conversion to a new automation system in 1999, the date of acquisition was not available for any work originally cataloged in the old system. But, because it is not UGA's policy to devote substantial funding to retrospective purchases and because the collection has not recently undergone a major weeding project, the study proceeded on the assumption that if works cited by 1991 theses or dissertations were currently held, they probably were available to the students while they were conducting their research. However, the author acknowledges that a firm date of acquisition would have resulted in more accurate 1991 ownership statistics.

Results

A total of 3,363 citations were examined: 1,768 from 1991 bibliographies and 1,595 citations from 2001 bibliographies. Of the 1991 works, one had twenty-five or fewer citations, ten had twenty-six to fifty citations, three had fifty-one to seventy-five

citations, and sixteen had seventy-six or more citations. Of the 2001 works, six had twenty-five or fewer citations, seven had twenty-six to fifty citations, six had fiftyone to seventy-five citations, and eleven had seventy-six or more citations. On average, 53.2 citations were examined from each 2001 work and 58.9 citations from each 1991 work.

While it should be noted that the total number of citations went down quite dramatically between 1991 and 2001, this study was not designed to investigate this issue; therefore, any speculation on the cause of this decline falls beyond the scope of this project.

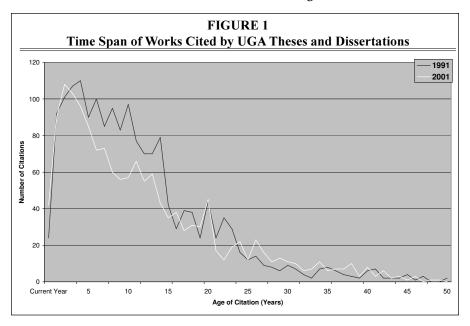
Format of Materials Cited

Table 1 illustrates the distribution of citations by material format. Theses and dissertations in both years cited more periodicals than any other source, accounting for 54 percent of citations in 1991 and 48 percent in 2001. Monographs were cited with the second greatest frequency, with 37 percent of citations in 1991 and 38 percent in 2001. The most noticeable change in the past ten years was the appearance of Web pages in bibliographies. Accounting for 3.5 percent of total citations in 2001, Web pages were cited more frequently than newspapers and magazines (2%), theses and dissertations (2%), or "other" resources (3%).20

Disciplinary analysis revealed two distinct citation patterns. Both the arts and humanities and the sciences had one dominant format that accounted for the vast majority of citations. Around threequarters of arts and humanities citations were to monographs in both 1991 and 2001, whereas the bulk of science citations in both years were to periodicals (79% in 1991, 64% in 2001).

On the other hand, citation patterns in both education and the social sciences indicated a more balanced reliance on the two major material formats. For these two disciplines, periodicals were the mostcited format in both 1991 and 2001, making up 60 percent of social science citations and almost half of education citations. However, in both years, mono-

TABLE 1 Material Formats Cited by UGA Theses and Dissertations								
	N	Monographs	Periodicals (%)	Newspapers & Magazines (%)	Conference Papers & Proceedings (%)	Theses & Dissertations (%)	Web Pages	Other Resources (%)
All Disciplines								
1991	1,768	37	54	1	2	2 2	_	4
2001	1,595	38	48	2	3.5	2	3.5	3
Arts & Humanitie	s							
1991	368	75	20	1	2	1	_	1
2001	377	71	19	6	<1	1	0	3
Education								
1991	450	37	45	1	1	4	_	12
2001	424	37	49	<1	2	3	6	3
Sciences								
1991	547	14	79	0	4	1	_	2
2001	444	18	64	0	7	2	6	3
Social Sciences								
1991	403	36	60	1	1	1	_	1
2001	350	32	60	2	3	1	1	1



graphs also were very important, accounting for about a third of citations in both education and the social sciences.

Analysis also revealed that some disciplines used the Web much more than others did. In 2001, Web sites accounted for an amazing six percent of citations in both education and the sciences, whereas this format received only one percent of social science citations and were not cited at all in the arts and humanities theses and dissertations analyzed.

Change in the four other minor format categories also was evident in the disciplinary analysis. For example, every discipline except arts and humanities made more references to conference papers and proceedings in 2001 than they had ten years earlier. However, the biggest change was in education. In 1991, 12 percent of citations fell within the "other" category due to fairly high usage of ERIC documents on microform; however, in 2001, only three percent of citations were categorized as "other."

Time Span

Figure 1 shows the distribution of cited works by age (the number of years between the completion date of the thesis or dissertation and the publication date of the

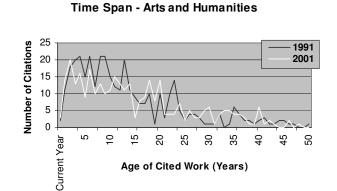
cited work). Between 1991 and 2001, there was a 75 percent increase in the number of citations made to works published in the same year of theses or dissertation completion: forty-two citations were made to current-year publications in 2001, compared to only twenty-four in 1991.

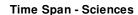
In fact, there was an overall reduction in time lag in the past ten years: 1991 works relied most heavily on materials published three to four years before the completion date of the graduate work, whereas 2001 works relied on materials published two to three years before the completion date. On the other hand, 2001 works demonstrated a longer total time span, requiring sixty-five years to cover 99 percent of citations, as opposed to 1991 works that only needed fifty years to cover 99 percent of citations.

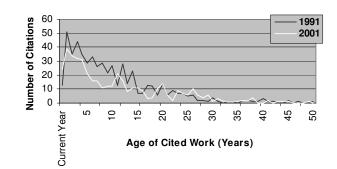
However, the general distribution of cited works by age remained constant. In both years, approximately 30 percent of total citations were to materials published within five years of completion date, 50 percent of citations were covered by 10 years, and around 80 percent of citations were covered by 20 years.

A diminished time lag also was evident within each discipline. Current-year cita-

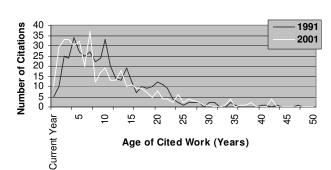
FIGURE 2
Disciplinary Differences in Time Span of Works Cited



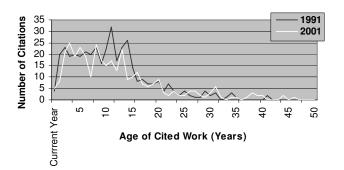




Time Span - Education



Time Span - Social Sciences



tions increased by 25 percent in social science theses and dissertations, 50 percent in arts and humanities works, 80 percent in science works, and 100 percent in education works. As in the composite evaluation, the 2001 theses and dissertations in each of the disciplines reached further back in time with their citations than the 1991 works did.

Figure 2 represents the distribution of cited works by age for all four disciplinary categories. In both years, the theses and dissertations in the sciences and education were much more time dependent, exhibiting significant drop-offs in citation frequency after five to ten years; citation frequencies were flatter in the social sciences and in the arts and humanities, remaining relatively steady for a period of ten to fifteen years.

Library Ownership

Interestingly, for both the 1991 and 2001 sample groups, the University of Georgia Libraries owned 87 percent of works cited by theses and dissertations (table 2). Despite the fact that the total number of citations to the two major formats decreased, library ownership of these formats changed very little over the past ten years. Ownership of cited monographs increased by two percent while ownership of cited periodicals decreased by three percent.

However, change was quite evident in the minor formats. Not only did 2001 theses and dissertations cite more newspapers and magazines and more conference proceedings and papers, but library ownership of these formats increased as well, the former by nine percent and the latter by an amazing 77 percent. On the other hand, library ownership of the two formats that were cited less frequently in 2001, theses and dissertations and materials in the "other" category, had decreased since 1991, the former by 12 percent and the latter by 20 percent.

Interestingly, ownership patterns varied between the disciplines with one dominant format and those with a more equal distribution of citations between monographs and periodicals (table 2). In the arts

and humanities, library ownership of cited works decreased significantly, from 89 percent in 1991 to 80 percent in 2001. Ownership of the most important format monographs—decreased by six percent. Library ownership of periodicals, which accounted for about 20 percent of citations in each year, decreased by 24 percent.

Science, the other discipline with one dominant format, also exhibited a decrease in ownership of cited materials, but to a lesser degree—from 91 percent to 89 percent. Periodical ownership dropped by only one percent, whereas ownership of monographs cited by science theses and dissertations, which accounted for less than a quarter of total citations in both years, was down by 19 percent.

However, library ownership in the two disciplines with a more even distribution of citations between the two major formats improved during the past ten years. Total ownership in both education and the social sciences increased, the former by 12 percent and the latter by two percent. In education, periodical ownership increased by two percent and monograph ownership increased by 28 percent. In the social sciences, the percentage of cited monographs owned by the library also increased—from 88 percent in 1991 to 97 percent in 2001. Ownership of periodicals cited by social science graduate works decreased, but only by one percent.

Table 3 illustrates the electronic availability of serials cited in 2001 theses and dissertations. The complete full text of 31 percent of all cited articles was available online—31 percent of periodical articles, and 25 percent of newspaper and magazine articles. In addition, 57 percent of cited articles published in 1995 or later were available online (Table 4). The library also owned the print version of the majority of these recent articles; however, four percent were only available electronically.

Disciplinary analysis indicated that more articles cited in social science graduate works were available electronically than any other discipline (41%). The full text of 32 percent of all articles cited in education works, 25 percent of science articles, and 20

TABLE 2 UGA Libraries Ownership of Works Cited by Theses and Dissertations							
	Total Owned (%)	Monographs (%)	Periodicals (%)	Newspapers & Magazines (%)	Conference Papers & Proceedings	Theses & Dissertations (%)	Other Resources (%)
All Disciplines							
1991	87 (1,768)	84 (667)	94 (951)	77 (13)	31 (35)	65 (31)	51 (71)
2001	87 (1,595)	86 (613)	91 (769)	(32)	55 (55)	57 (30)	41 (41)
Arts & Humanities	(1,000)	(010)	(,0)	(82)	(55)	(50)	(11)
1991	89 (368)	91 (278)	85 (74)	100 (4)	83 (6)	0 (3)	33 (3)
2001	80 (377)	85 (267)	65 (71)	83 (23)	100 (1)	40 (5)	60 (10)
Education	(377)	(207)	(71)	(23)	(1)	(3)	(10)
1991	76 (450)	69 (165)	89 (204)	25 (4)	0 (5)	75 (16)	61 (54)
2001	85 (424)	88 (156)	91 (206)	100 (1)	10 (10)	31 (13)	57 (14)
Sciences	()	(100)	(200)	(-)	(10)	(15)	(1.)
1991	91 (547)	85 (79)	96 (433)	(0)	27 (22)	100 (6)	22 (9)
2001	89 (444)	69 (80)	95 (283)	(0)	69 (32)	90 (10)	17 (12)
Social Sciences	(444)	(00)	(203)	(0)	(32)	(10)	(12)
1991	91	88	96	100	0	33	0
	(403)	(145)	(240)	(5)	(2)	(6)	(5)
2001	93 (350)	97 (110)	95 (209)	88 (8)	50 (12)	100 (2)	20 (5)

Note: Figure in parentheses is the base N for the percentage listed above it.

TABLE 3
Percentage of Articles Cited by 2001 Works Available Electronically via
UGA Libraries, by Serial Format

	Periodical (%)	Newspaper or Magazine (%)	All Serials (%)
All Disciplines	31	25	31
	(769)	(32)	(801)
Arts & Humanities	23	13	20
	(71)	(23)	(94)
Education	66	100	32
	(206)	(1)	(207)
Sciences	25	_	25
	(283)	(0)	(283)
Social Sciences	41	50	41
	(209)	(8)	(217)

Note: Figure in parentheses is the base N for the percentage listed above it.

percent of arts and humanities articles was available via resources provided by the libraries. In terms of recent articles, graduate students in education, the sciences, and the social sciences had electronic access to the majority of the works they cited (54%, 57%, and 66%, respectively).

More than half of the recent articles cited by every discipline except the arts and sciences were available from the libraries in both print and electronic versions. Thus, it was surprising that arts and sciences had the highest percentage of recent articles available from the library exclusively through online services (10%). No less surprising was the finding that the discipline with the highest percentage of recent articles available only in print was not the arts and humanities but, rather, the sciences, with 39 percent.

Discussion and Conclusions

The results of the citation analysis phase of the project concurred with previously published disciplinary-specific studies. In terms of material formats, theses and dissertations in the sciences relied most heavily on periodicals, works in the arts and humanities relied just as heavily on monographs, and works in the social sciences and education

TABLE 4 Percentage of Recent Articles Cited by 2001 Theses and Dissertations Available via UGA Libraries, by Method of Access

	N	Print Only (%)	Electronic Only (%)	Both Formats (%)	Total Available Electronically (%)
All Disciplines	313	33	4	52	57
Arts &					
Humanities	30	17	10	30	40
Education	104	33	2	52	54
Sciences	105	39	2	54	57
Social Sciences	74	30	9	57	66

Note: Recent articles were those published in 1995 or later.

cited the two major formats more equally. In terms of time span, the sciences and education drew most heavily from recent materials, whereas the age of the material was a minimal factor in both the arts and humanities and the social sciences.

However, this study is among the first citation analyses to demonstrate the impact that the Web and other electronic resources have had on graduate research. The most direct evidence was in the bibliographies of the theses and dissertations themselves. Citations to Web sites went from zero in 1991 to 3.5 percent of total citations in 2001 and were cited more frequently than newspapers and magazines, other theses and dissertations, and "other" resources.

In addition, the introduction of electronic resources is likely responsible for the change in the bibliographies of education theses and dissertations during the past ten years. The reduction in ERIC microform usage in 2001 education theses and dissertations represents a shift to the electronic version of ERIC and a significant change in educational research methods. The dramatic increase in the number of citations made to materials published in the same year as thesis or dissertation completion also may be linked to diminishing time lag due to frequently updated electronic abstracts and indexes as well as to the electronic dissemination of preprints and current periodical articles. However, this change also could be explained by an overall increase in the speed of scholarly communication, including everything from personal correspondence via e-mail to faster production times due to improved publishing technology.

The second phase of the project provided a wealth of valuable and previously unquantified local information. First and foremost, the finding that there was no change in the percentage of library-owned materials cited in theses and dissertations indicates that there has been very little change in the usefulness of the libraries' collection to graduate students in the past ten years.

Furthermore, considering that (1) budget increases at the University of Georgia

(as with most ARL libraries) have failed to keep pace with price increases, especially for journals, and (2) those already tight budgets also have had to absorb the cost of electronic resources, this study indicates that the current allocation of funds among the various material formats has had very little, if any, negative effect on the usefulness of the collection to graduate students.21 In fact, the finding that library ownership of cited monographs has actually increased since 1991, while periodical ownership decreased, implies that decades of concern about the creation of unbalanced, periodical-dominated library collections as the result of the reallocation of materials budgets to cover increases in annual subscription costs has been unwarranted.

The analyses of library ownership of works cited by graduate students in education and the social sciences also indicate that current collection development policies are appropriate. Not only has total ownership of the works cited by these two disciplines increased since 1991, but in education it has increased by 12 percent. Specifically, the finding that library ownership of monographs cited by students in both disciplines has increased significantly since 1991, while ownership of cited periodicals has not changed significantly, is particularly supportive of the current allocation of funds among the various material formats in these two disciplines.

However, the analysis of the other two disciplines revealed a decline in library collection usefulness to graduate students in both the sciences and the arts and humanities, with ownership of total works cited by the latter down by an alarming 11 percent. Particularly worrisome is the finding that library ownership of the primary format cited by each discipline had decreased since 1991, with the ownership of cited science periodicals down slightly and the ownership of cited arts and humanities monographs down more significantly.

Considering these disciplinary differences, the application of this methodology to individual disciplines, and perhaps even an investigation of subdisciplines,

could provide invaluable information about the current state of the various subject collections. At the very least, the replication of this study using a much larger sample would provide even more accurate results by reducing the probability of sampling error. But to fully understand these issues and to answer the question of how useful the library is to students, more research must be done.

However, the current study provided invaluable—and previously unavailable—insight into the overall health of the library collection. This assessment tool, forged by the combination of citation analysis and local ownership data, provided a snapshot of the current usefulness of the University of Georgia Libraries' collections and brought the libraries one step closer to the answer.

Notes

- 1. P. L. K. Gross and E. M. Gross, "College Libraries and Chemical Education," *Science* 66 (Oct. 1927): 385–89.
 - 2. Linda Smith, "Citation Analysis," Library Trends 30 (summer 1981): 83–106.
- 3. Herbert S. White, "Strategies and Alternatives in Dealing with the Serials Management Budget," in *Serials Collection Development: Choices and Strategies* (Ann Arbor, Mich.: Pierian Press, 1981), 31–32.
- 4. Robin B. Devin and Martha Kellogg, "The Serial/Monograph Ratio in Research Libraries: Budgeting in Light of Citation Studies," College & Research Libraries 51 (Jan. 1990): 46–54.
- 5. Harry M. Kriz, "Subscriptions vs. Books in a Constant Dollar Budget," *College & Research Libraries* 39 (1978): 105–9.
 - 6. Devin and Kellogg, "The Serial/Monograph Ratio in Research Libraries," 52.
- 7. Joseph J. Kohut, "Allocating the Book Budget: A Model," College & Research Libraries 35 (Sept. 1974): 192–99.
 - 8. Devin and Kellogg, "The Serial/Monograph Ratio in Research Libraries," 50–51.
- 9. Robert D. Stueart and George B. Miller, eds., *Collection Development in Libraries: A Treatise* (Greenwich, Conn.: JAI Press, 1980): v. 1, 60.
- 10. Rosalind Walcott, "Local Citation Studies: A Shortcut to Local Knowledge," Science & Technology Libraries 14 (1994): 1–14.
- 11. See Cecelia M. Brown, "Information-seeking Behavior of Scientists in the Electronic Information Age: Astronomers, Chemists, Mathematicians, and Physicists," *Journal of the American Society for Information Science* 50 (Aug. 1999): 929–43; Sally A. Rogers, "Electronic Journal Usage at Ohio State University," *College & Research Libraries* 62 (Jan. 2001): 25–34; Carol Tenopir and Donald W. King, "The Use and Value of Scientific Journals: Past, Present, and Future," *Serials* 14 (July 2001): 113–20.
- 12. Philip M. Davis and Suzanne A. Cohen, "The Effect of the Web on Undergraduate Citation Behavior 1996–1999," *Journal of the American Society for Information Science and Technology* 52 (Feb. 2001): 309–14.
 - 13. Ibid.
 - 14. Walcott, "Local Citation Studies," 2.
- 15. Sherri Edwards, "Citation Analysis as a Collection Development Tool: A Bibliometric Study of Polymer Science Theses and Dissertations," Serials Review 25 (1999): 11–21.
- 16. Louise S. Zipp, "Thesis and Dissertation Citations as Indicators of Faculty Research Use of University Journal Collections," *Library Resources & Technical Services* 40 (Oct. 1996): 335–42.
- 17. Theses and dissertations held in the University of Georgia ETD Library are currently only available in full text to users on campus.
- 18. A periodical is "a serial appearing or intended to appear indefinitely at regular or stated intervals, generally more frequently than annually, each issue of which is numbered or dated consecutively and normally contains separate articles, stories, or other writings. Newspapers disseminate general news, and the proceedings, papers, or other publications of corporate bodies primarily related to their meetings are not included in this term." Heartsill Young, ed., *ALA Glossary of Library and Information Science* (Chicago: ALA, 1983), 166.
 - 19. UGA Libraries Electronic Journal Locator (http://www.libs.uga.edu/ejournals/).
- 20. Items categorized as "other" included ERIC documents, lecture notes, "in press" articles, and so on.
- 21. Martha Kyrillidou and Mark Young, eds., *ARL Statistics* 2000–01: *A Compilation of Statistics from the One Hundred and Twenty-Four Members of the Association of Research Libraries* (Washington, D.C.: Association of Research Libraries, 2002), 10.