OXYGENATED GLYCEROL DERIVATIVES AS AN ALTERNATIVE SOURCE OF ENERGY: A REVIEW

Kiany S. B. Cavalcante^{1,2}, Mitchell G. S. da Silva¹, Francisco S. M. Sifrônio¹, Renata R. S. Valois¹, Adeilton P. Maciel¹, Antonio G. Souza², Fernando C. Silva^{1*1}

¹Universidade Federal do Maranhão, Dep. de Química, CCET, Campus do Bacanga, São Luis/MA ² Universidade Federal da Paraíba, Dep. de Química, CCEN, Campus I, João Pessoa/PB

1 e-mail: fcs.ufma@gmail.com

Due to the excessive production of crude glycerol by the Brazilian biodiesel industries, the commercial interest for glycerol derivatives has widely increased. Therefore, several methodologies have been proposed for such purpose, combining the reuse of this abundant raw material with new applications. In such context, this review summarizes a number of works focused on oxygenated glycerol derivatives production, regarding the reactions mechanisms (etherification, acetalization, esterification, and fermentation) and the physicochemical chemical properties and application. Thus, this work aims to contribute to future studies in chemical modification of crude glycerol; hence most of the scientific publications have discussed additives yielded from pure glycerol.

Key words: glycerol, etherification, acetalization, esterification, fermentation

Introduction

In consequence of the several environmental problems caused by petroleum use, a large number of nations have adopted policy strategies based on renewed energy sources as eolic, photovoltaic and biomass (bioethanol, biodiesel e.g.). The Brazilian Government, through the National Program for Biodiesel Production and Use, made it mandatory the blend of 5% (v/v) of biodiesel to the petroleum-based diesel oil, for its commercialization in all territory¹.

Besides the economic, environmental and social advantages, biodiesel manufacturing results in a large amount of crude glycerol (co-product) with low profitable prices due to its extension in the local market ^{2,3,4}. Nowadays, crude glycerol has been used as combustive⁵, composite⁶, anaerobic digestive⁷ and nutritious feed for animals (pigs⁸, poultries⁹ and laying hens¹⁰). In general, the crude glycerol properties slightly vary with its manufacture and refine⁶⁹ (Table 1).

However, applying crude glycerol as fuel additive is not technically promising hence its hygroscopic properties and high polarity. In addition, glycerol can polymerizes at high temperatures, causing clogging of internal combustion engines, or partially oxidize into acrolein, being potentially toxic¹¹. Conversely, oxy-

genated glycerol products (glycerol ethers¹², glycerol acetals¹³, glycerol esters¹⁴, and alcohols¹⁵, e.g.) show noticeable physico-chemical properties for petroleum fuels, improving its combustion and reducing its harmful environmental impact.

 Table 1 – Physicochemical characteristics of crude glycerol

Test	Method	Unit	Crude glycerol
Saybolt viscosity	ASTM D88	SUS, 100 °F	205.5
Specific gravity 60/60	ASTM D1298	60/60 °F	1.2525
Seta flashpoint	ASTM D3278	°F	> 250
Ash	ASTM D3174	wt %	3.805
Carbon	ASTM D5373	wt %	32.8
Hydrogen	ASTM D5373	wt %	8.56
Nitrogen	ASTM D5373	wt %	< 0.2
Oxygen by difference	Calculation	wt %	54.55
Total sulfur	ASTM D4239	wt %	0.085
Calorific value	ASTM D5865	cal/g	3489
% Water (Karl Fisher)	ASTM D1744	wt %	12.55
Total chlorine	ASTM D808	µg.g ⁻¹	18,150
Mercury	EPA 7471	µg.g ⁻¹	< 0.1

ource: Patzer (2007)

Crude glycerol in Brazil

According to the National Agency of Petroleum, Natural Gas and Biofuels (ANP), in 2009, the 57 Brazilian power plants has produced approximately 1.6 million m³ biodiesel (Table 2), releasing 178,700 m³ crude glycerol to the internal market¹⁶. Unfortunately, only a small part of this co-product is promptly commercialized, being the remain portion stored in metal tanks under inappropriate conditions.

tertiary alkyl groups (C_4 - C_5) or C_1 - C_{10} alkyl groups^{24,71,72}.

Table 2 – Production of crude glycerol in Brazil

Region Nu	Number of power plants ·	Productio	n (m³.year¹)
	aumber of power plants.	Biodiesel	Glycerol
Midwest	28	640,077.30	71,119.70
Northeast	8	163,905.14	18,211.68
North	6	41,821.15	4,646.79
Southeast	14	284,379,17	31,597.69
South	7	477,870.56	53,096.73
Brazil	63	1,608,053.32	178,672.59
Source: ANP (20	10).		

Contaminants traces originated by the biodiesel synthesis (catalyst, unconverted substances and secondary product) often remains in the crude glycerol phase, influencing on the overall quality of its oxygenated compounds. In the main, the Brazilian biodiesel industries use homogeneous alkaline catalysts (sodium and potassium hydroxide) due to its reasonable low cost and high reactivity⁴. However, the yielded glycerol requires certain purification treatment, such as removal of the applied catalyst and fatty acid salts, being time consuming and expensive processes^{17,18}. Day (2008) describes one of these processes by adding inorganic acid (sulfuric, hydrochloric or nitric acid) to glycerol under heating (40 - 90 °C) and low stirring. The remained water and alcohol traces are then removed under room or reduced pressure, being followed by the precipitated salts¹⁹. In contrast, industries that apply heterogeneous catalysts (inorganic oxides, modified zeolites etc.) do not have technical restrictions for triacylglycerides saponification or catalyst removal. Contrariwise, they often lead to problems attributed to corrosion of the operation unities².

3. Glycerol derivatives

A series of processes are being explored by researchers worldwide for the catalytic conversion of glycerol into potential fuel additives⁷⁰, such as etherification¹², acetalization¹³, acetylation¹⁴, and fermentation¹⁵ of glycerol (Figure 1).

3.1 Glycerol ethers

By definition, glycerol ethers contain three oxygen-bound carbons derived from glycerol and R_1 , R_2 and R_3 radicals, being hydrogen atoms or alkylated groups. Preferentially, R_1 and R_3 are

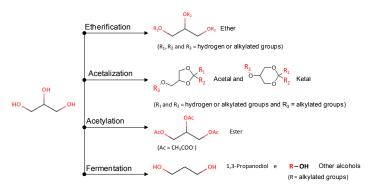


Figure 1 – Conversion of glycerol into oxygenated derivatives.

Glycerol alkyl ethers can be synthesized as described by Williamson^{21,22}, though a bimolecular nucleophilic substitution of alkyl halide with alkoxide ions $(S_{N}2)$. Another acceptable process for ether formation is etherification with an alcohol or olefin in the presence of an acid catalyst²³. The first commercial patent (US1968033) to define the formation of ether from glycerol used isobutylene reagent and sulfuric acid as catalysis²⁵. Aiming to improve the percentage of glycerol ethers, Karinen and Krause (2003)²⁶ studied the ideal conditions to expand the selectivity for ethers by modifying the pure glycerol/isobutene molar ratio and temperature. Etherification of glycerol with isobutene results in the substitution of some or all three hydroxyl groups in the glycerol molecule. Thus, up to five ether isomers can be formed depending on the degree of etherification: two mono-substituted ethers (3-tert-butoxy-1,2-propanediol and 2-tert-butoxy-1,3-propanediol), two di-substituted ethers (2,3-di-tert-butoxy-1propanol and 1,3-di-tert-butoxy-2-propanol), and one tri-substituted ether (1,2,3-tri-tert-butoxy-propane), known as glycerol tert-butyl ether (GTBE).

The mono- and di-ethers are the main products when the molar ratio of pure glycerol/isobutene is less than 1:3. However, tri-tert-butyl-glycerol ethers are produced at significant proportions when molar ratios higher than 1:4 are used. In both cases, secondary products of isobutene oligomerization are detected at the beginning of the reaction, which tend to increase when the temperature exceeds 80 °C. This might occur when the activation energy of the oligomerization reaction is higher than that of etherification²⁶.

Noureddini et al. (1998) investigated the influence of impurities in glycerol on the etherification reaction. The authors found that the presence of methanol and water residue from the oil transesterification process can consume the etherification agent, reacting with isobutylene and forming methyl-tert-butyl ether and tert-butyl alcohol, respectively²⁷. Furthermore, the presence of sodium hydroxide deactivates the catalyst and reduces the reaction yield, suggesting that the absence of crude glycerol pretreatment may result in undesired compositions and low conversion rates. In order to minimize these effects, the authors neutralized crude glycerol with Amberlyst-15, preventing the formation of sodium salts. The etherification reaction of crude glycerol pretreated with Amberlyst-15 showed the same behavior as that of pure glycerol.

Di Serio et al. (2010) proposed a new process in which GTBE were extracted with biodiesel as extraction agent⁶⁸. The final product was a mixture of biodiesel and GTBEs with glycerol content below the required level, which can be used directly as diesel additive. The applied reaction settings were: isobutene/ glycerol molar ratio of 2; 1.1% (m/m) Amberlyst-15; temperature of 92 °C; pressure of 15 bar, and reaction time of 480 min. The performance of the process was evaluated by means of preliminary kinetic analysis, demonstrating satisfactory results.

Klepacova et al. (2003, 2006)^{28,29} evaluated various catalysts for the etherification of glycerol with isobutene: ion-exchange resins Amberlysts (A) and large-pore zeolites (HY and H-BEA). The conversion results suggested that Amberlysts were the most active catalysts due to the pore size and high degree of cross-linking structure that allows the formation tert-butyl-ether of glycerol. Table 3 summarizes some reaction methodologies (molar ratio of etherification agent/glycerol, temperature, reaction time, and catalyst) used for the conversion of glycerol into ethers using alkenes and alcohols.

Etherification of glycerol produces compounds of lower polarity and viscosity, hence they are often volatile³⁰. GTBEs are excellent additives for diesel and biodiesel fuels. Studies have shown that glycerol ethers, i.e., a mixture of 1,3-di-, 1,2-di- and 1,2,3-tri-tert-butyl glycerol, can be incorporated into standard diesel fuel that contain about 30 - 40% of aromatic compounds. This addition leads to a significant reduction in the emission of particle matters, hydrocarbons, carbon monoxide, and aldehydes. Also, GTBE can increase the octane number of fuel but, since it is a branched molecule, lowers its cetane number^{24,31}. Table 4 shows some of the physicochemical properties of biodiesel and diesel oil containing 400 ppm sulfur and 31% aromatic compounds, blended with 5% (v/v) GTBEs, with composition 70:10:20²⁴ and 24:62:14³¹.

Table 4 - Parameters of diesel-glycerol ether blend

Parameter	Diesel	Diesel blend			
Solubility*	-	Infinite			
Flashpoint*	76.6 °C	52.2%			
Cetane number*	43	44			
Specific mass, 16 °C**	85.01 kg.m ⁻³	841.9 kg.m ⁻³ .			
Viscosity**	4.5 mm ² .s ⁻¹	2.5 mm ² .s ⁻¹			
Source: Kesling (1994); Hunt (1998)					

Karas et al. (1994) studied the emission of pollutant gases from a diesel engine. The addition of 5% (w/w) GTBEs to certified diesel (0.25% sulfur, 43% aromatic compounds, cetane number: 39) substantially reduces the emission of carbon monoxide and hydrocarbons³². The ethers leads to a slightly reduction in particle matter, but it frequently goes with an increase of the NO_x emission (Figure 2).

Table 3 – Etherification of glycerol

		Reaction conditions					
Reference	Glycerol	Etherification agent	Molar ratio	Temperature	Time	Catalyst	
Klépácová et al. (2003) ²⁸	Pure	Tert-butanol	1:4	90 °C	3 h	Amberlyst-15	
Karinen and Krause (2003) ²⁶	Pure	Isobutylene	1:3	80 °C	7 h	Amberlyst-35	
Arredondo et al. (2007) ³³	Pure	Methanol	1:2	150 °C	4 h	Amberlyst-15	
Melero et al. (2008) ¹²	Pure	Isobutylene	1:4	75 ⁰C	4 h	Sulfone silica	
Mota et al. (2009) ³⁴	Pure	Benzyl alcohol	1:3	110 °C	2 h	A-35 and zeolite β	
Pariente et al. (2009) ³⁵	Pure	Ethanol	1:9	160 °C 200 °C	6 h	A-15 zeolites, graphite silica	
Noureddini et al. (1998) ²⁷	Pretreated	Isobutylene	1:3	80 °C	2 h	A-15	

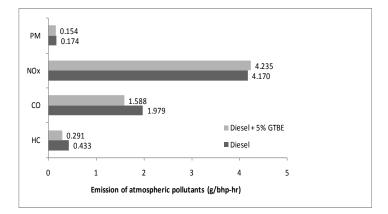


Figure 2 – Emissions from GTBE-fuel blends. PM: particle matter; NOx: nitrogen oxides; CO: carbon monoxide; HC: hydrocarbons. Source: Karas et al. (1994).

Glycerol acetals and ketals

Acetals and ketals derived from glycerol are obtained by acetalization or transacetalization of glycerol in acid medium with aldehydes and ketones under the action of acid catalysts. Their structure contains R_1 and R_2 radicals, which generally are hydrogen atoms or a methyl, ethyl or propyl radical, and a methyl or ethyl radical at R_3^{36} .

According to Mota et al. $(2009)^{30}$, acetalization of glycerol with ketones almost exclusively results in the formation of a ketal. The ketal contains a five-member ring due to dehydration of the hemiketal and the formation of a tertiary carbocation that is rapidly attacked by the central hydroxyl group, forming the ring. The reaction with aldehydes forms two acetals by dehydration of the hemiacetal through an $S_N 2$ mechanism.

The first study on the acetalization of pure glycerol was published in 1958 by Piantadosi et al. Table 5 shows some other reaction settings for the formation of glycerol acetals and ketals.

Delfort et al. (2003) adding 1-40% (v/v) of acetals to diesel oil, observed that the blend solubility was favorable to the separation of compounds during its storage³⁶. By means of compression ignition engine test, Nord and Haupt (2005) detected that glycerol acetals/ diesel mixture didn't alter the physicochemical characteristics of fossil fuel (Table 6) and it has lower number of particle materials; however, a high quantity of hydrocarbons and carbon monoxide, 4.9 and 3.8% respectively, are emitted (Figure 3)³⁷. According to the authors, such behavior is attributed to a reduction in cetane number that delays the onset of combustion and reduces the efficiency of the engine. The lower cetane number may also explain the reduced formation of NOx. In contrast, a moderate increase of formaldehyde and acrolein formation was observed, in comparison to acetaldehyde, probably due to incomplete fuel combustion, decomposition and/or oxidation of the acetal.

Table 6 – Parameters of glycerol acetal-diesel blend

Paran	neter	Pure diesel	Diesel blend
Density (kg.m ⁻³)		815	810
Cetane number		52	51
Distillation (°C)	Initial	180	109
Distillation (C)	95% distilled	285	286
Flash point (°C)		60	32
Cold filter pluggi	ng point (°C)	- 35	less than - 35
Cloud point (°C)		- 24	- 40
Viscosity, 40 °C (mm ² .s ⁻¹)		1.9	1.6
Corrosivity, copper corrosion		1 A	1 A
Lubricity (um)		350	367
Thermal value (M.kg ⁻¹)		43.1	32.0
Source: Nord and Ha	aupt (2005).		

Table 5 – Acetalization of glycerol

	Reaction conditions					
Reference	Glycerol	Etherification agent	Molar ratio	Temperature	Time	Catalyst
Piantadosi (1958) ⁴¹	Pure	Hexadecanal dimethyl acetal	2:1	140 °C	3 h	2.10 ⁻⁴ mol % Sulfosalicylic acid
Bruchmann et al. (1999) ³⁹	Pure	Acetone	1:4	75 ⁰C	9 h	0.05 mol % p-Toluenesulfonic acid
Delfort et al. (2003) ³⁸	Pure	n-Butyraldehyde	1:1	54 °C	7 h	2.6 % Amberlyst-15
Setsuo et al. (2008) ⁴²	Pure	Isobutyraldehyde	1:1.2	130 °C	3 h	0.35 mol Phosphoric acid
Mota (2009) ¹³	Pure	Acetone or formaldehyde	1:1.2	70 °C	1 h	Zeolite Beta
Garcia et al. (2008) ⁴⁰	Crude	Acetic anhydride	1:1.6	Room temperature	4 h	-

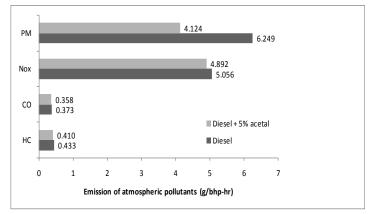


Figure 3 – Emissions of acetal-fuel blends. PM: particle matter; NOx: nitrogen oxides; CO: carbon monoxide; HC: hydrocarbons. Source: Nord and Haupt (2005).

Adding ketals to gasoline, Mota et al. (2010) observed a significant reduction of gum formation in conventional gasoline and ethanol blended gasoline. In contrast, the addition of acetals leads to gum formation. One hypothesis to explain such contradictory behavior is the radical reactions and, consequently, the polymerization of olefins present in gasoline³⁸.

The acetal obtained for Bruchmann et al. (1999)³⁹, called acetal-1, apparently does not meet the requisite of a low flashpoint and oxidation stability of biodiesel. Garcia et al. (2008)⁴⁰ synthesized a new acetal (2,2-dimethyl-1,3-dioxan-4-yl-methyl acetate) from crude glycerol and acetic anhydride, capable to improve the biodiesel viscosity, flashpoint and oxidation stability.

Glycerol esters

Triacetin, triacetate ester of glycerol, is a colorless fuel oil, being poorly soluble in water^{43,44}. Triacetin can be obtained by means of methyl acetate transesterification or glycerol esterification with acetic acid, also yielding in di-acetin and mono-acetin (intermediate products). According to Gelosa (2003), conversion efficiency is widely influenced by the reaction mechanism and the equilibrium parameters, being strongly unfavorable to the dehydration of acetic acid⁴⁵:

Glycerol + acetic acid \rightleftharpoons monoacetin + water (1) Monoacetin + acetic acid \rightleftharpoons diacetin + water (2) Diacetin + acetic acid \rightleftharpoons triacetin + water (3).

The author therefore investigated this organic synthesis catalyzed by acid polymer resin using reactive chromatography, which consists of the simultaneous reaction and separation of the products. The reactor permitted to obtain high conversion rates of glycerol and high purity of the products⁴⁵. Later, Mota et al. (2008)⁴⁶ evaluated the performance of glycerol acetylation using different solid acid catalysts, whom proposed the kinetic mechanism for glycerol into mono-, di- and triacetin. In such work, amberlyst-15 was found to be the most active catalyst, converting 97%, being followed by montmorillonite K-10, Nb₂O₅ and the zeolites HZSM-5 and HUSY. Even expected, the catalyst acidity was not an indicator its catalyst efficiency, with zeolites presenting low conversion and selectivity for di- and triacetin despite its high acidity. Such chemical behavior can be explained by diffusion limitations within the zeolite pores. Other similar reaction as summarized in Table 7 using different types of acid catalysts.

Delgado (2003) produced glycerol triacetate by the reaction of crude glycerol with methyl acetate and potassium hydroxide. When applied as biodiesel additive the glycerol yielded in a high freezing point and low viscosity of biofuel (Table 8) ⁴⁷.

Reference	Reaction conditions					
	Glycerol	Etherification agent	Molar ratio	Temperature	Time	Catalyst
Gelosa (2003) ⁴⁵	Pure	Acetic acid	1:4.5	80 °C	50 min	15% polymer resin
Mota et al. (2008) ⁴⁶	Pure	Acetic acid	1:3	110 °C	30 min	Amberlyst-15, K-10, Nb ₂ O ₅ , HZSM-5, and HUSY
Ferreira et al. (2009) ⁴⁸	Pure	Acetic acid	1:16	110 °C	3 h	10% NaUSY zeolite doped with PMo
Balaraju et al. (2010) ¹⁴	Pure	Acetic acid	1:5	120 °C	3 h	4% Niobia doped with TPA

Table 8 - Parameters of glycerol ester-fuel blends

Parameter	Biodiesel	Biodiesel blend		
Parameter	Diodiesei	5% Triacetate	10% Triacetate	
Density* (kg.m ⁻³)	859.2	868.9	880.6	
Freezing point* (°C)	- 7	- 16	- 17	
Viscosity*, 40°C (mm ² .s ⁻¹)	4.20	4.21	4.25	
Flashpoint** (°C)	157.5	153.5	154.5	
Oxidation stability** (h)	9.2	9.7	10.0	
Source: *Delgado (2003); Garcia (20	08).			

Alcohols

Glycerol can be catalytically converted into a complex mixture of lower alcohols using inorganic catalysts (supported ZrO₂⁴⁹ and copper⁵⁰) bacterium species such as Clostridium^{51,52,53,54}, Klebsiella and Citrobacter^{55,56}, Enterobacter⁵⁷, Escherichia coli¹⁵, and Saccharomyces cerevisiae^{58,59}.

Table 9 – Fermentation of glycerol

erol is dehydrated into 3-HPA, followed by hydrogenation of 1,3-propanediol by NADH₂. On the other hand, glycerol is converted into glyceraldehyde-3-phosphate by DHA and into pyruvate which, in turn, is further metabolized to produce NADH, and other subproducts (acetate, lactate, butyrate, ethanol, H₂ and CO₂)⁶¹. According to Barbirato et al. (1998), industrial production of 1,3-propanediol by means of Clostridium butyricum presented reasonable efficiency. The Table 9 shows the different types of bacterial species, media and growth conditions used for the production of 1,3-propanediol^{62,63}. Most researchers use the pure glycerin. Rangaswamy, et al. (2010) used the crude glycerin, byproduct of biodiesel production from jatropha, with about 18-22% glycerol, 9% of free fatty acids, 29% soap, 10% moisture and volatile impurities, 14.5% methanol, 3% of methyl esters, 2.5% of sediment and pH 3.863.

Reference	Major product	Culture conditions
Forsberg (1987) ⁵¹	1,3-propanediol	Enrichment culture of <i>Clostridium</i> containing 2% pure glycerol incubated at 35 °C, pH 6.0, under stirring.
<u>Homann</u> et al. (1990) ⁵⁵	1,3-propanediol	Enrichment culture of <i>Klebsiella</i> and <i>Citrobacter</i> containing 2% pure glycerol incubated at 32 °C, pH 7.0 under stirring.
<u>Barbirato</u> et al. (1995)⁵ ⁷	1,3-propanediol	Enrichment culture of Enterobacter containing 2% pure glycerol incubated at 30 °C, pH 7.0, under stirring.
Biebl (2001) ⁵³	Butanol	Enrichment culture of <i>Clostridium pasteurianum</i> containing 2% pure glycerol incubated at 35 °C, pH 6.0 under stirring.
Tang et al. (2009) ¹⁵	1,3-propanediol	Enrichment culture of <i>Escherichia coli</i> containing 2% pure glycerol incubated at 30 °C, pH 6.8, under stirring.
Yu et al. (2010) ⁵⁹	Ethanol	Enrichment culture of Saccharomyces cerevisiae containing 2% pure glycerol incubated at 30 °C, neutral pH, under stirring.
Rangaswamy et al. (2010) ⁸³	1,3-propanediol	Enrichment culture of <i>Klebsiella pneumoniae</i> containing 2% crude glycerol incubated at 25 °C, pH 8.0, under stirring.

Fermentation of glycerol by different microorganisms has been reported recently⁵⁹.

Composition	Energy (MJ/kg)	Motor octane number
Glycerol/propanol/gasoline (6:60:34)	33.25	> 100
Propanol/propanediol/gasoline (40:40:20)	28.63	> 100
Ethanol/propanediol/gasoline (14:10:76)	38.05	84
Source: Fernando et al. (2007).		

The application of glycerol as raw material for ethanol manufacture was evaluated recently, being feasible with recombinant S. cerevisiae strains. 1,3-Propanediol, one of the oldest fermentation products, was obtained from glycerol for the first time in 1881⁶⁰. Glyc-

The use of alcohols derived from glycerol was studied by Fernando and colleagues (2007) in commercial gasoline. They evaluated the amount of energy and octane number of the mixtures (Table 10)⁶⁴. The 14:10:76 ethanol/propanediol/gasoline mixture present-

ed the highest energy value, but the other mixtures can also be used as fuel for spark ignition since their octane number is higher than 100.

Anhydrous ethanol is added to gasoline for ignition engines in various countries, including Brazil. The use of ethanol as an additive of unleaded gasoline improves the performance of the engine and reduces significantly the carbon monoxide and hydrocarbon emissions (46.5% and 24.3%, respectively), though it increases the CO₂ emissions in about 7.5% ⁶⁵. Furthermore, addition of ethanol to diesel can decrease the particle matter formation, depending of the engine design. Nevertheless, considering the overall combustibility of such binary mixture, compere to pure diesel, some safety measures are required to its storage⁶⁶. Ahmed et al. (2001)⁶⁷ has reported a reduction of 41% in particle matter and of 5% in NOx emissions when ethanol-diesel mixtures were used in vehicles engines.

Conclusion

Oxygenated glycerol derivatives produced by etherification, acetalization, esterification and fermentation of glycerol represent a promising alternative energy sourcel, allowing the reuse of renewable residues, reduce the costs of residue treatment and increase the commercial coast of glycerol. However, most studies have used purified glycerol as raw material, hence crude glycerol leads to catalyst deactivation and lower chemical conversions.

References

- 1. Brasil. Presidência da República. Lei nº 11.097, de
- 13 jan. 2005. Diário Oficial da União. Section 1. 14 jan. **2005**.
- 2. Schuchardt, U.; Sercheli, R.; Vargas, R. M.; *J. Braz. Chem. Soc.* **1998**, 9, 199.
- 3. Costa Neto, P. R., Rossi, L. F. S. *Quim. Nova.* **2000**, 23, 531.
- 4. Pinto, A. C.; Guarieiro, L. L. N.; Rezende, M. J. C.;
- Ribeiro, N. M.; Torres, E. A.; Lopes, W. A.; Pereira, P. A.
- de P.; Andrade, J. B. J. Braz. Chem. Soc. 2005, 16, 1313.
- 5. Johnson, D. T.; Taconi, K. A. *EnViron. Prog.* **2007**, 26, 338.

6. Brown, R. http://www.icastusa.org/images/projects/ biodiesel/biodiesel_coproduct_markets.pdf; Biodiesel Co-Product Markets in Wyoming, Wyoming Department of Agriculture, and International Center for Appropriate and Sustainable Technology, Lakewood, CO, **2007**.

7. Holm-Nielsen, J. B.; Lomborg, C. J.; Oleskowicz-Popiel, P.; Esbensen, K. H. *Biotechnol. Bioeng.* **2008**, 99, 302.

8. Lammers, P. J.; Kerr, B. J.; Weber, T. E.; Dozier, W. A.; Kidd, M. T.; Bregendahl, K.; Honeyman, M. S. *J. Anim. Sci.* **2008**, 86, 602.

9. Cerrate, S.; Yan, F.; Wang, Z.; Coto, C.; Sacakli, P.; Waldroupand, P. W. *Int. J. Poult. Sci.* **2006**, 5, 1001.

10. Lammers, P. J.; Kerr, B. J.; Honeyman, M. S.; Stalder, K.; Dozier, W. A.; Weber, T. E.; Kidd, M. T.; Bregendahl, K. *Poult. Sci.* **2008**, 87, 104.

11. Nascimento, M. da G.; Costa Neto, P. R.; Mazzuco, L. M.. *Biotec. Ciênc. & Desenv.* **2001**, 19, 28.

12. Melero, J. A.; Vicente, G.; Morales, G.; Paniagua, M.; Moreno, J. M.; Roldan, R.; Ezquerro, A.; Pérez.

Appl. Catal. A: Gen., 2008, 346, 44.

13. Mota, C J. A.; Gonçalves, V. L. C.; Silva, C. X. A. da. *Green Chem.*, **2009**, 11, 38–41

14. Balaraju, M.; Nikhitha, P.; Jagadeeswaraiah, K.; Srilatha, K.; Sai Prasad, P. S.; Lingaiah, N. *Fuel Process. Technol.* **2010**, 91, 249.

15. Tang, X.; Tan, Y.; Zhu, H.; Zhao, K.; Shen, W. *Appl Environ Microbiol.* **2009**, 75, 1628.

16. Anp – Agência Nacional do Petróleo, Gás Natural e Biocombustíveis. Available at: http://www.anp.gov.br/ Accessed January 9, **2010**.

17. Di Serio, M.; Ledda, M.; Cozzolino, M.; Minutillo, G.; Tesser, R. and Santacesaria, E. Ind. Eng. Chem. Res. **2006**, 45, 3009.

18. Mahajan, S.; Konar, S. K.; Boocock, D. G. B.; J. *Am. Oil Chem. Soc.* **2007**, 84, 189.

- 19. Day, P. Patent WO2008075003, 2008.
- 20. Faria, E. A.; Marques, J. S.; Dias, I. M. Andrade, R.
- D. A.; Suareza, P. A. Z.; Prado, A. G. S. *J. Braz. Chem. Soc.*, **2009**, 20, 1732.
- 21. Doelling, G. L. Patent US2255916, **1941**.
- 22. Queste, S.; Bauduin, P.; Touraud, D.; Kunz, W.; Aub-
- ry, J.-M. Green Chem. **2006**, 8, 822.
- 23. Kesber, W. Patent WO2009147541, **2009**.
- 24. Kesling, H. S.; Karas, L. K.; Liotta, F. J. Patent
- US005308365, **1994**.
- 25. Theodore, E.; Edlund, K. R. Patent US1968033, **1934**.

26. Karinen, R. S.; Krause, A. O. I. *Appl. Catal. A.* **2003**, 306, 128.

27. Noureddini H, Daily WR, Hunt BA. Chem Biomol

Eng Res. 1998, 13, 121.

28. Klepacova, K.; Mravec, D.; Bajus, M. Petrol. and Coal, **2003**, 45, 54.

29. Klepacova, K.; Mravec, D.; Bajus, M. *Chem. Pap.* **2006**, 60, 224.

30. Mota, C. J. A., Silva, C. X. A.; Gonçalves, V. L. C. *Quim. Nova.* **2009**, 32, 639.

- 31. Hunt, B. A. Chem. Biomol. Eng. Res. 1998, 13, 121.
- 32. Karas, L. J.; Kesling, H. S.; Liotta, F. J.; Nandi, M. K. In: ACS, Div. of Fuel Chemistry. **1994**, 39, 316.
- 33. Arredondo, V. M.; Back, D. J.; Corrigan, P. J.; Kreuzer, D. P.; Cearley, A. C. Patent WO2007/113776, **2007**.

34. Mota, C. J. A.; Silva, C. R. B. da; Gonçalves, V. L. C.;

Lachter, E. R. J. Braz. Chem. Soc. 2009, 20, 201.

35. Pariente, S.; Tanchoux, N.; Fajula, F. *Green Chem.* **2009**, 11, 1256.

36. Delfort, B.; Durand, I.; Jaecker, A. Lacome, T.; Montagne, X. Paille, F. Patent US2003163949, **2003**.

37. Nord, K. E.; Haupt, D. *Environ. Scie. & Techn.* **2005**, 39, 6260.

- 38. Mota, C. J. A.; Silva, C. X. A. da; Rosenbach Jr., N.; Costa, J.; Silva, F. da. Energy Fuels. **2010**, 24, 2733.
- 39. Bruchmann, B.; Karl, H.; Helmut, G.; Michael, H. Patent US5917059, **1999**.

40. Garcia, E.; Laca, M.; Pérez, E.; Garrido, A.; Peinado, J. *Energy & Fuels*. **2008**, 22.

41. Piantadosi, C.; Anderson, C. E.; Brecht, E. A.; Yarbro, C. L. *J. Am. Chem. Soc.*, **1958**, 80, 6613.

42. Sato, S.; Shigueru Araujo, A.; Miyano, M. Patente US 0207927. **2008**.

43. Galan, M.-I.; Bonet, J.; Sire, R.; Reneaume, J.-M.; Plesu, A. E. *Bioresour. Technol.* **2009**, 100, 3775.

44. Ogawa, T. Moriwaki, N. Fujii, R.; Tanaka, K.; Mori,

E.; Saitou, M.; Yoshizawa, H.; Sakaguchi, H. *Kitasato Arch. Exp. Med.* **1992**, 65, 33.

45. Gelosa, D. Ind. Eng. Chem. Res. 2003, 42, 6536.

46. Mota, C. J. A.; Gonçalves, V. L. C.; Pinto, B. P.; Silva, J. C. *Catal. Today.* **2008**, 133, 673.

- 47. Delgado, P. J. European Patent EP1331260, 2003.
- 48. Ferreira, P.; Fonseca, I. M.; Ramos, A. M.; Vital, J.;
- Castanheiro, J. E. Catal. Commun. 2009, 10, 481.

49. Kurosaka, T.; Maruyama, H.; Naribayashi, I.; Sasaki, Y. *Catal. Commun.* **2008**, 9, 1360.

50. Guo, L.; Zhou, J.; Mao, J.; Guo, X., Zhang, S. *Appl. Catal. A: Gen.* **2009**, 367, 93.

- 51. Forsberg, Cecil W. *Appl. Environ. Microbiol.* **1987**, 53, 639.
- 52. Himmi, E. H.; Bories, A.; Barbirato, F. *Bioresour. Technol.* **1999**, 67, 123.
- 53. Biebl H. J. Ind. Microbiol. Biotechnol. 2001, 27, 18.

54. Nakamura, C. E.; Whited, G. M. *Curr Opin Biotechnol.* **2003**, 14, 454.

55. Homann, T.; Tag, C.; Biebl, H.; Deckwer, W.D.;

Schink, B. Appl. Microbiol. Biotechnol. 1990, 33, 121.

56. Menzel, K.; Zeng, A.-P.; Deckwer, W.-D. *Enzyme Microb. Technol.* **1997**, 20, 82.

57. Barbirato, F.; Camarasa-Claret, C.; Grivet, J. P.;

Bories, A. Appl. Microbiol. Biotechnol. 1995, 43, 786.

58. Yazdani, S. S.; Gonzalez, R. Metab. Eng. 2008, 10, 340.

59. Yu, K. O.; Kim, S. W.; Han, S. O. *Biores. Tech.* **2010**, 101, 4157.

60. Contiero, J.; Silva, G. da P.; Mack, M. *Biotechn. Adv.*, **2009**, 27, 30.

61. Saxena, R. K.; Anand, P.; Saran, S.; Isar, J. *Biotech. Adv.* **2009**, 27, 895.

62. Barbirato, F.; Himmi, E. H.; Conte T.; Bories A. *Indust. Crops Prod.* **1998**; 7, 281.

63. Rangaswamy, V.; Kannabiran, M.; Rangaswamy, V. *New Biotech*. 2010, 00, 00.

64. Fernando, S.; Adhikari, S.; Kota, K.; Bandi, R.. *Fuel*, **2007**, 86, 2806.

65. Al-Hasan, M. *Ener. Conv. n and Manag.* **2003,** 44, 1547.

66. Hansen, A. C.; Zhang, Q.; Lyne, P. W. L. *Bioresour. Technol.* **2005**, 96, 277.

67. Ahmed I. SAE. 2001, technical paper 2001-01-2475.
68. Di Serio M; Casale L.; Tesser, R., and Santacesaria, E.. *Energy Fuels*, 2010, XXXX, 000.

69. Patzer, R. Agricultural Utilization Research Institute. Marshall, MN, USA, **2007**. Available at: http:// www.auri.org/research/Glycerin%20Report%20Final. pdf. Accessed July 22, /2010.

70. Demirbas A. *Energy Sour Part A Recov Util Environ Effects*. **2009**, 31, 1770.

71. Frusteri, F.; Arena, F.; Bonura, G.; Cannilla, C.;

Spadaro, L.; Di Blasi, O. *Appl. Catal. A: Gen.* **2009**, 367, 77.

72. Rahmat, N.; Abdullah, A. Z.; Mohamed, A. R. *Renew Sustain Energy Rev.* **2010**, 14, 987.