# STUDENTS INTEREST ON ENTREPREUNEUR MOVEMENTS (analytic descriptive study on students of STKIP Siliwangi Bandung)

# <sup>1</sup>Melpa Butarbutar, <sup>2</sup>Kamaludin

1,2 IKIP SILIWANGI

<sup>1</sup>melpawd13@yahoo.com.id

# **ABSTRACT**

The purpose of this research are to: 1) Describe and analyze student's response to entrepreneurship learning conducted by STKIP Siliwangi Bandung, 2) Describe and analyze student interest of STKIP Siliwangi Bandung about entrepreneurship movement, 3) Describe and analyze the effectiveness of entrepreneurship learning conducted by STKIP Siliwangi Bandung and how much that can be perceived benefits by it students, and 4) Analyze the relationship between entrepreneurship learning with student interest of being an entrepreuneur in STKIP Siliwangi Bandung. Method used in this research is study analytic descriptive with data collection techniques entrepreuneurial questionnaire. The population in this study was the STKIP students from the PendidikanLuarSekolah Education program who have received the Entrepreneurship course study. Samples were taken as many as 20 people by proportional random sampling. The results of the research are: 1) The learning process of entrepreneurship carried out by STKIP Siliwangi Bandung get good response from the students. 2) Most students show affection in entrepreneurship although they cannot be regarded as interest of becoming an entrepreneur because it can be influenced by other external and internal factors. 3) Effectiveness of entrepreneurial learning can be perceived by students because there has been a change of students mindset that after school graduation they should not always be a job seeker but also had a chance to become an entrepreneur. 4) There is a very low relation between entrepreneurship learning and entrepreneurship interest.

**Keywords**: entrepreuneur movements, students entrepreuneur interest

# A. PRELIMINARY

The rapid increase of population in Indonesia is causing various social problems, such as unemployment, poverty, and environmental damage. Such conditions will certainly disrupt national development and stability. There are 5 (five) basic needs that human beings must have to live a reasonable life, that is: (1). Food; (2). Clothing; (3). Shelter; (4). Education and (5). Recreation / entertainment. In fulfilling the necessities of life every adult individual must work to have a source of income. This causes the unemployment rate to increase because the number of workers is much more than the available employment. The conditions faced will be further aggravated by the global competition situation, such as, the implementation of the MEA (ASEAN Economic Community) which will confront the graduates of Indonesian universities to compete freely with graduates from foreign universities. Therefore, university graduate scholars need to be directed and supported to be not only oriented as a job seeker but also able

e-ISSN: 2580-7692 p-ISSN: 2252-4738

and ready to become a job creator. It need real solutions that can help overcome these problems for example by increasing entrepreneurial spirit among students.

Entrepreneurship is the spirit, attitude, behavior, and ability of a person in handling business or an activity that leads to searching, creating, applying new ways of working, technology and products by improving efficiency in order to provide better service and gain greater benefits (Presidential Instruction No. 4 of 1995, GN-MMK).

The International Organization (ILO) report notes that the number of unemployed in Indonesia over the years of 2009 reached 9.6 million people (7.6%), and 10% of them are undergraduate. Data from the Indonesian Central Bureau of Statistics supports the ILO's statement showing that most of the unemployed in Indonesia are those with Diploma / Academy / Higher Education Graduates, and only 10% are interested in entrepreneurship. In other words, college graduates have not been able to create independence. (Syaifullah&Chavchay, 2009), states that qualitatively young generation have pure, innovative, and creative ideals. This is a strategic element that youth is a great energy in the change of a nation. This means that youth must begin to change their mindset to no longer just seek safety zones by becoming office workers as staff or as civil servants. Youth must have the skills to be able to deal with the increasingly widespread competition. (Zimmerer, 2002) states, that one of the factors driving the growth of entrepreneurship in a country lies in the role of universities through the implementation of entrepreneurship education. The university is responsible in educating and giving entrepreneurship ability to the students so that after graduation later they dare to choose entrepreneurship as their career. College parties need to apply a concrete entrepreneurship learning pattern based on empirical inputs to equip students with meaningful knowledge in order to encourage entrepreneurial spirit for entrepreneurship.

Entrepreneurs are people who create welfare for others, find new ways to use resources, reduce waste, and create jobs that people like (Survana, 2013). Prawirokusumo in (Suryana, 2013) also argues that an entrepreneur is those who make creative and innovative efforts by developing ideas and gathering resources to find opportunities and improvements in life.

Education that supports the success of entrepreneurship should not be interpreted just as formal education in school. Entrepreneurship education is one of the study course of PendidikanLuarSekolah Education program which can be obtained anywhere in the social life of the community such as: (1). Basic home skills education with parents as first and foremost educators / teachers; (2). Formal education in elementary school to university; (3). Non-formal education, such as courses, training, seminars, and so on; (4). Education at work or company during apprenticeship, internship, part time work, and so on. (Sudjana, 2004) defines nonformal education as any organized and systematic activity outside established school systems, carried out independently or an important part of a broader activity, which is purposely made to serve certain learners in achieving their learning objectives. The influence (outcome or impact) is the ultimate goal of PendidikanLuarSekolah education program. These influences include: (a) changes in the standard of living from graduates characterized by the acquisition of employment, or entrepreneurship, increased revenue, health and self-appearance, (b)

e-ISSN: 2580-7692 p-ISSN: 2252-4738

teaching others to the learning outcomes they have and perceived by the graduates, (c) increased participation in social activities and community development, both participation of ideas, energy, property and funds.

Findings from various studies on the various factors that can shape one's entrepreneurial behavior show that entrepreneurship can be studied and shaped as it is delivered (Johnson, 1990). In other words, one's entrepreneurial intentions are influenced by a number of factors that can be seen in an integral framework involving various internal and external factors (Johnson, 1990). Internally, innovation is influenced by factors that come from individuals, such as tolerance, education, experience, and courtesy. While external factors such as the environment will affect role models, activities, and opportunities. Therefore, innovation evolves into an entrepreneur through a process influenced by the environment, organization, and family (Suryana, 2013).

Being an entrepreneur not only just about having a large capital, but also need basic knowledge about entrepreneurship and having interest of entrepreneurship that is not in the form of material. According to (Cashmere, 2013), entrepreneurs is someone who has the courage to take risks to open a business on various occasions.

Interests can be interpreted as factors that exist in a person that causes the person is attracted by or away from various objects, people, and activities contained in the environment (Sudjana, 2004). Many internal factors influence interest, such as concentration, curiosity, motivation, and need. Needs are a very important factor. Interest and needs have a very close relationship. For example, an individual's educational interest or interest in learning will be closely related to the learning needs.

STKIP Siliwangi Bandung has placed entrepreneurship course as compulsory subject in the learning process teaching. It aims to provide a stock of knowledge in order to help grow entrepreneurial interests for students. A learning will not be monitored its effectiveness if not evaluated. Evaluation of the learning process that has been going on and evaluation of the impact of learning outcomes on student entrepreneur interest. Students are subject to study at the college level that has a meaning of the human component that occupies a major position in the learning process. In the Government Regulation Number 19 Year 2005 stated that "Learners are members of the community who seek to develop their potential through the learning process available on the path, ladder, and certain types of education". Based on the background and urgency of the research that has been described above, in this study the authors will examine and assess student responses to the learning process, analyze the extent to which the effectiveness of entrepreneurship learning process that has been held can be perceived benefits by students, analyze student entrepreneur interest, whether or not there is a relationship between entrepreneurship learning and student entrepreneurship interest.

# **B. INTENTION**

Based on the problems that have been stated above, this study aims to:

1. Describe and analyze student responses to entrepreneurship learning process conducted by STKIP Siliwangi Bandung.

e-ISSN: 2580-7692 p-ISSN: 2252-4738

- 2. Describe and analyze the interest of STKIP Siliwangi Bandung students toward the entrepreneurial movement.
- 3. Describe and analyze the effectiveness of entrepreneurial learning conducted by STKIP Siliwangi Bandung and how much that can be perceived benefits by it students.
- 4. Analyze the relationship between entrepreneurship learning with student interest of being an entrepreuneur in STKIP Siliwangi Bandung.

# C. RESEARCH METHOD

Methods are ways that researchers can use to collect data (Arikunto, 1990). The population used in this study is STKIP Siliwangi Bandung students who have received entrepreneurship course learning. Samples were taken as many as 20 people that represent the population by simple random sampling. Questionnaires used in this study were arranged according to Likert scale model formulated with 5 categories. The statements put forward are qualitative, for the purpose of analyzing this data is adjusted to the nature of the questionnaire statement. Positive statements were scored 5, 4, 3, 2, 1 and for negative statements were scored 1, 2, 3, 4, 5.

The method used is descriptive method. (Nazir, 1999) suggests that descriptive methods are fact-finding with appropriate interpretation, as well as the prevailing procedures in society and certain situations including relationships, activities, attitudes, views, and processes takes place and the effects of a phenomenon. (Surakhmad, 1990) describes the characteristics of descriptive methods, as follows: (1) Concentrate on solving actual problems; (2) The data collected is initially compiled, described and then analyzed and interpreted data results. The interpretation is based on the percentage of alternative answers that have been raised by the respondents. Descriptive method is also called analytical method. As for knowing whether or not there is relationship between entrepreneurship learning as dependent variable and entrepreneurship interest of student as independent variable then research is correlation. (Arikunto, 1990) argues that: Correlation research aims to find out whether there is a relationship or not, and if there is, how closely the relationship itself.

TABLE 1- CORPORATE DEVELOPMENT OF VARIABLE INSTRUMENT LEARNING PROCESS ENTREPRENEURSHIP

		State	ement	Amour		nt
Variables	Indicator	Positiv	Negativ	+	_	7
		e	e	Т		<b>L</b>
	1. Entrepreneurship	1 2 2	456	2	3	6
	Education Curriculum	1,2,3	4,5,6	3	3	6
	2 Facilities and					
Entrepreneur	Infrastructure	7.0	0.10	2	2	1
ship	Entrepreneurship	7,8	9,10		Z	4
Learning	Education					
	3. Mastery of matter					
	Entrepreneurship	11,13	12,14	2	2	4
	Education					

4. Evaluation of Entrepreneurship Education	15,16	17,18	2	2	4
Amount of Statement			9	9	18

TABLE 2- CITIES OF VARIABLES INSTRUMENTS INTEREST STUDENTS ENTREPRENEURSHIP

Wasialalaa	I. di	State	mnet	A	moun	ıt
Variables	Indicator	Positive	Negative	+	-	Σ
	1. Having Confidence	1,2,3,13	4,5,6,7	4	4	8
	2. take a risk	8,37,38	9,10,11	3	3	6
Interst in Entrepreneu	3. creative and innovative	25,27	26,12	2	2	4
	4. discipline and hard woerk	28,29	30,31	2	2	4
rship	5. future oriented	14,15,16	17,18,19	3	3	6
	6. Having coriosity	21,22	23,24	2	2	4
	7. honest and independent	32,33,34	20,35,36	3	3	6
	Amount of Statement			19	19	38

# D. RESULT AND DISCUSSION

The questionnaire on entrepreneurial learning consists of 18 questions, while the questionnaire about entrepreneurial interest consists of 38 questions. The two questionnaires are divided into two types: positive and negative. This is made to assess the consistency of students in answering the questionnaire, so that the weight of the obtained value really can be used as a guide to arrange the data as the next analysis material and can be used as a recommendation material in order to answer the research objectives.

**Table 3 - Entrepreneurship Learning Questionnaire (Variable X)** 

No.	Description			eque swe	-	Score	Informa	
NO.	Statment/Question	VA	A	D F	D A	VD A	30016	tion
1.	Entrepreneurship learning at the university level is important and necessary							

No.	Description			eque swe	•		Score	Informa
NO.	Statment/Question	VA	A	D F	D A	VD A	Score	tion
2.	The entrepreneurship material you have received at the university affects your willingness to entrepreneurship							
3.	With the stock of entrepreneurial knowledge that I am now not ready for entrepreneurship							
4.	No need to learn about entrepreneurship to be entrepreneur							
5.	Entrepreneurship knowledge is required as a provision for entrepreneurship							

**Table 4- Entrepreneurship Interest Questionnaire (Variable Y)** 

No.	Description	_		eque 1swe			Score	Informa
NO.	Statment/Question	VA	A	D F	DA	VD A	30016	tion
1.	Creating employment is better than finding a job							
2.	Entrepreneurship can increase one's self esteem							
3.	Entrepreneurship can increase optimism for success							
4.	I am not confident in entrepreneurship							
5.	Many of the jobs that earn more salary than entrepreneurship							

Table 5- Frequency Distribution of Answers to Entrepreneurship Learning (18 questions)

			questions	,		
Frequency <b>Question</b>	VERY AGREE	AGREE	DOUBTFUL	DISAGREE	VERY DISAGREE	SCORE
1	14	6	0	0	0	94
2	9	10	1	0	0	88
3	1	5	5	6	3	65
4	1	1	3	10	5	77
5	16	3	0	1	0	94
6	2	9	3	6	0	53
7	18	2	0	0	0	98
8	12	8	0	0	0	92

Question	VERY AGREE	AGREE	DOUBTFUL	DISAGREE	VERY DISAGREE	SCORE
9	1	8	6	5	0	55
10	5	15	0	0	0	85
11	2	12	5	1	0	75
12	2	16	2	0	0	40
13	9	10	1	0	0	88
14	1	4	5	4	6	70
15	14	5	1	0	0	93
16	3	14	3	0	0	80
17	1	4	5	7	3	67
18	1	4	3	8	4	70
		FII	NAL SCORE			1384

Table 6 - Frequency Distribution of Positive Entrepreneurial Learning Answers

Frequency						
Question	VERY AGREE	AGREE	DOUBTFUL	DISAGREE	VERY DISAGREE	SCORE
1	14	6	0	0	0	94
2	9	10	1	0	0	88
5	16	3	0	1	0	94
7	18	2	0	0	0	98
8	12	8	0	0	0	92
10	5	15	0	0	0	85
11	2	12	5	1	0	75
13	9	11	0	0	0	88
15	14	5	1	0	0	93
16	3	14	3	0	0	80
		FINAI	SCORE			887

From table 6 obtained the percentage of positive questions to the entrepreneurial learning process is 64.09%. Based on the criteria of 100% percentage, 64.09% is more than half, which mean it can be described that from 20 subjects studied there are 13 people (more than half) have a high understanding of entrepreneurial learning.

Table 7- Frequency Distribution of Learning Answers to Negative Entrepreneurship Learning

<b>Frequency</b> Questions	VERY AGREE	AGREE	DOUBTFUL	DISAGREE	VERY DISAGREE	SCORE
3	1	5	5	6	3	65
4	1	1	3	10	5	77
6	2	9	3	6	0	53
9	1	8	6	5	0	55
12	2	16	2	0	0	40
14	1	4	5	4	6	70
17	1	4	5	7	3	67
18	1	4	5	8	4	70
		FINAL S	CORE			497

From Table 7, the result of all negatif itemis 35,91%. Based on the criteria 100% percentage, 35.91% is almost reach half, which mean it can be described that from 20 subjects studied there are 7 people (almost half) have a low understanding of entrepreneurial learning.

This value illustrates that the students are consistent in answering the questionnaire even though the proposed statement is negative. This is seen in the frequency of answers that tend to choose disagree or strongly disagree on items that illustrate the negative things about entrepreneurship learning process. From both data result of research about entrepreneurship learning is positive and negative can be described that from 20 subjects study there are 13 students who have a high understanding of entrepreneurship learning and 7 people have a low understanding. This indicates that there is a student response to entrepreneurial learning.

While the data analysis to know the student response to entrepreneurship learning process can be described as follows:

From the overall problem obtained the ideal score (criterium) is  $20 \times 100 = 2000$  and the score of research results is 1384, then the continuum can be seen in Figure 1.



Figure 1 -Entrepreuneurship learning process in STKIP Siliwangi Bandung

Based on figure 1 can be described that more than half students gave good responses to entrepreuneurship learning course.

Table 8- Frequency Distribution of Answers of Interest in Entrepreneurship

(38 questions)										
Frequency Questions	VERY AGREE	AGREE	DOUBTFUL	DISAGREE	VERY DISAGREE	SCORE				
1	17	3	0	0	0	97				
2	12	8	0	0	0	92				
3	12	8	0	0	0	92				
4	3	2	3	11	1	65				
5	1	3	3	11	2	70				
6	3	6	3	7	1	57				
7	0	1	0	16	3	81				
8	7	13	0	0	0	87				
9	0	3	4	10	3	73				
10	4	3	2	11	0	60				
11	1	7	5	6	1	59				
12	6	10	3	1	0	81				
13	3	12	5	0	0	78				
14	16	4	0	0	0	96				
15	16	4	0	0	0	96				
16	8	11	1	0	0	87				
17	1	2	1	13	3	75				
18	0	3	1	16	0	73				
19	1	0	0	16	3	80				
20	1	6	4	8	1	62				
21	7	13	0	0	0	87				
22	9	11	0	0	0	89				
23	1	6	5	8	0	60				
24	1	10	3	6	0	54				
25	10	10	0	0	0	90				
26	1	6	7	5	1	59				
27	11	11	0	0	0	91				
28	9	11	0	0	0	89				
29	14	6	0	0	0	94				
30	1	3	4	10	2	69				
31	1	4	9	6	0	60				
32	9	11	0	0	0	89				
33	7	13	0	0	0	87				
34	9	11	0	0	0	89				
35	1	1	0	12	6	81				
36	1	0	1	11	7	83				
37	11	9	0	0	0	91				
38	7	10	3	0	0	84				
		FIN	NAL SCORE			3007				

**Table 9- Distribution of Frequency of Interest in Positive Entrepreneurship** 

Frequency  Questions	VERY AGREE	AGREE	DOUBTFUL	DISAGREE	VERY DISAGREE	SCORE
1	17	3	0	0	0	97
2	12	8	0	0	0	92
3	12	8	0	0	0	92
8	7	13	0	0	0	87
12	6	10	3	1	0	81
13	3	12	5	0	0	78
14	16	4	0	0	0	96
15	16	4	0	0	0	96
16	8	11	1	0	0	87
21	7	13	0	0	0	87
22	9	11	0	0	0	89
25	10	10	0	0	0	90
27	11	11	0	0	0	91
28	9	11	0	0	0	89
29	14	6	0	0	0	94
32	9	11	0	0	0	89
33	7	13	0	0	0	87
34	9	11	0	0	0	89
37	11	9	0	0	0	91
38	7	10	3	0	0	84
		FIN	NAL SCORE			1786

From Table 9, it can be seen that the value of all positive items is 59.39%. Based on percentage criterion 59,39% is more than half, which mean it can be described that from 20 subject studied there are 12 people (more than half) have high interest to entrepreneur.

Table 10- Frequency Distribution of Interest Answers to a Negative Entrepreneurship

Frequency Questions	VERY AGREE	AGREE	DOUBTFUL	DISAGREE	VERY DISAGREE	SCORE
4	3	2	3	11	1	65
5	1	3	3	11	2	70
6	3	6	3	7	1	57
7	0	1	0	16	3	81
9	0	3	4	10	3	73
10	4	3	2	11	0	60
11	1	7	5	6	1	59
17	1	2	1	13	3	75
18	0	3	1	16	0	73
19	1	0	0	16	3	80
20	1	6	4	8	1	62
23	1	6	5	8	0	60
24	1	10	3	6	0	54
26	1	6	7	5	1	59
30	1	3	4	10	2	69
31	1	4	9	6	0	60
35	1	1	0	12	6	81
36	1	0	1	11	7	83
FINAL SCORE						1221

From Table 10, the result of all item items is negative about 40.61%. Based on the criteria percentage 40.61% is almost half, meaning can be described that from 20 subjects studied there are 8 people (almost half) have low interest to entrepreneur interest. This value illustrates that the students are consistent in answering the questionnaire even though the proposed statement is negative. This is seen in the frequency of answers that tend to choose "disagree" or "strongly disagree" on the item that describes the negative things about the entrepreneur. From both data result of research about entrepreneurship interest can be described that from 20 subject studied there are 12 people having high interest to entrepreneur interest and 8 people have low interest to entrepreneur interest. This indicates that STKIP Siliwangi Bandung students have a high level of interest in entrepreneur interest.

As for data analysis to know students affection of being an entrepreuneurs on continuum can be showed as:

From overall items obtained ideal score (criterium)  $38 \times 100 = 3800$  and the score of research results is 3007, then the continuum can be seen in figure 2.




Figure 2-Entrepreuneurship interest in students of STKIP Siliwangi Bandung

being an entrepreuneurs.

Based on figure 2 can be described that most of the students have a high interest in

Analysis on the effectiveness of entrepreneurship learning process is obtained as follows: Ideal score (criterium) is  $5 \times 20 = 100$  and the score of research results is 88, then the continuum can be seen in Figure 3.




Figure 3 -Entrepreuneurship learning process in STKIP Siliwangi Bandung

From the question asked can be stated almost entirely students choose strongly agree / agree that the entrepreneurship learning that have been accepted definitely can grow student affection in entrepreneurial interest. Which mean the effectiveness of entrepreneurial learning can be perceived by students at least they can afford to change the mindset of students, that after graduation later should not be a job seeker, but can also become entrepreneurs, although there are many other factors that influence a person's interest to entrepreneurship.

To analyze the relationship between entrepreneurship learning and student entrepreneur interest, the hypothesis used in this research is  $H_0: p = 0$  (There is no relationship between entrepreneurship learning process with student entrepreneurship interest), and  $H_a: p \neq 0$  (There is a relationship between entrepreneurship learning process with student entrepreneurship interest).

**Criteria :** If t score > t table and on the fall curve in the rejection area, then Ho is rejected and Ha accepted.

From data processing results about entrepreneurship learning variable and entrepreneur interest of student obtained correlation coefficient equal to 0,15. Based on the interpretation guidance of correlation coefficient, the result of the correlation coefficient interpretation above is very low (0.15). This is understandable because in addition to entrepreneurial learning, many other external and internal factors influence one's entrepreneurial interest. This is in line with Johnson's (1990) opinion that one's entrepreneurial intentions are influenced by a number of factors that can be seen in an integral framework involving various internal and external factors. To test the significance test of the relationship is whether the relationship found is applicable to the entire population, then tested the significance of product moment so that t count is 0.65 <than t table 2.10 (for dk = 20 - 2 = 18, and the error rate 5%).

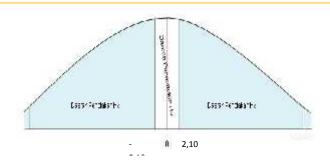


Figure 4 - Moment Product Signifficancy Test

Based on the calculation shown in Figure 4, it is stated that t count falls in the acceptance area of Ho. This means that the Ho states that there is no relationship between entrepreneurship learning process and student entrepreneur interest accepted (if any relationship, very low relation criteria).

#### E. CONCLUSION AND RECOMMENDATION

# 1. Conclusion

The conclusions of this research are as follows: (a) The learning process of entrepreneurship conducted by STKIP Siliwangi Bandung get good response from the students of PendidikanLuarSekolahEducation Program who have received the learning of entrepreneurship material. Of the 20 people who studied as many as 13 people or 64.09% had a high understanding of entrepreneurial learning and 7 people or 35.91% had a low understanding of entrepreneurial learning. (b) STKIP Siliwangi students have an affection in entrepreneur interest. Of the 20 people studied there were 12 people or 59.39% had high interest in entrepreneur, and 8 people 40,61% had low interest to entrepreneur. (c) From the data analysis results to various questions about entrepreneurship materials, students choose strongly agree and agree that the entrepreneurial material thev have received affects their willingness entrepreneurship, where obtained ideal score (criterium) is  $5 \times 20 = 100$  while the score of results the research is 88. This means that the effectiveness of the entrepreneurial learning process can be perceived by the students because it feels able to change the mindset of students that after graduation will not only be a job seeker but also can be an entrepreuneurs.

From the analysis results of the relationship between entrepreneurship learning with student interest in entrepreneurship, obtained correlation coefficient value of 0.15, meaning there is a very low relationship between entrepreneurship learning with student interest in entrepreneurship. Through the significance of the product moment test obtained t count of 0.65 <than t table 2.10 (for dk = 20 - 2 = 18, and 5% error rate), fall in the acceptance zone Ho, which mean the Ho which states no relationship between entrepreneurship learning process and student entrepreneurship interest is accepted (if there is a relationship, the criterion is very low).

# 2. Recommendation

# a. For Educational Institution

Since some entrepreneurs arise because of talents (born entrepreneurs) and some entrepreneurs arise because of education (created entrepreneurship), the role of education (teaching, training, and guidance) is so large and strategic in fostering entrepreneurial human resources, whether arising from talent or especially those arising out of education. Therefore, it is advisable to educational institutions and other related institutions, in order to design educational patterns that can help to instill and grow entrepreneurial human resources, entrepreneurial education that teaches people to create their own business activities, independent, with a curriculum oriented to the business world and work activities.

Educational institutions are expected to expand the network and cooperation, especially with the business and industrial world, so that the internship program as one of the elements of entrepreneurship training / practice for students is becoming wider and diverse.

# b. For Community and Students

Recognizing that the function of learning resources (such as teachers, instructors, trainers, and mentors) is to convey information, guidance, and guidance on how to develop learners from within themselves. Therefore, to become a human resource entrepreneur should be advised to learn to learn by reading many books that match their interests. Seek experience and exchange ideas, then be equipped with a school education either through formal or nonformal education, so that it has the necessary expertise, especially the needed skills, or accomplish something, offer something, and certain skills including a certain foreign language proficiency.

Students need to conduct more in-depth research on other factors that affect student entrepreneur interest, in order to find a solution that is able to form young entrepreneurs that are innovative and creative.

# **BIBLIOGRAPHY**

Arikunto, S. (1990). Dasar-dasar Evaluasi Pendidikan. Jakarta: Rineka Cipta.

Johnson, B. (1990). Toward A Multidimensional Model of Entrepreneurship: The Case of Achievement Motivation adn The Entrepreneur. *Entrepreneurial Theory Practice*, 14(3), 39–54.

Kasmir. (2013). Kewirausahaan. Jakarta: Rajawali Press.

Nazir, M. (1999). Metode Penelitian. Jakarta: Ghalia Indonesia.

Sudjana, D. (2004). *Pendidikan Nonformal*. Bandung: Falah Production.

Surakhmad, W. (1990). Pengantar Penelitian Ilmiah. Bandung: Tarsito.

Suryana. (2013). Kewirausahaan. Pedoman Praktis: Kiat dan Proses Menuju Sukses.

Jakarta: Salemba Empat.

Syaifullah, & Chavchay. (2009). *Generasi Muda Menolak Kemiskinan*. Klaten: Cempaka Putih.

Zimmerer, W. . (2002). *Essentials of Entrepreneurship and Small Business Management* (Third Edit). New York: Prentice-Hall.