The Effect of Different Curing Temperatures on the Properties of Geopolymer Reinforced with Micro Steel Fibers

Mohammed Shaker Amouri Department of Civil Engineering University of Baghdad Baghdad, Iraq mohammed.amori2001m@coeng.uobaghdad.edu.iq

Abstract-In this study, geopolymer mortar was designed in various experimental combinations employing 1% micro steel fibers and was subjected to different temperatures, according to the prior works of other researchers. The geopolymer mortar was developed using a variety of sustainable material proportions (fly ash and slag) to examine the influence of fibers on its strength. The fly ash weight percentage was 50%, 60%, and 70% by slag weight to study its effect on the geopolymer mortar's properties. The optimal ratio produced the most significant results when mixed at a 50:50 ratio of fly ash and slag with 1% micro steel fibers at curing temperature 240°C for 4 hours through two days. The compressive strength of the geopolymer mortar increased by 11%, 11.5%, and 14% after 3, 7, and 28 days when utilizing fibers. The result shows that fly ash with a ratio of 50% by weight of slag improved the compressive strength of the mixture. It was discovered that a combination with 50% of the weight of fly ash with micro steel fibers, when treated at 240°C for curing age of 3, 7, and 28 days, had a flexural resistance rate of 28%, 30%, 33% higher than a mixture without fibers.

Keywords-sustainable material; geopolymer mortar; fly ash; ground granulated blast furnace; slag

I. INTRODUCTION

The primary binder used in concrete production is Ordinary Portland Cement (OPC). The environmental concerns surrounding the manufacturing of OPC are well-known. Furthermore, the amount of energy needed to manufacture only steel and aluminum is equal to that necessary to build OPC [1]. Cement production varies widely due to differences in the availability of raw materials [2]. Sustainable materials are being developed to limit the emission of CO₂ from the cement industry and help recycle the industrial waste by incorporating environmentally friendly materials into civil engineering project [3]. Many cement composites may be found in addition to regular concrete. Various byproducts may be employed to produce blended cement classified as supplementary cementitious materials, such as GGBFS, Fly Ash (FA), and Silica Fume (SF) [4]. FA and slag waste from thermal power plants pose a severe environmental hazard if not treated and repurposed. Since the FA from thermal power plants is buried,

Nada Mahdi Fawzi Department of Civil Engineering University of Baghdad Baghdad, Iraq nada.aljalawi@coeng.uobaghdad.edu.iq

it does long-term damage to the environment by polluting the groundwater and harming the farmlands [5]. The byproduct of combustion is a fine powder. A significant amount of this garbage is produced every year, creating a substantial environmental threat. Pozzolanic (siliceous and aluminous) materials may be utilized to minimize waste to some degree [6].

In 1978, the term "geopolymer" was developed to designate a group of mineral binders having a similar chemical makeup to zeolites. On the other hand, geopolymers use polycondensation of silica and alumina precursors instead of traditional Portland/pozzolanic cement to form the matrix. Geopolymers are mainly composed of source materials and alkaline liquids. Alumino-silicate-based raw materials with high silicon (Si) and aluminum (Al) content should be used. Byproducts like FA and SF may be added to the mix. As opposed to other alumino-silicate compounds, geopolymers are a unique creation (e.g. alumino-silicate gels, glasses, and zeolites). Geopolymerization produces higher concentration of solids than alumino-silicate gels or zeolite synthesis [7]. Geopolymer concrete, made from FA and slag, is an excellent alternative to conventional concrete because it is more environmentally friendly and has diverse ingredients and qualities [8]. Therefore, in this paper, the effect of different proportions of FA by weight of slag with deferent curing temperatures is studied.

II. EXPERIMENTAL SETUP

A. Fly Ash

The acquired FA is a fine, glassy powder produced by coal combustion throughout the generation of electrical energy at the ISKEN-MENT-Turkey power station. The chemical composition of the FA used in this research is shown in Table I

B. Slag

The slag utilized in this study complied with ASTM C618 [8] requirements, as shown in Table II.

www.etasr.com

Corresponding author: Mohammed Shaker Amouri

TABLE I.		FLY ASH CHEMICAL COMPOSITION	
Oxide	Content %	(ASTM C618) requirements [9]	
Fe ₂ O ₃	5.35		
Al_2O_3	17.59	Sum of value more than 70%	
SiO ₂	65.63		
SO ₃	0.21	Max. 5%	
MgO	0.84		
CaO	0.98		
L.O. I	2.76	Max. 6%	
K ₂ O	2.33		
Na ₂ O	1.36		

TABLE II. GGBFS CHEMICAL COMPOSITION

Oxide	Content %	(ASTM C618) requirements [9]	
Fe ₂ O ₃	0.35		
Al_2O_3	25.53	Sum of value more than 70%	
SiO ₂	45.88		
SO_3	4.98	Max. 5%	
MgO	4.95		
CaO	37.21		
L.O. I	3.89	Max. 6%	
K ₂ O	2.10		
Na ₂ O	0.96		

TABLE III.	PHYSICAL CHARACTERISTICS OF THE FINE AGGREGATES
------------	---

Sieve size, mm	Cumulative percentage pass	IQS (45-1984), zone 2
10	100	100
4.750	91	90-100
2.360	80	75-100
1.180	71	55-90
0.60	53	35-59
0.30	22	8-30
0.150	7	0-10

TABLE IV.	MECHANICAL PROPERTIES OF MICRO STEEL FIBERS
	ACCORDING TO THE MANUFACTURER

Properties	Micro steel fibers
Tensile strength (MPa)	2600
Diameter (mm)	0.2
Density(kg/m ³)	7800
Length (mm)	13
Aspect ratio	65
Modulus of Elasticity (GPa)	250

C. Sodium Hydroxide

Commercially available NaOH flakes have a 98% purity. NaOH is used to make geopolymer mortar solutions. NaOH is made by melting caustic soda flakes with water. Based on the ratio of the soda flakes added to the water, different molar concentrations may be obtained.

D. Sodium Silicate

The concentration of Na₂SiO₃ is determined by the ratio of Na₂O to SiO₂ and H₂O. The Na₂SiO₃ used in this formulation was produced in the United Arab Emirates.

E. Water

Distilled water was used to dissolve the caustic soda flakes to make the NaOH solution. Tab water was added to the geopolymer mix to improve workability. It conforms to IQS 1703 [10].

F. Fine Aggregates

This research used natural sand from the Al-Ekhadir (Karbala city) area as fine aggregates. It belongs to zone 2 and complies with the physical and chemical characteristics of the Iraqi standard requirements IQS (No.45/1984) [11] as shown in Table III.

G. Micro Steel Fibers

Table IV shows the properties of the micro steel fibers utilized in this research.

H. Superplasticizer

A high range water reducer (superplasticizer) based on modified sulfonated naphthalene formaldehyde condensate was used to improve the geopolymer mortar's workability. It confirmed to ASTM C494 [17].

III. GEOPOLYMER MANUFACTURING

A. Alkaline Solution Preparation

The sodium hydroxide molar concentration was set to 12 molars when making the geopolymer mortar in this experiment. The sodium silicate-to-sodium hydroxide ratio was set at 2:1, and the solution-to-cementitious-material ratio was set at 0.45. Table V shows the sodium hydroxide flakes weight.

TABLE V. AMOUNT OF SOLID NAOH FOR 1kg OF SOLUTION AT SPECIFIED MOLARITY AND WEIGHT CONCENTRATION [1, 12]

Molarity (mole/L)	NaOH concentration (w/w%)	Weight of NaOH flakes (g)	Weight of Water (g)
8	26.2	262	738
10	31.4	314	686
12	36.2	362	638
14	40.4	404	596
16	44	440	560

B. Mixing

The day before it was utilized, the alkaline liquid was produced and then mixed with the superplasticizer before the mixing procedure. The dry components (GGBS, FA, fibers, and sand) were first incorporated by hand for about 2 minutes before the alkaline liquid and superplasticizer were combined at a 75% concentration. After 5 minutes of mixing, the mixture was left for roughly 15 seconds before the remaining 25% of the mixed alkaline liquid was added and then it was recombined for another 5 minutes. Approximately 10 to 15 minutes of mixing time were required to achieve homogeneity as shown in Table VI.

TABLE VI. MIX DESIGN OF 1m³ GEOPOLYMER MORTAR

Mix	Fine aggregates	Water *	FA/Slag ratio	Slag	FA	Sodium silicate solution	NaOH	Micro steel %
G1	1400	75	0.5:0.5	375	375	225	112.5	-
G2	1400	75	0.5:0.5	375	375	225	112.5	1
G3	1400	75	0.6:0.4	450	300	225	112.5	-
G4	1400	75	0.6:0.4	450	300	225	112.5	1
G5	1400	75	0.7:0.3	525	225	225	112.5	-
G6	1400	75	0.7:0.3	525	225	225	112.5	1

weight in Kg/m²

IV. RESULTS AND DISCUSSION

Mortar testing was carried out in accordance with ASTM: C109-2 [13]. Since compressive strength is an essential feature of concrete mixtures or mortar, regular patterns in standard specifications are highly reliant on compressive strength at 3,7, and 28 days of curing age, with varying curing temperature. The test was performed on $50 \times 50 \times 50$ mm cubic test samples as shown in Table VII and Figures1-2.

TABLE VII. COMPRESSIVE STRENGTH TEST RESULTS

		Compressive strength result (MPa)							
Mix	Curing age of testing (days)								
IVITX	3			7		28			
	80°C	160°C	240°C	80°C	160°C	240°C	80°C	160°C	240°C
Gl	41.73	45.06	49.82	42.60	46.18	51.33	43.53	48.25	54.42
G2	45.36	50.81	55.63	46.88	51.11	57.21	48.44	53.31	62.23
G3	32.06	36.89	38.32	33.66	39.77	41.81	36.63	43.48	45.12
G4	40.04	42.64	44.51	41.88	44.27	46.43	42.86	46.87	48.31
G5	30.50	34.29	36.1	32.85	37.20	38.01	34.69	39.45	41.50
G6	36.29	38.20	41.9	39.92	40.64	43.64	41.72	43.52	44.32

The increase of the proportion of the replacement of FA with GGBFS giving optimal compressive strength was at 50% FA and 50% slag (G1) with an additional 1% of fibers (G2) at 3,7, and 28 days. This conclusion is in accordance with the findings in [14]. The compressive strength of geopolymer mortars increases by increasing curing temperatures from 80°C to 160°C and 240°C. That conclusion is in accordance with the findings in [15]. The results of G1, G3, and G5 show increases in compressive strength with the increasing percentage of GGBFS, compared with G1 at 240°C and 28 days of curing as shown in Figure 3.

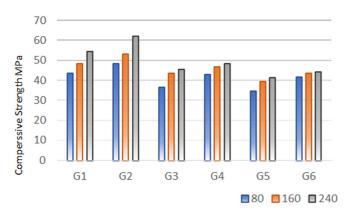
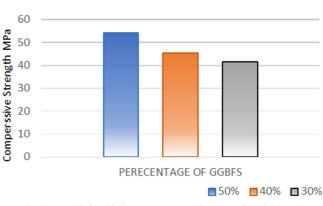


Fig. 1. Compressive strength of geopolymer mortar at 28 days with curing temperatures.



Fig. 2. Geopolymer mortar cubes.



Vol. 12, No. 1, 2022, 8029-8032

Fig. 3. Relationship between compressive strength and GGBFS.

Flexural strength testing is a method of determining the way materials respond to basic beam loading. The test was carried out according to ASTM C 293M-16 [16]. Cubic $50 \times 50 \times 50$ mm specimens were used in this test with different curing ages (3, 7, 28 days). The result is shown in Table VIII. The optimal proportion mix was G1 (50% FA : 50% Slag) and G2 (50% FA : 50% Slag : 1%Fiber).

TABLE VIII.	FLEXURAL STRENGTH RESULTS
-------------	---------------------------

Flexural strength result (MPa)							
Mix	Curing age of testing (days) with 240°C						
	3	7	28				
G1	5.12	5.3	5.7				
G2	6.57	6.9	7.61				

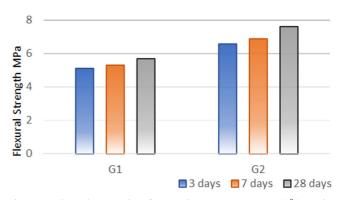


Fig. 4. Flexural strength of geopolymer mortar at 240° C curing temperature.

Table VIII and Figure 4 indicate that increased compressive strength leads to increased flexural strength, which is clearly shown by the experimental results of these two properties. This study found that at 3, 7, and 28 days of curing age, the flexural strength of geopolymer mortar supplemented with micro steel fibers was increased by 28%, 30%, and 33% compared with the mixture without fiber at the same temperature of 240°C, which is the ideal dry heat curing temperature for fly ash-slag blends with a 50:50 weight ratio. However, the introduction of fibers in concrete increased the capacity to regulate fracture propagation, transforming the brittle cementitious material into a ductile composite. These results are in accordance with the findings in [18].

8031



Fig. 5. Geopolymer prisms during curing.

V. CONCLUSION

The main conclusions according to the results of the current study on geopolymer mortar are:

- Geopolymer is an ecologically acceptable substitute for OPC in structural applications.
- FA and slag-based geopolymer mortar are preferable to conventional concrete because of their sustainable ingredients and improved characteristics.
- Best geopolymer mortar qualities may be achieved by adding 1% by volume micro steel fibers to the mixture.
- The additional micro steel fibers in geopolymer mortar increase strength by 10%, improving bond strength.
- The optimum strength of geopolymer mortar was acquired with proportions of 50% of FA: 50% of GGBFS with 1% of micro steel fibers (Mix G2).
- The addition of GGBFS to geopolymer concrete as an alternative to FA improved compressive strength in mixtures G2, G4, and G6 with ratios of 11%, 8.5%, and 5% respectively, with 240°C curing temperature at 28 days.
- Geopolymer mortar can develop high early strength by using high curing temperatures.
- By increasing temperatures of curing age from 80°C to 240°C, the compressive strength increased by about 25% without fibers and 28.5% with micro steel fibers (at 28 days).
- The flexural strength increased by 28%, 30%, and 33% by additional micro steel fiber for 3, 7, 28 days of curing respectively.

REFERENCES

- D. Hardjito and B. Rangan, "Development and Properties of Low-Calcium Fly Ash Based Geopolymer Concrete," Curtin University of Technology, Perth, Australia, Research Report GC 1, 2005.
- [2] M. S. Imbabi, C. Carrigan, and S. McKenna, "Trends and developments in green cement and concrete technology," *International Journal of Sustainable Built Environment*, vol. 1, no. 2, pp. 194–216, Dec. 2012, https://doi.org/10.1016/j.ijsbe.2013.05.001.
- [3] Z. F. Muhsin and N. M. Fawzi, "Effect of Fly Ash on Some Properties of Reactive Powder Concrete," *Journal of Engineering*, vol. 27, no. 11, pp. 32–46, Nov. 2021, https://doi.org/10.31026/j.eng.2021.11.03.

- [4] A. Sicakova, E. Kardosova, and M. Spak, "Perlite Application and Performance Comparison to Conventional Additives in Blended Cement," *Engineering, Technology & Applied Science Research*, vol. 10, no. 3, pp. 5613–5618, Jun. 2020, https://doi.org/10.48084/etasr.3487.
- [5] V. T. Phan and T. H. Nguyen, "The Influence of Fly Ash on the Compressive Strength of Recycled Concrete Utilizing Coarse Aggregates from Demolition Works," *Engineering, Technology & Applied Science Research*, vol. 11, no. 3, pp. 7107–7110, Jun. 2021, https://doi.org/10.48084/etasr.4145.
- [6] S. A. Chandio, B. A. Memon, M. Oad, F. A. Chandio, and M. U. Memon, "Effect of Fly Ash on the Compressive Strength of Green Concrete," *Engineering, Technology & Applied Science Research*, vol. 10, no. 3, pp. 5728–5731, Jun. 2020, https://doi.org/10.48084/etasr.3499.
- [7] J. L. Provis and J. S. J. van Deventer, Eds., *Geopolymers: Structures*, *Processing, Properties and Industrial Applications*, 1st ed. Oxford: Boca Raton, FL, USA: Woodhead Publishing, 2009.
- [8] S. S. Hussein and N. M. Fawzi, "Influence of Using Various Percentages of Slag on Mechanical Properties of Fly Ash-based Geopolymer Concrete," *Journal of Engineering*, vol. 27, no. 10, pp. 50–67, Oct. 2021, https://doi.org/10.31026/j.eng.2021.10.04.
- [9] ASTM C618-19: Standard Specification for Coal Fly Ash and Raw or Calcined Natural Pozzolan for Use in Concrete. ASTM International, 2019.
- [10] Iraqi Standard Specification No 1703: Water Used in Concrete. Baghdad, Iraq, 2000.
- [11] Iraqi Standard Specification No 45, "Aggregates from Natural Sources for Concrete and Building Construction. Baghdad, Iraq, 1984.
- [12] B. Rangan, "Fly Ash-Based Geopolymer Concrete," in Proceedings of the International Workshop on Geopolymer Cement and Concrete, Dec. 2010, pp. 68–106.
- [13] ASTM C109/C109M-20: Standard Test Method for Compressive Strength of Hydraulic Cement Mortars (Using 2-in. or [50-mm] Cube Specimens). ASTM International, 2020.
- [14] M. Albitar, M. S. Mohamed Ali, P. Visintin, and M. Drechsler, "Effect of granulated lead smelter slag on strength of fly ash-based geopolymer concrete," *Construction and Building Materials*, vol. 83, pp. 128–135, May 2015, https://doi.org/10.1016/j.conbuildmat.2015.03.009.
- [15] A. A. Adam and X. X. X. Horianto, "The Effect of Temperature and Duration of Curing on the Strength of Fly Ash Based Geopolymer Mortar," *Procedia Engineering*, vol. 95, pp. 410–414, Jan. 2014, https://doi.org/10.1016/j.proeng.2014.12.199.
- [16] ASTM C293/C293M-16: Standard Test Method for Flexural Strength of Concrete (Using Simple Beam With Center-Point Loading). ASTM International, 2016.
- [17] ASTM C 494/C 494M 05a: Standard Specification for Chemical Admixtures for Concrete. ASTM International, 2005.
- [18] P. Zhang, J. Wang, Q. Li, J. Wan, and Y. Ling, "Mechanical and fracture properties of steel fiber-reinforced geopolymer concrete," *Science and Engineering of Composite Materials*, vol. 28, no. 1, pp. 299–313, Jan. 2021, https://doi.org/10.1515/secm-2021-0030.