https://doi.org/10.54155/jbs.39.1.33-59

Received: December 2021 / Revision received: March 2022 / Accepted: March 2022

Integrating Informal Learning into Deployment Planning and Project Scheduling

Michael Jahr^a, Felix Mynarek^b

^a Corresponding author. Department for Management, European University of Applied Sciences, Kaiserstraße 6, 50321 Brühl, Germany. m.w.jahr@gmx.de

^b Department of Marketing and Management, University of Hohenheim, Schwerzstr. 42, 70599 Stuttgart, Germany. felix.mynarek@t-online.de

Keywords

Informal Learning; Hybrid Approach; Multi-Criteria Optimization; Simulation

Abstract

Dynamic organizations constantly search for new ways to improve the quality of their processes. A core element of these efforts is the integration of informal learning into daily workflows. Interdisciplinary research is required to accomplish this challenging task and make informal learning manageable. In this study, we propose a novel combination of organizational theory and operational research using a quantitative project scheduling approach to create efficient workflows, including systematized informal learning. The concept of integrating the informal learning activities of knowledge sharing, reflection, and self-organization is presented based on a multi-objective, multi-resource constrained project scheduling problem with limited renewable resources, activity splitting, and preemption. Additional simulation studies demonstrate the calculation of informal learning ratios, together with further discussion of strategic management options.

This work is licensed under a Creative Commons Attribution-NonCommercial 4.0 International License. Copyright (c) 2022 Michael Jahr, Felix Myranek.

1. Introduction

The advancing digitalization of economic processes requires optimized integration of different management tasks. Furthermore, a crucial characteristic of the Fourth Industrial Revolution is a dynamic change to flatten hierarchies and agile management (Benkenstein et al., 2017). Informal learning is a growing research field that requires an interdisciplinary perspective (Cerasoli et al., 2018). Therefore, organizations that are subject to digital transformation need an understanding of agility and learning that adapts to their organizational type (e.g., functional, matrix, or project-oriented), structure, and culture (Bigelow & Barney, 2021; Claver-Cortés et al., 2012; Verhoef et al., 2021).

Learning is a complex and idiosyncratic internal process involving an individual's cognitive, emotional, and motivational resources (Freigang et al., 2018). However, formal learning, which comprises structured learning content, has weaknesses in promoting further learning (Blume et al., 2010). In contrast, informal learning focuses on individual learning by providing employees control over their learning processes in the workplace (Gulati & Puranam, 2009; Sambrook, 2005). Cerasoli et al. (2018) indicate that up to 90 percent of organizational learning occurs informally rather than through formal training. Consequently, organizations must create and foster conditions that support systematic informal learning, which is characterized as being unstructured and unguided (García-Peñalvo & Conde, 2014). Therefore, integrating informal learning into business processes and systematically measuring possible effects is a challenging management task and a significant success factor (Blit, 2017). This is also highlighted by March (1991), who indicates that proper use of information technology and organizational learning is likely to improve competitive positions.

We consider a systematic integration of informal learning behaviors into operations management, that is, quantitative project scheduling, based on the resource constraint project scheduling problem (RCPSP), presented inter alia by Brucker et al. (1999), Hartmann and Briskorn (2010), Kataoka et al. (2019), and Speranza and Vercellis (1993). The contribution of this study is twofold. First, we extend classical quantitative scheduling to create a multi-objective perspective and include a manageable procedure to incorporate the three informal learning behaviors: (1) knowledge sharing, (2) reflection, and (3) self-organization. Second, we provide a concept for measuring the impact of informal learning on project performance (Edmondson & Mcmanus, 2007; Sauermann & Stephan, 2013). The resulting novel learning-oriented hybrid scheduling approach provides managers with stable structures to learn exploitation strategies (Fang et al., 2010; Posen & Levinthal, 2012) and helps them develop their businesses toward continuous learning organizations (Greve, 2020).

The remainder of this paper is organized as follows. Section 2 describes the role and possible challenges in managing informal learning. The process of integrating informal learning behaviors into project scheduling and the concept for measuring the effects of informal learning are presented in Section 3. Furthermore, in section 4, we present a mathematical model for informal learning-oriented project scheduling. Insights into the model structure and simulation analysis are provided in Section 5, based on a use case from the IT service industry. Finally, a discussion in Section 6 and conclusions provided in Section 7 conclude the article.

2. The Role of Informal Learning Behaviors

Informal learning promotes employee motivation and participation, and increases job satisfaction as uncertainty is reduced through newly-acquired knowledge and abilities (Zhang et al., 2020). It helps expand experience, and activities can be performed more routinely with fewer errors (Guadalupi, 2018). Thus, informal learning increases performance and allows further learning by fulfilling the three basic psychological needs of competence, relatedness, and autonomy (Ryan & Deci, 2017). From a management perspective, informal learning contains a deficit in that it mostly takes place unintentionally and is, therefore, hardly tangible. Most practical knowledge is inevitably developed in this manner (Cefis et al., 2020; Noe et al., 2010; Shepherd et al., 2014).

Informal learning is highly situation-specific; that is, the learning effect experienced in general routines depends on its context. Thus, it requires abstraction skills at a higher level and the ability to transfer the acquired knowledge to new contexts (Cerasoli et al., 2018). Consequently, the acquired knowledge is not necessarily reflected in the individual's behavior, but in the expanded potential for behavioral flexibility (Hoyle, 2015). Furthermore, the application of new capabilities depends on organizational conditions and individuals' mindset (Jiang et al., 2016). Therefore, in addition to the external aspects of learning, subjective internal aspects are important and can only be modified under certain conditions (Matsuo, 2019; Tews et al., 2017). For businesses, it is important to channel informal learning activities, make knowledge available to the entire organization, and build competencies (Zhang et al., 2020). In addition to traditional ways of improving job performance and learning, such as advanced trainings, seminars, and annual reviews with supervisors or formal guidance, organizations should identify new ways to support informal learning. Managers and employees need work schedules that provide a certain level of free space or agility embedded in the overall working process without endangering strategic company goals in terms of customer satisfaction and market position.

Therefore, we intend to create working environments (workflows) that promote informal learning behaviors (Bednall et al., 2014; Thomas et al., 2001). Particularly, the evaluation of learning embedded in social interactions and teams should be made possible (Guadalupi, 2018; Yakhlef, 2010).

In this context, informal learning behaviors refer to three specific factors: knowledge sharing, reflection, and self-organization (Bednall et al., 2014). We consider complex business projects that characteristically show high potential for (informal) learning based on their dynamic structure (Jahr, 2014). Therefore, we aim to systematize traceable time slots for learning activities in a project schedule and make informal learning manageable (1). However, owing to their complex structure, it is, in principle, not possible to simply add dummy activities for learning to project schedules. Moreover, projects must be cost and time efficient. Consequently, we use operational research to optimize schedules.

3. A Concept for Integrating and Measuring Informal Learning Behaviors in Business Projects

We use a modified operational research algorithm (model MRCPS^{SLE}, see Section 4) to generate optimal project schedules, including optimized time slots that can be used for systematic informal learning activities. Figure 1 shows the process of integrating and measuring informal learning behaviors in optimal project schedules.

First, the project structure is established. Here, we consider a multi-objective approach, including project efficiency, measured by the total project duration, and project quality, which is also time-based, as a proxy for activity efforts. This creates a conflict as both objectives are negatively correlated, that is, increasing project durations indicate increasing efforts and thus qual-

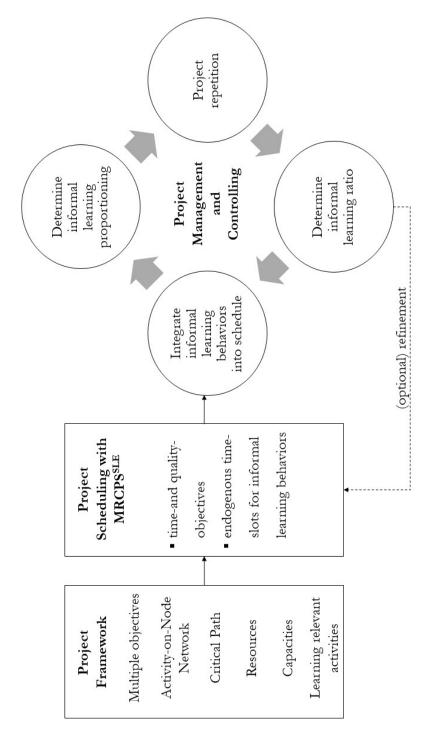


Figure 1: Process of systemizing informal learning in projects

ity, but at the same time decreasing efficiency, which is given by reductions in project durations. It is important for businesses to optimize efficiency and quality to meet customer needs. In the mathematical model, strategic orientation is depicted by a target weight $0 \le w \le 1$. In the next step, project activities subject to learning must be identified. The model structure allows for learning to be assigned to any activity. However, it is more likely that learning, in particular, occurs in value-adding tasks, such as code programming and software design (see Section 5). Therefore, a learning time slot factor α is integrated into the activity-shifting constraint. We propose that this factor is related to the trade-off in the objective function by assuming a linear functional relationship (1).

$$w = \frac{1}{2}\alpha\tag{1}$$

Based on the weight value range and Equation (1), the time slot factor $0 \leq \alpha \leq 2$ can maximally force an activity to take twice its duration for possible learning activities, which is a realistic upper bound for maximum delays (Jahr, 2014). Additionally, if quality is not considered in a project run (w = 0), then there are no additional explicit time slots for learning, and the project focus is solely on efficiency (1-w). The optimal schedule offers different types of time slots for learning activities (Section 4). Therefore, an adequate type of informal learning behavior depends on the number of available free resources. For example, if all resources are available in a scheduled time slice, knowledge-sharing learning formats can be planned (e.g., Barcamp). In the case of a reduced number of free resources, reflectionlearning formats are possible (e.g., lean coffee or working-out-loud). Finally, if only individuals are free, they can use self-organized learning formats (digital internal (wikis) or external company platforms). Hence, the schedule is complemented by suitable learning time slots that offer identifiable shares of the total project duration. Consequently, the repeated execution of projects with similar resources can be monitored by an informal learning ratio (ILR).

$$ILR = \frac{TS_k^{IL}}{TD_k} \cdot 100\% \ \forall k \in K$$
⁽²⁾

The ILR considers the share of informal learning on total team days (sum of employees assigned to activities, multiplied with the process times of the activities) in each project run $k \in K$. Thus, the denominator is the total number of team days in the project. The numerator (3) collects those informal learning time slices in the optimal schedule that extend the considered pure activity durations and, hence, are intended for informal learning activities.

$$TS_k^{IL} = \sum_{j=1}^{IL_J} \sum_{m=1}^{M} \left[(c_j - s_j) - p_{jm} \right]$$
(3)

The difference between a job completion time and starting time $(c_j - s_j)$ indicates the actual job execution. If the execution time is equal to the jobprocessing time in modes m, p_{jm} , then there is no extra time in terms of activity-split or preemption (see Section 4). Positive and increasing informal learning ratios between runs $k \in K$ are beneficial in principle. However, next to the ILR, the project duration must be controlled to monitor project efficiency. For example, an increasing numerator at a constant denominator indicates that more time is spent on informal learning activities; that is, more resources (employees) could participate in the format. Simultaneously, if the project duration remains constant, then there is also an indication of learning (curve) effects (Wright, 1936) with a positive impact on efficiency (e.g., Section 5, Table 1, scenario variation w = 0.6). By contrast, increasing denominators can decrease the ILR and hence indicate fewer options for employees to participate in informal learning formats. These findings are also in accordance with the learning curve paradigm (Wright, 1936).

4. Learning-Oriented Multi-objective Resource Constrained Project Scheduling

To generate optimal project schedules, we consider relevant types of scheduling models based on the (RCPSP), which is a well-examined and highly complex planning problem (Ballestín et al., 2008; Hartmann & Drexl, 1998). We use the basic formulation introduced by Buddhakulsomsiri and Kim (2006) to provide an easily traceable mathematical formulation. This formulation provides chronological starting and completion times for project activities and includes activity splitting and preemption. However, we extend their model by using four elements. We consider optimizing multiple weighted criteria, taking into account the total project duration and project quality (constraint 4). Furthermore, we incorporate direct resource-to-job assignment (constraint 5) and resource-dependent renewable capacities (constraint 12). Moreover, we incorporate learning time slot factors (constraint 6). Therefore, the relationship (1) is not explicitly modelled within a constraint to maintain a mixed-linear structure and prevent nonlinearity. Thus, the factors w and a are calculated separately in the process (see Figure 1 and the Appendix). In this case, the individual learning time slots can be assigned $\alpha = \sum_{j=1}^{A} \alpha_j$.

A supportive learning environment is defined as a schedule that creates specific time slots for informal learning activities. These time slots are automatically assigned via sequencing. Figure 1 shows that the underlying activity-on-node network (AoN) must identify relevant activities for informal learning, such as meetings. In this case, the model must ensure that all resources are assigned to this activity in one time period and, therefore, book a joint time slot. In addition, capacity constraint scheduling can result in activity splitting and preemption, thereby creating time slots with free resources (Razavi & Mozayani, 2007; Vanhoucke & Coelho, 2019; Zare, 2012). Thus, both procedures generate additional free time slots.

However, in addition to providing a feasible and efficient schedule, the model offers limited possible shifting for manual control. Here, we assume two different simple effort levels (high and low) for service projects, that is, software projects (Coelho & Vanhoucke, 2011). However, the operation modes can also be used to represent any technical element. The resulting multiobjective resource constraint project scheduling for self-organized learning (MR-CPSSLE) considers multiple objectives, multiple operation modes, limited renewable resources, activity-splitting, preemption usable for informal learning activities next to intended meeting activities, and reflection during the process of an activity and self-organization by directly assigning resources to jobs. We use the following notations:

Indices

- $j \in A$ Jobs index and $(i, j) \in V$ precedence relation of jobs i and j
 - M Operation Modes Index
 - R Renewable Resources Index
 - T Time index

Parameters

a_{jrm}	—	The capacity utilization coefficient for job $j \in A$ performed
		by resource $\mathbf{r} \in \mathbf{R}$ in mode $m \in M$
$lpha_{jm}$		Learning slot factor in jobs $j \in A$ in mode $m \in M$
λ_{jrm}		Binary parameter to designate whether resource $r \in R$ is able
		to perform job $j \in A$ $(\lambda_{jrm} = 1)$ or not $(\lambda_{jrm} = 0)$
K_{rt}		Renewable capacity of resource $r \in R$ in time period $t \in T$
p_{jm}		Processing time for job $j \in A$ in operation mode $m \in M$
EST_j		Earliest starting time of job $j \in A$
LET_j		Latest ending time of job $j \in A$
N		Large number or maximum project horizon, respectively
w		Objective function weights

Variables

x_{jrmt}	 Binary variable indicating the actual time periods $t \in T$ in
	which jobs $j \in A$ are performed in mode $m \in M$ using re-
	source $r \in R$
y_{jm}	 Binary variable allocation mode $m \in M$ for job $j \in A$
s_j	 Positive variable indicating starting time of job $j \in A$

 c_j — Positive variable indicating completion time of job $j \in A$

The Model

The model can then be formulated as follows.

$$\max Z = w * Q - (1 - w) * c_j$$
(4)

Subject to

T

$$\sum_{m=1}^{M} y_{jm} = 1, \quad \forall j \in A \tag{5}$$

$$\sum_{t=1}^{r} x_{jrmt} = p_{jm} \left(1 + \alpha_{jm} \right) y_{jm} \lambda_{jrm}, \quad \forall j \in A, r \in R, m \in M$$
(6)

$$c_i \le s_j - 1, \quad \forall (i,j) \in V \tag{7}$$

$$s_j \le x_{jrmt} * t + N * (1 - x_{jrmt}), \quad \forall j \in A, r \in R, m \in M, t \in T$$
(8)

$$c_j \ge x_{jrmt} * t, \quad \forall j \in A, r \in R, m \in M, t \in T$$

$$\tag{9}$$

$$s_j \ge EST_j - 1, \quad \forall (j) \in A$$
 (10)

$$c_j \le LET_j - 1, \quad \forall (j) \in A$$
 (11)

42 Jahr and Mynarek / Journal of Business Strategies (2022) 39:33-59

$$K_{rt} \ge \sum_{j=1}^{A} \sum_{m=1}^{M} a_{jrm} * x_{jrmt}, \quad \forall r \in R, t \in T$$

$$(12)$$

$$Q = \sum_{j=1}^{A} \sum_{r=1}^{R} \sum_{m=1}^{M} p_{jm} * (1 + \alpha_{jm}) * y_{jm} * \lambda_{jrm}$$
(13)

$$x_{jrmt} \in \{0,1\}, \quad \forall j \in A, r \in R, m \in M, t \in T$$

$$(14)$$

$$y_{jm} \in \{0,1\}, \quad \forall j \in A, m \in M \tag{15}$$

$$s_j \ge 0, \quad \forall j \in A$$
 (16)

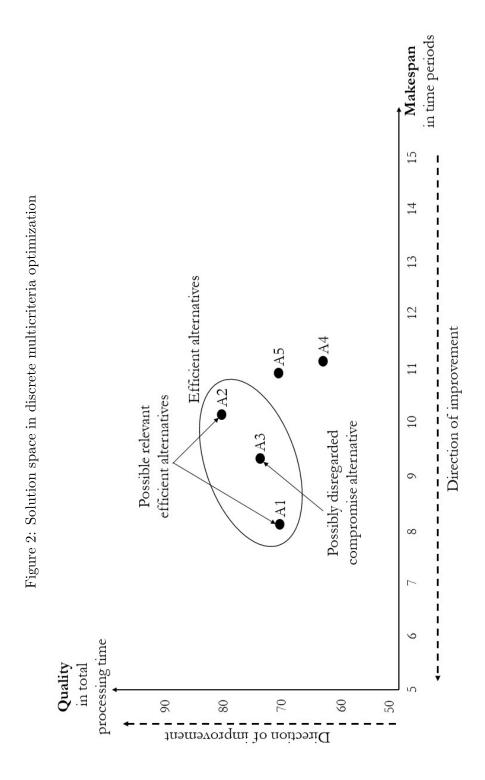
$$c_j \ge 0, \quad \forall j \in A \tag{17}$$

The objective function (4) considers the completion time of the last job c_J and thus, the total project duration or makespan. From the customer (and cost) perspective, shorter completion times are preferred (Liu & Cheng, 2004). We assume that the quality of the project (or product) will increase with a longer total processing time, Q (Chen et al., 2020; Shepherd et al., 2014). Furthermore, employee motivation will probably improve as less time pressure favors an individual's participation in the job (Schaufeli et al., 2009). Hence, the objective function is a weighted multi-criteria function with weights w and (1 - w) seeking efficient alternatives for the opposing goal variables.

As the objective function represents discrete optimization, one must consider that an optimal solution cannot be guaranteed. In fact, it is more likely that only the relevant efficient alternatives are selected using this approach (see Figure 2).Thus, available potentially good compromises may be disregarded by optimization, depending on the weight definition (Olson, 2001; T'kindt & Billaut, 2001). However, the automated calculation of efficient solutions is still a significant benefit compared with the widely used standard manual scheduling (Abedinnia et al., 2017).

Mode allocation condition (5) ensures that a job is performed in only one operation mode, that is, the effort levels for the jobs. Applying less effort to perform a job, and hence, reducing processing times, results in a shorter makespan. This may lead to longer processing times for follow-up rework and troubleshooting. Therefore, the expected quality of the project will decrease if less time is spent performing the project. Therefore, we show a positive correlation between project effort and quality (see Figure 2).

Job distribution condition (6) splits the total job processing time (right-



Job name	Processing	Capacity	Time periods						
	time	demand	t ₁	t ₂	t ₃	T_4			
Job ₁	2 periods	2 units	$x_{Job1} = 1$ s_{Job1}	x _{Job1} = 0 Job-Split	$x_{\text{Job1}} = 1$	Preemption c _{Job1}			
Total o	capacity demand (reso	ources)	2	0	2	0			

Figure 3: Job schedule example with job-splitting and preemption

hand side) into parts along the time axis (left-hand side). Accordingly, the activity splitting and preemption of jobs can be depicted in combination with constraints (7) to (11) (Ballestín et al., 2009). Figure 3 shows the basic functions. The positive variables s_j and c_j indicate the time span in which a job can be performed (owing to the model and data structure, they take integer values). However, the time periods within the time span in which the jobs are actually performed are given by the binary variables x_{jrm} , and t. Consequently, a job can be interrupted and resumed within the time interval and/or preempted earlier than the possible completion time. However, each completion of a job requires corresponding capacity units.

Furthermore, in constraint (6), α is added to the processing time. The qualification for a job is considered by the binary parameter λ_{jr} . Assigning only suitable resources is also part of the self-organization aspect. In constraint (7), the sequence relations between jobs are considered (De Reyck & Herroelen, 1999). Hence, the predecessor job *i* must be completed before successor job *j* can start. Constraints (8)–(11) ensure that jobs start with their first part before the completion of their last part within the possible time span from the earliest starting time to the latest completion time (Elmaghraby, 1977; Kelley, 1963). In constraint (12), renewable resource capacities are considered so that the processing of a job part does not exceed the available capacities in a specific time period. Constraint (13) is the total processing time, which is a proxy for the project quality. Finally, constraints (14)–(17) define the decision variables.

5. Use Case Simulation Study

For the analysis, we consider the real-life use case of a software service provider for customized IT applications with a maximum project horizon of N=135 days (Jahr, 2014). Figure 4 shows the AoN project. After team kick-off, the project specifications and time requirements were determined.

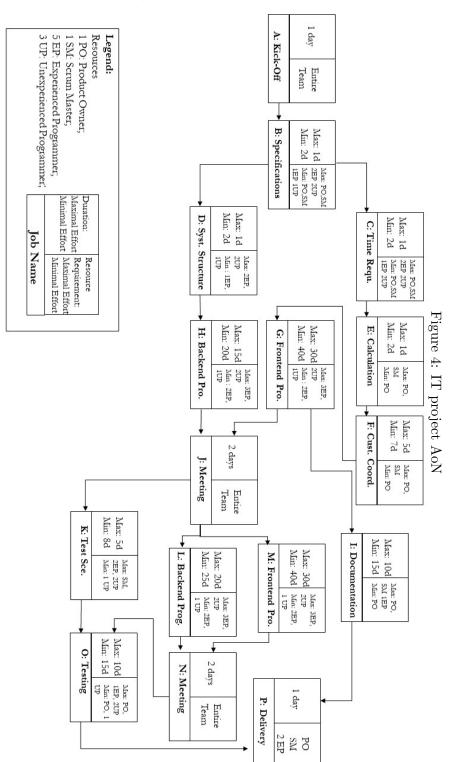
Then, team member-specific jobs are performed, such as budget and scope calculations, customer coordination, and creating the technical system structure. Following the first-level front-end and back-end programming, the first team meeting must be assigned to collect the lessons learned. In the second project phase, the specific jobs are continued, that is, documentation, test scenarios, and second-level programming. Finally, after a second team meeting, software testing and delivery closes the project.

A simulation study including a baseline scenario is used to calculate the project performances, that is, the project durations (PD) or makespans, and the informal learning ratios (see Table 1 and Table 2 and Appendix). Five varying scenarios were compiled for ten alternative variations of weights w and learning factor α in each case. The considered project includes software code programming (frontend and backend) as value-adding activities in early and later project phases, i.e. activities 'G', 'H', 'L' and 'M'. It is likely that (informal) learning has the greatest effect and is used by the company in these activities.

Therefore, simulation scenarios 1 to 5 show different combinations of valueadding activities (see Table 1). The baseline scenario (Scenario 0) reflects a pure multiple objectives resource constraint project scheduling, focusing on project efficiency, that is, minimal project durations without systematic informal learning and thus $w = \alpha = 0$. Scenario 1 includes all value-adding activities and therefore reflects the other 'extreme' ending of the simulation study. The computations of the $MRCPS^{SLE}$ were carried out using GAMS Version 24.8.5, and the SCIP and BARON solvers for mixed integer and nonlinear problems (Kılınç & Sahinidis, 2018; Vigerske & Gleixner, 2018). All calculations were executed on an Intel Core i5 7200U CPU with 8 GB of RAM and 2.71 GHz. Both hardware and software reflect the standard technology in this field.

Most scenarios were solved optimally and within an acceptable timeframe (see Appendix). Consequently, improving computation times using heuristics, such as serial schedule generation schemes (Kolisch & Hartmann, 1999), is not required for the considered simulation scope. However, regarding the general complexity of the problem (Anderson, 1999; Zareei & Hassan-Pour, 2015), larger data sizes might require heuristic procedures (Lova et al., 2006).

Table 1 shows the simulation results as well as the scenario means, standard deviations (SD), and coefficients of variation (variation). In addition, Table



2 shows the average results for varying weights in scenarios 1 to 5. In all scenarios, a complete focus on quality (w = 1) required the total project horizon (N=135).

The baseline scenario shows a certain degree of unsystematic informal learning but at a low level with high volatility, which impedes the structured usage of learning effects. In addition to the ILR, the baseline results, in terms of project duration, are efficient and stable. All other scenarios show project durations at the same higher level because of the systematic informal learning efforts. An interesting effect can be observed between weights w = 0.7 and w = 0.8. There, the project performance increases, that is, the duration decreases, and informal learning ratios remain stable or even increase. This could indicate possible classic learning (curve) effects for higher quality focuses in the considered test setting.

However, Scenarios 3 and 4, which emphasize informal learning activities in later phases, outperform those with informal learning in earlier stages (scenarios 2 and 5). Furthermore, further analysis of the five core scenarios indicates that 'extreme' scenario 1 promises the best overall project performance while considering informal learning. Thus, one-sided learning activities in the early or later project phases as well as selected

In this sense, the use of all value-adding activities for informal learning behaviors reflects continuous informal learning in a project. This is the best way to reduce project performance volatility and offers stable options for informal learning effects and quality improvements. Regarding the trade-off between quality and efficiency (minimal makespan), a quality focus range of $0.3 \le w \le 0.5$ appears to be favorable; that is, the performance volatility is rather low and a stable systematic use of informal learning is available. Therefore, efficiency (1 - w) remains the recommended focus of projects.

The aggregated development of informal learning ratios and project durations compared with the baseline scenario (Figure 5) indicates a smoothing effect for informal learning and partly for makespans. This can be explained by the structure of Equation (6) and the functional relation in Equation (1). A similar effect has been observed in time-series forecasting based on smoothing models (Hyndman & Athanasopoulos, 2021). There, the forecasting factors shift weights between current and historic data and hence smoothen the forecast in time. In our case, varying α -values shifted the project time to informal learning. Simultaneously, the objective function

ILR: Informal Learning Ratio; PD: Project Duration; Weight: Objective Weight for Quality w	Variation 56.5	SD 0.0435	Mean 0.0779	1.0 0.2000	0.9 0.0421	0.8 0.0789	0.7 0.0974	0.6 0.0789	0.5 0.0395	0.4 0.0974	0.3 0.0694	0.2 0.0400	0.1 0.0554	Weight ILR		1				
rning Ratio; P.	$56.53\%\ 12.54\%$	435 13.03	779 104	135	421 106	789 106	974 106	789 106	395 106	974 106	394 96	400 86	554 86	R PD	Scenario	Baseline			(0)	Table 1:
D: Project D	$19.73\%\ 9.07\%$	0.0348 1	0.1764]	0.2058 1	0.2058 1	0.2058 1	0.2058 1	0.2036]	0.1907 1	0.1116]	0.1404]	0.1505 1	0.1401]	ILR I	activities	value-adding	Total		(1)	Table 1: Simulation results for all scenarios and scenario-specific analysis
uration;		11.04	122	135	124	124	134	130	126	122	118	103	101	PD	es	ling	ling			ı results
W eight: ($36.81\% \ 14.18\%$	0.0373	0.1013	0.1174	0.1236	0.1009	0.1724	0.1173	0.1068	0.1145	0.0333	0.0696	0.0567	ILR	Programming	Level	First		(2)	s for all s
Dbjective	4.18%	17.02	120	135	134	133	134	130	126	122	105	92	89	PD	ming	91	c+			cenarios
Weight for	$35.07\% \ 12.42\%$	0.0463	0.1320	0.1914	0.1965	0.1659	0.1630	0.1332	0.1349	0.1042	0.1088	0.0490	0.0734	ILR	Level Programming		Second	,	(3)	s and sce
Quality	12.42%	14.95	120	135	132	128	134	130	126	122	108	91	86	PD	nming	el	nd	, ,		nario-sp
w	24.44% 11.3	0.0207	0.0848	0.1137	0.1091	0.0938	0.1067	0.0873	0.0884	0.0671	0.0711	0.0508	0.0597	ILR	Backend	Frontend	Learning	Mixed	(4)	ecific ana
	11.37%	13.68	120	135	126	125	135	133	126	122	105	100	97	PD	end	end –	ing 1	ed		lysis
	$37.49\% \ 14.23\%$	0.0305	0.0812	0.1304	0.1111	0.1009	0.0905	0.0841	0.0977	0.0537	0.0657	0.0573	0.0209	ILR	Frontend	Backend	Learning 2	Mixed	(5)	
	14.23%	17.01	120	135	134	128	134	130	126	122	108	91	87	PD	tend	end – tend		red		

		ILR	,	PD				
Weight	Mean	SD	Variation	Mean	SD	Variation		
0.1	0.0702	0.0309	55.64%	94	5.43	5.75%		
0.2	0.0490	0.0382	50.66%	95	5.08	5.33%		
0.3	0.1088	0.0371	44.19%	109	4.79	4.40%		
0.4	0.1042	0.0249	27.64%	122	0.00	0.00%		
0.5	0.1349	0.0369	29.86%	126	0.00	0.00%		
0.6	0.1332	0.0434	34.66%	131	1.20	0.92%		
0.7	0.1630	0.0438	29.51%	134	0.40	0.30%		
0.8	0.1659	0.0447	33.47%	128	3.14	2.46%		
0.9	0.1965	0.0428	28.68%	130	4.20	3.23%		
1.0	0.1914	0.0389	25.65%	135	0.00	0.00%		

Table 2: Weight Specific Analysis for Simulations of Scenarios 1 to 5

49

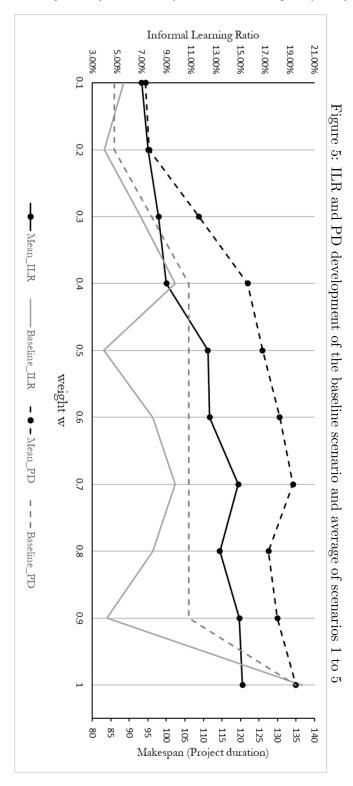
 $\mathit{ILR}:$ Informal Learning Ratio; $\mathit{PD}:$ Project Duration; $\mathit{Weight}:$ Objective Weight for Quality w

aims to achieve a trade-off between increasing the time for quality (w) and reducing the time for greater efficiency (1 - w). Therefore, the optimization intends to smoothen the project time usage, which is most clear for values $w \ge 0.4$.

By contrast, the ILR in the baseline scenario reacts more strongly to varying weights. Furthermore, there is a strong surge in project duration to full quality focus (w = 1) compared to the smoothed aggregated scenarios. In this respect, the model is easier to predict and offers improved planning reliability. In conclusion, the simulation indicates that informal learning can be systematically integrated into project scheduling and simultaneously provide reliable project performance. The strategic implications remain a focus on efficiency ($w \le 0.5$) with continuous usage of informal learning in all relevant value-adding activities, up to 10% of the available resource time.

6. Discussion

According to Ryan and Deci (2017), social integration into an organization, is one of the basic psychological needs of employees, such as social support or collectivity. Therefore, it is important to generate optimal project schedules to enable employee participation in informal learning activities. Our approach systematically incorporates informal learning into project scheduling, making informal learning behaviors identifiable. 50



However, a crucial point when transferring real-life system elements into an abstracting mathematical model is the accurate mapping of qualitative aspects into quantitative parameters (Nasrallah et al., 2003). Here, the representation of informal learning behaviors shows a limited theoretical accuracy of psychological processes. Nevertheless, we show that the systemization of informal learning allows for the application of mathematical modelling. The considered approach intends to make efficiency-oriented management more flexible and adaptive to the way individuals collaborate and perform their work in the B2B and B2C contexts.

In this context, a lively discussion focused on innovative organizational methodology in the early 2000s, that is, traditional versus agile management (Heimicke et al., 2020; Jahr, 2014; Schmidt, 2019). Following this discussion in recent years, observers have obtained the impression that they represent opposing sides or philosophies of business management. On the one hand, traditional management is based on fixed structures and scheduling, hierarchical decision-making, and control, which focus on customer demands, particularly by meeting delivery times, quantities, and prices, that is, costs or budgets. In this traditional management environment, relatively broad qualitative and quantitative methods have been available and continuously refined for a long time.

On the other hand, there is a relatively-new agile methodology that focuses on employee needs with flat hierarchies and flexible work schemes. This approach is beneficial to employee motivation and, therefore, has a positive effect on process and product quality (Carbonell et al., 2009). However, the encounter of customers and upper management expectations about fixed budgets and times, and employee expectations about free space while performing their tasks is a constant source of conflict.

It could be argued that both worlds are not completely contrary; for example, the agile SCRUM project management concept is not agile in the way that it was initially meant to be (*Manifesto for Agile Software Develop*ment, 2001), but an interpretation of traditional project management with enhanced free space for employees. The strongest reference to this view is the fact that the editors of the agile manifesto withdrew their philosophy some years later, following the above lines of argument (*Manifesto for Half-Arsed Agile Software Development*, 2001). Here, we do not intend to expand on the discussion. We recognize that business managers, especially in the service industry, face the challenge of keeping up with innovative agile management approaches in an area of tension between markets, stakeholders, and shareholders.

7. Conclusions

Knowledge creation is a key task at the center of strategic management decisions. Therefore, learning has become a competitive factor for organizations to improve their performances and sustain their market position. However, organizational learning is largely informal and thus organizations require efficient methodology to make informal learning calculable.

The objective of this study is the systematization and integration of informal learning into daily project workflows. We show that hybrid approaches combining artificial intelligence and agile organizational theory can be used to balance strategic efficiency and quality based goals. Thus, providing opportunities to learn within an organization can lead to increased commitment of an individual and team, which in turn helps increase employee retention (Neininger et al., 2010). Furthermore, the approach implicitly aims at an individual's self-efficacy, which describes people's inner conviction to achieve greater professionalism through their own abilities and actions (Alt & Raichel, 2020). Another important aspect is the quantification of the causes and effects of informal learning. Here, we propose an informal learning ratio that quantifies the informal learning options for employees within a project.

A simulation study shows that up to 10% of the working time can be used for informal learning activities within projects at acceptable project durations compared to a baseline scenario. Moreover, stable (or decreasing) project durations and increasing ILR can indicate learning effects, as described by Wright (1936). This study also revealed that classic efficiency-oriented management is recommended as the dominant strategic option. Nevertheless, new organizational aspects can be considered without significantly increasing project efficiency. Consequently, we present an enhanced multiobjective resource constraint project scheduling model to integrate systematic time slots for informal learning and agile elements into efficiency-based operations management.

There is considerable need for research on the application of hybrid approaches in agile management and digitalization, notably in the service industry. For example, Benkenstein et al. (2017) indicated that operational

research methodologies are increasingly being used in the service industry. Hence, broad-based empirical studies and economic experiments focusing on the specifications of model variables and parameters can refine the accuracy of the presented scheduling in strategic management. Moreover, a large amount of traditional operational research and new agile concepts can be combined and extended to solve the current problems in various business areas.

References

- Abedinnia, H., Glock, C. H., & Schneider, M. D. (2017). Machine scheduling in production: A content analysis. Applied Mathematical Modelling, 50, 279–299. https://doi.org/10.1016/j.apm.2017.05.016
- Alt, D., & Raichel, N. (2020). Enhancing perceived digital literacy skills and creative self-concept through gamified learning environments: Insights from a longitudinal study. *International Journal of Educa*tional Research, 101, 101561. https://doi.org/https://doi.org/10. 1016/j.ijer.2020.101561
- Anderson, P. (1999). Perspective: Complexity theory and organization science. ence. Organization science, 10(3), 216–232. https://doi.org/10.1287/ orsc.10.3.216
- Ballestín, F., Valls, V., & Quintanilla, S. (2008). Pre-emption in resourceconstrained project scheduling. European Journal of Operational Research, 189(3), 1136–1152. https://doi.org/https://doi.org/10.1016/ j.ejor.2006.07.052
- Ballestín, F., Valls, V., & Quintanilla, S. (2009). Scheduling projects with limited number of preemptions. Computers & Operations Research, 36(11), 2913–2925. https://doi.org/https://doi.org/10.1016/j.cor. 2009.01.006
- Bednall, T. C., Sanders, K., & Runhaar, P. (2014). Stimulating informal learning activities through perceptions of performance appraisal quality and human resource management system strength: A two-wave study. Academy of Management Learning & Education, 13(1), 45– 61. https://doi.org//amle.2012.0162
- Benkenstein, M., Bruhn, M., Büttgen, M., Hipp, C., Matzner, M., & Nerdinger,
 F. W. (2017). Topics for service management research-a european perspective. Journal of Service Management Research, 1(1), 4–21.

- Bigelow, L. S., & Barney, J. B. (2021). What can strategy learn from the business model approach? *Journal of Management Studies*, 58(2), 528–539. https://doi.org/10.1111/joms.12579
- Blit, J. (2017). Learning remotely: R&D satellites, intra-firm linkages, and knowledge sourcing. Journal of Economics & Management Strategy, 26(4), 757–781. https://doi.org/10.1111/jems.12213
- Blume, B. D., Ford, J. K., Baldwin, T. T., & Huang, J. L. (2010). Transfer of training: A meta-analytic review. *Journal of management*, 36(4), 1065–1105. https://doi.org/10.1177/0149206309352880
- Brucker, P., Drexl, A., Möhring, R., Neumann, K., & Pesch, E. (1999).
 Resource-constrained project scheduling: Notation, classification, models, and methods. *European journal of operational research*, 112(1), 3–41. https://doi.org/10.1016/S0377-2217(98)00204-5
- Buddhakulsomsiri, J., & Kim, D. S. (2006). Properties of multi-mode resourceconstrained project scheduling problems with resource vacations and activity splitting. *European Journal of Operational Research*, 175(1), 279–295. https://doi.org/10.1016/j.ejor.2005.04.030
- Carbonell, P., Rodríguez-Escudero, A. I., & Pujari, D. (2009). Customer involvement in new service development: An examination of antecedents and outcomes. Journal of Product Innovation Management, 26(5), 536–550. https://doi.org/10.1111/j.1540-5885.2009.00679.x
- Cefis, E., Marsili, O., & Rigamonti, D. (2020). In and out of balance: Industry relatedness, learning capabilities and post-acquisition innovative performance. *Journal of Management Studies*, 57(2), 210–245. https: //doi.org/https://doi.org/10.1111/joms.12441
- Cerasoli, C. P., Alliger, G. M., Donsbach, J. S., Mathieu, J. E., Tannenbaum, S. I., & Orvis, K. A. (2018). Antecedents and Outcomes of Informal Learning Behaviors: A Meta-Analysis. *Journal of Business and Psychology*, 33(2), 203–230. https://doi.org/10.1007/s10869-017-9492-y
- Chen, R., Liang, C., Gu, D., & Zhao, H. (2020). A competence-time-quality scheduling model of multi-skilled staff for IT project portfolio. Computers & Industrial Engineering, 139, 106183. https://doi.org/10. 1016/j.cie.2019.106183
- Claver-Cortés, E., Pertusa-Ortega, E. M., & Molina-Azorín, J. F. (2012). Characteristics of organizational structure relating to hybrid competitive strategy: Implications for performance. *Journal of Business*

Research, 65(7), 993–1002. https://doi.org/10.1016/j.jbusres.2011. 04.012

- Coelho, J., & Vanhoucke, M. (2011). Multi-mode resource-constrained project scheduling using RCPSP and SAT solvers. *European Journal of Operational Research*, 213(1), 73–82. https://doi.org/10.1016/j.ejor. 2011.03.019
- De Reyck, B., & Herroelen, W. (1999). The multi-mode resource-constrained project scheduling problem with generalized precedence relations. *European Journal of Operational Research*, 119(2), 538–556. https: //doi.org/https://doi.org/10.1016/S0377-2217(99)00151-4
- Edmondson, A. C., & Mcmanus, S. E. (2007). Methodological fit in management field research. Academy of Management Review, 32(4), 1246– 1264. https://doi.org/10.5465/amr.2007.26586086
- Elmaghraby, S. E. (1977). Activity networks: Project planning and control by network models. John Wiley & Sons.
- Fang, C., Lee, J., & Schilling, M. A. (2010). Balancing exploration and exploitation through structural design: The isolation of subgroups and organizational learning. Organization Science, 21(3), 625–642. https://doi.org/10.1287/orsc.1090.0468
- Freigang, S., Schlenker, L., & Köhler, T. (2018). A conceptual framework for designing smart learning environments. Smart Learning Environments, 5(1), 27. https://doi.org/10.1186/s40561-018-0076-8
- García-Peñalvo, F. J., & Conde, M. Á. (2014). Using informal learning for business decision making and knowledge management. Journal of Business Research, 67(5), 686–691. https://doi.org/10.1016/j. jbusres.2013.11.028
- Greve, H. R. (2020). Learning theory: The pandemic research challenge. Journal of Management Studies, 57(8), 1759–1762. https://doi.org/ 10.1111/joms.12631
- Guadalupi, C. (2018). Learning quality through prices and word-of-mouth communication. Journal of Economics & Management Strategy, 27(1), 53–70. https://doi.org/10.1111/jems.12230
- Gulati, R., & Puranam, P. (2009). Renewal through reorganization: The value of inconsistencies between formal and informal organization. Organization Science, 20(2), 422–440. https://doi.org/10.1287/orsc. 1090.0421

- Hartmann, S., & Briskorn, D. (2010). A survey of variants and extensions of the resource-constrained project scheduling problem. *European Jour*nal of Operational Research, 207(1), 1–14. https://doi.org/10.1016/ j.ejor.2009.11.005
- Hartmann, S., & Drexl, A. (1998). Project scheduling with multiple modes: A comparison of exact algorithms. *Networks*, 32(4), 283–297. https: //doi.org/10.1002/(SICI)1097-0037(199812)32:4(283::AID-NET5)3. 0.CO;2-I
- Heimicke, J., Chen, R., & Albers, A. (2020). Agile meets plan-driven-hybrid approaches in product development: A systematic literature review. *Proceedings of the Design Society: DESIGN Conference*, 1, 577–586. https://doi.org/10.1017/dsd.2020.259
- Hoyle, R. (2015). Informal learning in organizations: How to create a continuous learning culture. Kogan Page Publishers.
- Hyndman, R. J., & Athanasopoulos, G. (2021). Forecasting: Principles and practice (3rd ed.). OTexts.
- Jahr, M. (2014). A hybrid approach to quantitative software project scheduling within agile frameworks. *Project Management Journal*, 45(3), 35– 45. https://doi.org/10.1002/pmj.21411
- Jiang, Y., Jackson, S. E., & Colakoglu, S. (2016). An empirical examination of personal learning within the context of teams: Personal Learning in Teams. Journal of Organizational Behavior, 37(5), 654–672. https: //doi.org/10.1002/job.2058
- Kataoka, T., Morikawa, K., & Takahashi, K. (2019). Strategic human resource management simulation considering work elements, skills, learning and forgetting. *Proceedia Manufacturing*, 39, 1633–1640. https: //doi.org/10.1016/j.promfg.2020.01.278
- Kelley, J. E. (1963). The critical-path method: Resource planning and scheduling. *Industrial scheduling*.
- Kılınç, M. R., & Sahinidis, N. V. (2018). Exploiting integrality in the global optimization of mixed-integer nonlinear programming problems with baron. Optimization Methods and Software, 33(3), 540–562.
- Kolisch, R., & Hartmann, S. (1999). Heuristic algorithms for the resourceconstrained project scheduling problem: Classification and computational analysis. In *Project scheduling* (pp. 147–178). Springer.

- Liu, Z., & Cheng, T. E. (2004). Minimizing total completion time subject to job release dates and preemption penalties. *Journal of Scheduling*, 7(4), 313–327. https://doi.org/10.1023/B:JOSH.0000031424.35504. c4
- Lova, A., Tormos, P., & Barber, F. (2006). Multi-mode resource constrained project scheduling: Scheduling schemes, priority rules and mode selection rules. *INTELIGENCIA ARTIFICIAL*, 10(30), 495. https: //doi.org/10.4114/ia.v10i30.947
- Manifesto for agile software development. (2001). Agile Alliance. http://www/agilemanifesto.org
- Manifesto for half-arsed agile software development. (2001). Agile Alliance. http://www.halfarsedagilemanifesto.org/
- March, J. G. (1991). Exploration and exploitation in organizational learning. Organization Science, 2(1), 71–87. https://doi.org/10.1287/orsc.2. 1.71
- Matsuo, M. (2019). Empowerment through self-improvement skills: The role of learning goals and personal growth initiative. *Journal of Vocational Behavior*, 115, 103311. https://doi.org/10.1016/j.jvb.2019.05.008
- Nasrallah, W., Levitt, R., & Glynn, P. (2003). Interaction value analysis: When structured communication benefits organizations. Organization Science, 14(5), 541–557. https://doi.org/10.1287/orsc.14.5.541. 16764
- Neininger, A., Lehmann-Willenbrock, N., Kauffeld, S., & Henschel, A. (2010). Effects of team and organizational commitment – A longitudinal study. *Journal of Vocational Behavior*, 76(3), 567–579. https://doi. org/10.1016/j.jvb.2010.01.009
- Noe, R. A., Tews, M. J., & McConnell Dachner, A. (2010). Learner engagement: A new perspective for enhancing our understanding of learner motivation and workplace learning. Academy of Management Annals, 4(1), 279–315. https://doi.org/10.5465/19416520.2010.493286
- Olson, D. L. (2001). Comparison of three multicriteria methods to predict known outcomes. European Journal of Operational Research, 130(3), 576–587. https://doi.org/10.1016/S0377-2217(99)00416-6
- Posen, H. E., & Levinthal, D. A. (2012). Chasing a moving target: Exploitation and exploration in dynamic environments. *Management Science*, 58(3), 587–601. https://doi.org/10.1287/mnsc.1110.1420

- Razavi, N., & Mozayani, N. (2007). A resource leveling model based on genetic algorithms: Activity splitting allowed. *IMECS*, 109–114.
- Ryan, R. M., & Deci, E. L. (Eds.). (2017). Self-determination theory: Basic psychological needs in motivation, development, and wellness. Guilford Press. https://doi.org/10.1521/978.14625/28806
- Sambrook, S. (2005). Factors influencing the context and process of workrelated learning: Synthesizing findings from two research projects. *Human Resource Development International*, 8(1), 101–119. https: //doi.org/10.1080/1367886052000342591
- Sauermann, H., & Stephan, P. (2013). Conflicting Logics? A Multidimensional View of Industrial and Academic Science. Organization Science, 24(3), 889–909. https://doi.org/10.1287/orsc.1120.0769
- Schaufeli, W. B., Bakker, A. B., & Van Rhenen, W. (2009). How changes in job demands and resources predict burnout, work engagement, and sickness absenteeism. *Journal of Organizational Behavior*, 30(7), 893–917. https://doi.org/10.1002/job.595
- Schmidt, T. S. (2019). Agile development of physical products: An empirical study about potentials, transition and applicability.
- Shepherd, D. A., Patzelt, H., Williams, T. A., & Warnecke, D. (2014). How does project termination impact project team members? Rapid termination, 'creeping death', and learning from failure. Journal of Management Studies, 51(4), 513–546. https://doi.org/10.1111/joms. 12068
- Speranza, M., & Vercellis, C. (1993). Hierarchical models for multi-project planning and scheduling. European Journal of Operational Research, 64(2), 312–325. https://doi.org/10.1016/0377-2217(93)90185-P
- Tews, M. J., Michel, J. W., & Noe, R. A. (2017). Does fun promote learning? The relationship between fun in the workplace and informal learning. *Journal of Vocational Behavior*, 98, 46–55. https://doi.org/10.1016/ j.jvb.2016.09.006
- Thomas, J. B., Sussman, S. W., & Henderson, J. C. (2001). Understanding "strategic learning": Linking organizational learning, knowledge management, and sensemaking. Organization Science, 12(3), 331– 345. https://doi.org/10.1287/orsc.12.3.331.10105

- T'kindt, V., & Billaut, J.-C. (2001). Multicriteria scheduling problems: A survey. RAIRO - Operations Research, 35(2), 143–163. https://doi. org/10.1051/ro:2001109
- Vanhoucke, M., & Coelho, J. (2019). Resource-constrained project scheduling with activity splitting and setup times. Computers & Operations Research, 109, 230–249. https://doi.org/10.1016/j.cor.2019.05.004
- Verhoef, P. C., Broekhuizen, T., Bart, Y., Bhattacharya, A., Qi Dong, J., Fabian, N., & Haenlein, M. (2021). Digital transformation: A multidisciplinary reflection and research agenda. *Journal of Business Research*, 122, 889–901. https://doi.org/10.1016/j.jbusres.2019.09.022
- Vigerske, S., & Gleixner, A. (2018). SCIP: Global optimization of mixedinteger nonlinear programs in a branch-and-cut framework. Optimization Methods and Software, 33(3), 563–593. https://doi.org/10. 1080/10556788.2017.1335312
- Wright, T. P. (1936). Factors Affecting the Cost of Airplanes. Journal of the Aeronautical Sciences, 3(4), 122–128. https://doi.org/10.2514/8.155
- Yakhlef, A. (2010). The corporeality of practice-based learning. Organization Studies, 31(4), 409–430. https://doi.org/10.1177/0170840609357384
- Zare, Z. (2012). Preemption multi-mode resource-constrained project scheduling problem. Interdisciplinary Journal of Contemporary Research in Business, 3(9), 636–642.
- Zareei, M., & Hassan-Pour, H. A. (2015). A multi-objective resource-constrained optimization of time-cost trade-off problems in scheduling project. *Iranian Journal of Management Studies*, 8(4). https://doi.org/10. 22059/ijms.2015.55006
- Zhang, C., Nahrgang, J. D., Ashford, S. J., & DeRue, D. S. (2020). The risky side of leadership: Conceptualizing risk perceptions in informal leadership and investigating the effects of their over-time changes in teams. Organization Science, 31(5), 1138–1158. https://doi.org/10. 1287/orsc.2019.1350