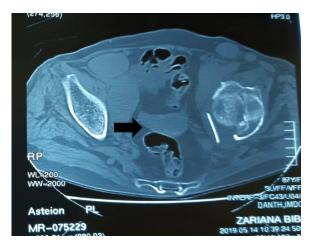
RADIOLOGICAL IMAGES

Comminuted Left Acetabular Fracture

Department of Radiology, Islamabad Medical and Dental College







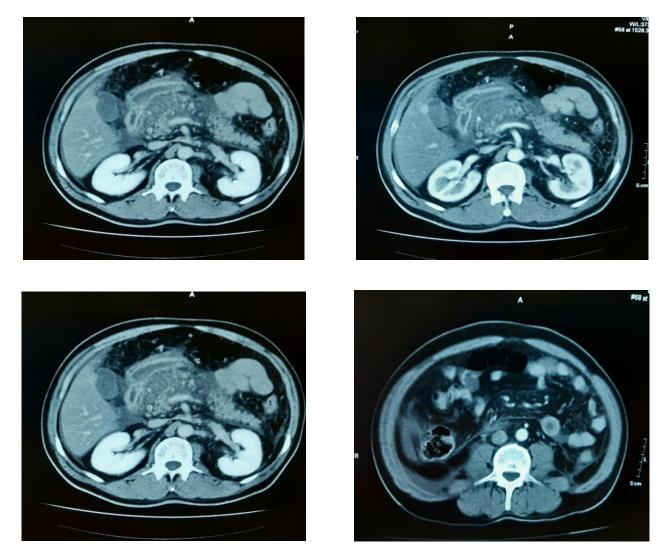


Acute Pancreatitis





Acute Pancreatitis



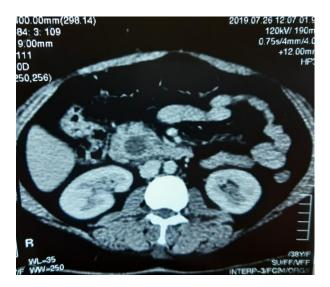
Type 1 Choledochal Cyst: Fusiform Dilatation of CBD





Type 1 Choledochal Cyst: Fusiform Dilatation of CBD





Septic Cavitating Pulmonary Emboli: Case of I/V drug abuser having infective endocarditis and vegetations on tricuspid valve

