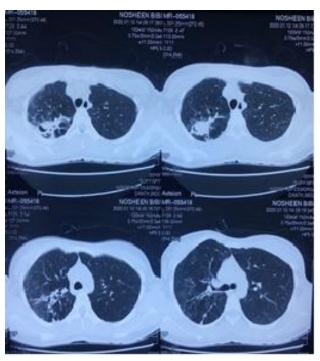
RADIOLOGICAL IMAGES

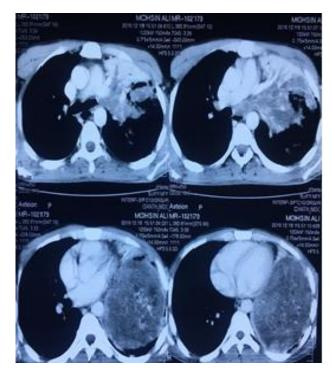
Aspergilloma Formation in Chronic Tuberculous Cavity along with Reactivation of Tuberculosis





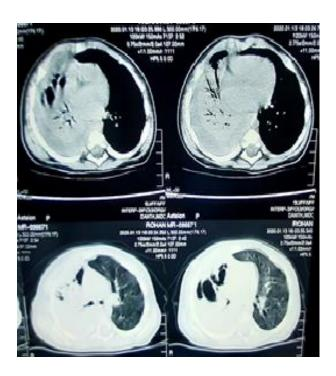
Adenocarcinoma left lung



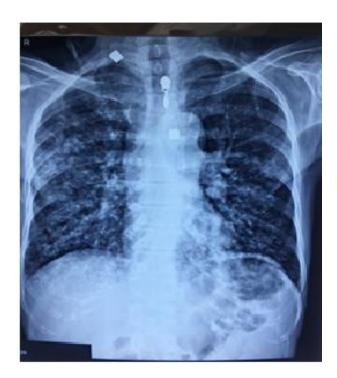


Cavitating Pneumonia in an Infant



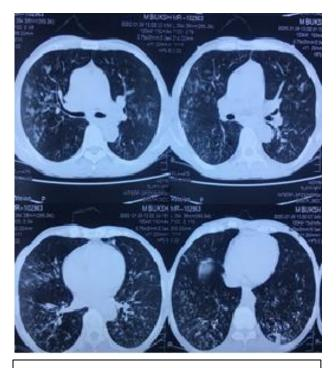


CMV Pneumonia in AIDS Patient



CMV: Cytomegalovirus

AIDS: Acquired immunodeficiency syndrome



Contributed by:

Department of Radiology

Dr. Akbar Niazi Teaching Hospital, Islamabad