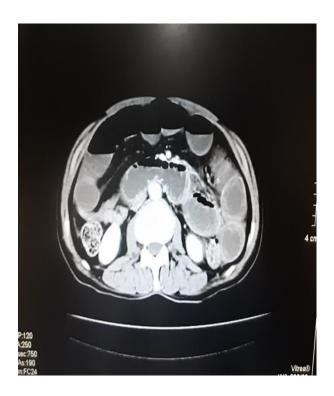
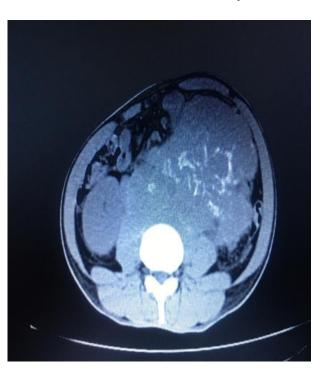
RADIOGRAPHIC IMAGES

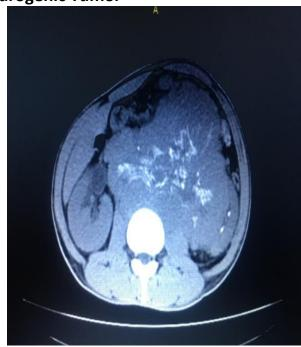
Acute Intestinal Obstruction





Retroperitoneal Neurogenic Tumor





Extensive Bilateral Pneumonic Consolidations Leading to ARDS



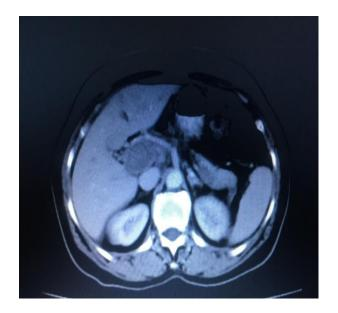


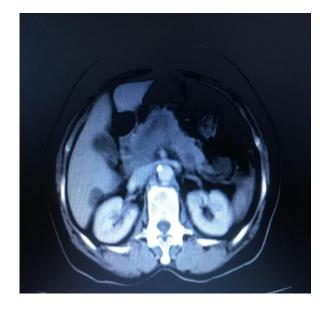
Haemorrhagic Transformation of Subacute Infarct





Acute Occlusive Portal Vein Thrombosis Extending into Superior Mesenteric and Splenic Veins





Contributed by:

Professor Manal Niazi Department of Radiology Dr. Akbar Niazi Teaching Hospital, Islamabad