The Effect of Gender, Socio-Economic Status, and Using Mindmaple Lite Software on Learners' Writing Performance

Sabarun

sabarunwhs@gmail.com IAIN Palangkaraya

Abstract

The research was to measure interaction effects for gender, socio-economic status, and using MindMaple lite Software toward writing skills. The investigation used a quasi-experiment design using test as instrument. The subjects were 36 learners at Islamic higher education in Central Kalimantan consisting of 17 males and 19 females; 11 high, 10 middle, and 15 low learners; 17 using MindMaple, and 19 without using MindMaple. A three-way analysis of variance test was applied to perform data analysis. The finding indicated that a different effect occurred for gender (F=8.780; p=0.007); socio economic status (F=4.421; p=0.023), writing strategy using MindMaple (F=36.023; p=0.000) on writing performance. The study indicated an interaction effect occurred between gender and socio-economic (F=6.927, p=0.004). Here, females performed better than males; high socio-economic learners did better than the others; learners using MindMaple ware performed better than without using MindMaple. In contrast, the finding found that interaction effect did not occur between gender and writing strategy (F=1.135, p=0.297); socio-economic and writing strategy (F=0.198, p=0.822); gender, socio-economic and writing strategy using MindMaple (F=0.437, p=0.651). The study concluded that gender, socio-economic and writing strategy did not give significant contribution simultaneously on writing performance. It gave new insights on the implementation of MindMaple in L2 writing class.

Keywords: Gender, Socio-economic status, MindMaple Software, Writing performance.

INTRODUCTION

The idea of mind map was originated from meaningful learning concept (Ausebel, Noval& Hanesian, 1978). Historically, Mind Mapping was introduced Tony Buzan, in 1960s (Buzan, 2014). Buzan (2007), the founder of mind mapping, states that it is an effective way, since it includes the left and right hemisphere.

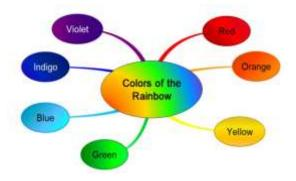
In EFL writing classes, teachers are concerned with the process writing. In facts, learners got difficulties in writing essay, since the writing process needs many cognitive and linguistic strategies (Maghsoudi & Haririan, 2013). As learners begin writing, their ideas are not well-disorganized. Although they provide some good ideas, they fail to write well. Firmansyah (2015) states that the main problems in writing are that they have less ability to generate ideas. Second, learners got difficulties in writing paragraphs with the topic. Learners also got difficulties in selecting words or phrases because of inadequate vocabulary. The researchers assumenthat it was

caused of teacher's teaching strategies, the model of writing activities in classroom setting, or less chance to practice writing. In contrast, teachers view that writing is difficult to follow (Akinwamide, 2012). Alsamadani (2010, p. 53) confirm that writing is a hard process, since it needs many skills such as formulating statement, writing evidences and developing topics, revising the errors they made and making editing. Besides, writing needs adequate knowledge of grammar, word choice, written convention, and organizing ideas.

Mind mapping is assumed to be the most effective way in classroom writing activities, especially in pre-writing. It is a diagram applied to convey the connection of ideas linked to a main idea (Deshatty & Mokashi, 2013). It is a proper equipment to help learners organize ideas. It aids learners connect ideas (Buzan, 2010). In the other words, Mindmap is a collection of words which circles drawn and lines connecting them to other words (Grant, 2006). Howitt (2009) states that it is

a visual display to generate ideas, and develop concepts.

The development of technology enabled to use mind mapping software, for example, CmapTools (Alberto, et.al, 2004), MindMaple lite (2018), Xmind and Mind Vector (2018); Gwo, et. al., (2013). Mind Maple Lite is software facilitating to make digital mind map. MindMaple enables users to combine all data into one mind map (MindMaple. 2013). This is an example of Mind Mapping using MindMaple lite.



Lite MindMaple Lite has size 14 MB and a simple interface that is easy to use for teachers and students. MindMaple Lite already has standard features that are very inadequate for use in mapping concept. Several investigations were done on Mind Mapping, such as Chan (2004); Jasvir Kaur (2004); Saed and Al-Omari (2014); Naqbi (2011); and Jones et al. (2012) Many other researchers (e.g Ahangari& Behzady, 2011, Lee & Cho, 2010 found that it is helpful for learners.

Despite the facts the existing valuable number of researches investigating mind mapping on the learners' writing performance, there were still limited investigation involving gender and socioeconomic status as predictor variables. This investigation is needed to validate the previous findings. Gender difference becomes a variable contributed to this study, since men and women do in fact have differences in structures and function in the brain. Therefore, the research questions: (RQ1) does gender give effect to writing performance? (RQ2) does socio economic status give effect to writing performance? (RQ3) does writing strategy give effect to writing performance? (RQ4) do gender and socioeconomic status effect give to writing performance? (RQ5) do gender and writing

strategy give effect to writing performance? (RQ6) do socio economic status and writing strategy give effect to writing performance? (RQ7) do gender, socio economic status and writing strategy give effect simultaneously to writing performance?

METHODOLOGY

Research Design

The investigation belonged to a quasi-experiment research using test as research instrument and documentation (Ary, Lucy, Chris, and Asghar, 2010, p.648). The documentation was used to collect the demographical data about gender and socio-economic status. In contrast, the test was used to see the learners' writing performance. The participants were 36 L2 learners, as follows:

Table 1. The Participants

Types of	S	Socio-economic status					
treatment –	Hi	gh	Mi	ddle	Lo	w	
_	M	F	M	F	M	F	
Mind Maple Software (MMS)	1	7	3	3	1	2	17
Non Mind Maple Software (N- MMS)	1	2	2	2	9	3	19
Sub total	2	9	5	5	10	5	36
Total	1	1	,	10	1	5	36

Data Collection

The data were collected through several stages. First, the pre-test was given the participants in order to know the early writing

ability. Then, the treatment group was treated using MindMaple Software (MMS). The MindMaple Software was given to the experiment class. Meanwhile, the control group was treated using outlining strategy. Finally, participants of both groups were given writing posttest.

Data Analysis

A three-way ANOVA test was applied to analyze data. It was applied to investigate the interaction contribution among variables: gender, types of pre writing strategy and socio-economic status toward learners' writing performance.

There were three categorical variables: gender (male- female), socio-economic status (high, middle, and low), and types of writing strategy (MindMaple Software and Non-MindMaple Software); and one outcome variable: learners' writing score. High socio-economic status refers to learners' parents who earns above 10.000.000 per month. Middle socio-economic status refers to learners' parents who earns between 3.000.000 up to 9.500.000 per month. Low socio-economic status refers to learners' parents who earns below 2.950.000 per month.

RESULT AND DISCUSSION

Asumption test

The test of normality resulted the sig. value (p-value) for 0.690>0.050. Therefore, it was normally distributed. Then, the Levene's Test was (p=0.504 >0.050), indicating the data were not homogenous.

Data Presentation

The learners' writing performance was seen below.

		Table 2. The	mean scoi	re	
Gender	Sosio- Economic	Writing Strategy	Mean	Std. Deviation	N
male	high	using mindmaple software	85.0000		1
		without usir mindmaple software	75.0000		1
		Total	80.0000	7.07107	2
	middle	using mindmaple software	80.3333	4.50925	3
		without usir mindmaple software	61.5000	2.12132	2
		Total	72.8000	10.84896	5
	low	using mindmaple software	63.0000		1
		without usir mindmaple software	51.2222	8.28821	9
		Total	52.4000	8.65640	10
	Total	using mindmaple software	77.8000	9.09395	5
		without usir mindmaple software	54.9167	10.29968	12
		Total	61.6471	14.46090	17
female	high	using mindmaple software	88.1429	4.52506	7
		without usir mindmaple software	66.0000	5.65685	2
		Total	83.2222	10.70955	9
	middle	using mindmaple software	85.3333	9.50438	3
		without usir mindmaple software	67.0000	7.07107	2

Total						
mindmaple software 88.0000 2.82843 2			Total	78.0000	12.58968	5
mindmaple software		low	mindmaple	88.0000	2.82843	2
Total using mindmaple software 87.4167 5.46823 12			mindmaple		5.03322	3
Mindmaple software 87.4167 5.46823 12			Total	77.4000	10.40673	5
mindmaple software		Total	mindmaple	87.4167	5.46823	12
Total high using mindmaple software without using mindmaple software Total 60.7333 15.09715 15 Total using mindmaple software without using mindmaple software without using mindmaple software software without using mindmaple software without using mindmaple software software without using mindmaple software software software without using mindmaple software so			mindmaple		5.14550	7
mindmaple software			Total	80.3158	10.87838	19
mindmaple software 69.0000 6.55744 3 Total 82.6364 9.92243 11 middle using mindmaple software 82.8333 7.19491 6 without usir mindmaple software 64.2500 5.31507 4 Total 75.4000 11.41344 10 low using mindmaple software 79.6667 14.57166 3 without usir mindmaple software 56.0000 11.36982 12 Total 60.7333 15.09715 15 Total using mindmaple software 84.5882 7.85063 17 without usir mindmaple software 59.7895 10.79907 19	Total	high	mindmaple	87.7500	4.33425	8
middle using mindmaple software			mindmaple		6.55744	3
mindmaple software 82.8333 7.19491 6			Total	82.6364	9.92243	11
mindmaple software		middle	mindmaple	82.8333	7.19491	6
low using mindmaple software 79.6667 14.57166 3 without usir mindmaple software 56.0000 11.36982 12 Total 60.7333 15.09715 15 Total using mindmaple software 84.5882 7.85063 17 without usir mindmaple software 59.7895 10.79907 19			mindmaple		5.31507	4
mindmaple software 79.6667 14.57166 3 without usir mindmaple software 56.0000 11.36982 12 Total 60.7333 15.09715 15 Total using mindmaple software 84.5882 7.85063 17 without usir mindmaple software 59.7895 10.79907 19			Total	75.4000	11.41344	10
mindmaple software 56.0000 11.36982 12 Total 60.7333 15.09715 15 Total using mindmaple software 84.5882 7.85063 17 without usir mindmaple software 59.7895 10.79907 19		low	mindmaple	79.6667	14.57166	3
Total using mindmaple software 84.5882 7.85063 17 without using mindmaple software 59.7895 10.79907 19			mindmaple		11.36982	12
mindmaple software 84.5882 7.85063 17 without usir mindmaple software 59.7895 10.79907 19			Total	60.7333	15.09715	15
mindmaple 59.7895 10.79907 19 software		Total	mindmaple	84.5882	7.85063	17
Total 71.5000 15.67801 36			mindmaple		10.79907	19
			Total	71.5000	15.67801	36

The output indicated that the average score of male high learners using MindMaple Software was 85.00; Middle 83.00; Low 75.00. The mean score of male high learners using Non-MindMaple Software was 75.00; Middle 69.83; Low 75.00. The mean score of male high learners with non- graphic organizer was 65.66; Middle 71.50; Low 58.50. In addition, mean score of female high learners using MindMaple Software was 89.67; Middle 85.67; Low 87.00. The mean score of female high learners using Non-MindMaple lite Software was 78.67; Middle 71.60; Low 68.60. The average performance of female high learners with non- graphic organizer was 63.75; Middle 62.25; Low 50.60.

Findings

To respond the seven questions, the table was seen below.

Table 3. The three-way Annova

	Type III				
Source	Sum of Squares	df	Mean Square	F	Sig.
Corrected Model	7564.087a	11	687.644	15.885	.000
Intercept	124068.9	1	124068.9	2.866	.000
gender	380.071	1	380.071	8.780	.007
Socio-Economic status	382.713	2	191.357	4.421	.023
Writing strategy	1559.385	1	1559.385	36.023	.000
gender*socio econom status	599.737	2	299.869	6.927	.004
gender*writing strategy	49.147	1	49.147	1.135	.297
Economic statu writing strategy	17.116	2	8.558	0.198	.822
gender*socio econom status * writing strates	37.848	2	18.924	0.437	.651
Error	1038.913	24	43.288		
Total	192644.00	36			
Corrected Total	8603.000	35			

The table indicated that the value of gender was 0.007 (F=8.780) or lower than 0.05; gender gave influence to writing performance. The value of socio-economic status was 0.023 (F=4.421) or smaller than 0.05; socio-economic status gave contribution to writing performance. The value of writing strategy (MMS and N- MMS) was 0.000 (F=36.023) or smaller than 0.05; writing strategy gave effect significantly to writing performance. The value of gender and socio-economic status was 0.004 (F=6.927) or smaller than 0.05; gender and socio-economic status simultaneously gave contribution to the learners' writing performance. The value of gender and writing strategy was 0.297 (F=1.135) or > 0.05; gender and writing strategy simultaneously did not give effect significantly to writing performance. The value of socio-economic status and writing strategy was 0.198 (F=0.822) or higher than 0.05; socio economic status and writing strategy simultaneously did not give contribution to writing performance. The value of gender, socio economic status and writing strategy was 0.437 (F=0.651) or higher than 0.05; gender, socio economic status and writing strategy simultaneously did not give contribution to writing performance.

Gender did not give effect to writing performance.

To response the first research question: "Does gender give effect to writing performance? Table 3 explained the answer. The significance value (Sig.) of gender was 0.007 (F=8.780) or lower than 0.05; gender gave contribution to the learners' writing performance. Here, female was better than male in writing performance. The mean score of male was 69.34 and female was 77.47 as seen below.

Table 4. Male and Female

		Std.	95% Confidence Interval				
Gender	Mean	Error	Lower Bound	Upper Bound			
male	69.343	2.178	64.848	73.837			
female	77.468	1.666	74.029	80.908			

Socio Economic Status did not give effect to writing performance.

To response the second ones: "Does socio economic status give effect to the learners' writing performance? Table 3 explained the answer. The significance of socio-economic status was 0.023 (F=4.421) or < 0.05; socio-economic status gave contribution to writing performance. In this case, high socio-economic status performed better than middle or low socio-economic status in writing performance. The average score of high socio-economic status learner was 78.54 followed by middle socio-economic status was 73.54; and low socio-economic status was 73.54female was 68.14 as seen below.

Table 5. Socio-Economic Status								
Socio- Economic			95% Confidence Interval					
Status	Mean	Std. Error	Lower Bound	Upper Bound				
high	78.536	2.674	73.017	84.055				
middle	73.542	2.123	69.159	77.924				
low	68.139	2.294	63.405	72.873				

Dealing with this finding, socio economic status got high relationship with learners' performance. Additionally, Caponera and Losito (2016) found that socio economic status was an urgent factor affecting learners' achievement. It was clear that higher socio-economic status tent to lead higher learners' achievement and lower socio-economic status tent to lead lower achievement. Aikens and Barbarin (2008) stated that low socio-economic learners had slower language acquisition. Relevant studies found that socio economic status influenced learners' outcomes (Eamon, 2005, Hochschild,2003).

Writing strategy did not give effect to writing performance.

To response the third ones: "Does writing strategy give effect to writing performance? Table 3 explained the answer. The significance of writing strategy (MMS and N- MMS) was 0.000 (F=36.023) or < 0.05; writing strategy gave contribution to writing performance. In this case, writing strategy using mindmaple software performed better than

writing strategy without using mindmaple software middle in writing performance. The mean score of writing strategy using mindmaple software was 81.64; and writing strategy without using mindmaple software was 65.18, as seen below.

Table 6. Writing Strategy

		Std.	95% Confidence Interval			
Writing Strategy	Mean		Lower Bound	Upper Bound		
using mindmaple software	81.635	1.995	77.518	85.752		
without using mindmaple softwar	65.176	1.882	61.292	69.059		

Gender and socio-economic status did not give effect to writing performance.

To response the fourth ones: "Do gender and socio-economic status give effect to the learners' writing performance? Table 3 explained the answer. The significance of gender and socioeconomic status was 0.004 (F=6.927) <0.05. It meant that gender and socio-economic status simultaneously contributed significantly to the learners' writing performance. In this case, male and female learners with high socio-economic status performed better than male and female learners with middle and low one. The average score of male and female learners with high socioeconomic status were 80.00 and 77.07. In contrast, the average score of men and women learners with middle socio-economic status were 70.92 and 76.17, as follows:

Tá	Table 7. Gender and SocioEconomic Status							
				95% Confidence Interval				
Gender	Economic Status	Mean	Std. Error	Lower Bound	Upper Bound			
male	high	80.000	4.652	70.398	89.602			
	middle	70.917	3.003	64.719	77.115			
	low	57.111	3.468	49.954	64.268			
female	high	77.071	2.638	71.628	82.515			
	middle	76.167	3.003	69.969	82.365			
	low	79.167	3.003	72.969	85.365			

Gender and writing strategy did not give effect to writing performance.

To response the fifth ones: "Do gender and writing strategy give effect to the learners' writing performance? Table 3 above explained the answer. The significance of gender and writing strategy was 0.297 (F=1.135) >0.05; gender and writing strategy did not contribute to writing performance. In this case, the average score of both male and female using mindmaple software was 76.11 and 87.16. the mean score of both without using mindmaple software was 62.57 and 67.78, as seen below.

				95% Confidence Interval		
Gender	Writing Strategy	Mean	Std. Error	Lower Bound	Upper Bound	
male	using mindmaple software	76.111	3.350	69.197	83.025	
	without using mindmaple software	62.574	2.784	56.829	68.319	
female	using mindmaple software	87.159	2.167	82.687	91.631	
	without using mindmaple software	67.778	2.532	62.551	73.004	

Socio economic status and writing strategy did not give effect to writing performance.

To response the sixth one: "Do socio economic status and writing strategy give effect to writing performance? Table 3 explained the answer. The significance of socio-economic status and writing strategy was 0.198 (F=0.822) or > 0.05; socio economic status and writing simultaneously did not give influence to writing performance. In this case, the mean score of high socio-economic status learners using mindmaple software was 86.57. The mean score of high socioeconomic status learners without mindmaple software was 70.50. The mean score of middle socio-economic status learners using mindmaple software was 82.83. The mean score of middle socio-economic status learners without using mindmaple software was 64.25. The mean score of low socio-economic status learners using mindmaple software was 70.50. The average score of low socio-economic status learners without using mindmaple software was 60.78, as illustrated in Table 9.

Tabl	e 9. Socio econo	mic stat	us and wri	iting stra	ategy	
				95% Confide Interval		
Economic Status	Writing Strateg	Mean	Std. Error	Lower Bound	Upper Bound	
high	using mindmaple software	86.571	3.517	79.313	93.830	
	without using mindmaple software	70.500	4.029	62.185	78.815	
middle	using mindmaple software	82.833	2.686	77.290	88.377	
	without using mindmaple software	64.250	3.290	57.460	71.040	
low	using mindmaple software	75.500	4.029	67.185	83.815	
	without using mindmaple software	60.778	2.193	56.251	65.304	

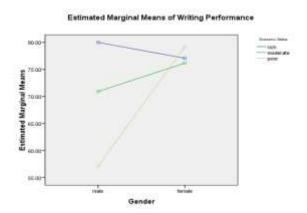
Gender, socio economic status and writing strategy did not give effect to writing performance.

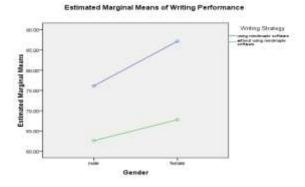
To response the seven ones: "Do gender, socio economic status and writing strategy give effect to writing performance? Table 3 explained the answer. The significance of gender, socio economic status and writing strategy was 0.437 (F=0.651) or > 0.05; they did not give contribution significantly to writing performance. In this case, the mean score of male high socio-economic status learners using mindmaple software was 85.00. The mean score of male high socio-economic status learners without using mindmaple software was 70.00. The mean score of male middle socio economic status learners using mindmaple software was 80.33. The mean score of male middle socio economic status learners without using mindmaple software was 61.50. The mean score of male low socio-economic status learners using mindmaple software was 63.00. The mean score of male low socio-economic status learners without using mindmaple software was


51.22. Meanwhile, the mean score of female high socio-economic status learners using mindmaple software was 88.14. The mean score of female high socio-economic status learners without using mindmaple software was 66.00. The mean score of female middle socio-economic status learners using mindmaple software was 85.33. The mean score of female middle socio-economic status learners without using mindmaple software was 67.00. The mean score of female low socio-economic status learners using mindmaple software was 88.00. The mean score of female low socio-economic status learners without using mindmaple software was 70.33, as follows.

			Table	10. G	ender, soc	io-econo	omic status ar	nd w
	Socio				95% Cor Inte	nfidence rval		
Gender	Economic	Writing Strategy	Mean		Lower Bound	Upper Bound		
male	high	using mindmaple software	85.000	6.579	71.421	98.579		
		without using mindmaple software	75.000	6.579	61.421	88.579		
	middle	using mindmaple software	80.333	3.799	72.493	88.173		
		without using mindmaple software	61.500	4.652	51.898	71.102		
	low	using mindmaple software	63.000	6.579	49.421	76.579		
		without using mindmaple software	51.222	2.193	46.696	55.749		
female	high	using mindmaple software	88.143	2.487	83.010	93.275		
		without using mindmaple software	66.000	4.652	56.398	75.602		
	middle	using mindmaple software	85.333	3.799	77.493	93.173		
		without using mindmaple software	67.000	4.652	57.398	76.602		
	low	using mindmaple software	88.000	4.652	78.398	97.602		
		without using mindmaple software	70.333	3.799	62.493	78.173		

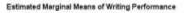
To observe interaction effect among variables was explained in plot diagram, as seen below.







Estimated Marginal Means of Writing Performance






Figure 1. The interaction effect among variables

CONCLUSION

The finding confirmed that separately there was a different effect for gender (F= 8.780; p=0.007); socio economic status (F=4.421; p=0.023), and writing strategy using MindMaple lite Software (F=36.023; p=0.000) on writing performance. The study also showed that an interaction effect occured between gender and socio-economic status (F=6.927, p= 0.004). Here, females performed better than males; high socioeconomic status learners did better than the others; learners using MindMaple Software ware performed better than without using MindMaple Software. In contrast, the finding found no interaction effect between gender and writing strategy (F=1.135, p=0.297); socio-economic status and writing strategy (F=0.198, p=0.822); gender, socio-economic status and writing strategy using MindMaple Software (F=0.437, p=0.651). The study concluded that gender, socio-economic status and writing strategy did not contribute simultaneously on writing performance. Dealing with the findings on socio economic status and academic achievement, it was in line with Milne and Plourde (2006). Furthermore, the educational literature confirmed that socio economic status academic achievement predictor was an (Reardon, 2011). The results were supported by relevant studies such as Al-Jarf (2009) revealed that Mind Mapping software contributed to learners' writing performance. The composition produced by learners using Mind Mapping performed better. Nagbi (2011) confirmed that mind mapping increased learners'

writing product. Then, Darayesh (2003) believed mind mapping strategy could develop learners' writing ability. This study affirmed that mind mapping could perform better writing performance. It was recommended that L2 teachers were encouraged to apply mind mapping in EFL writing class to help learners organize ideas and broaden writing skills. This would motivate learners to generate ideas. Other researchers were recommended to investigate similar research to validate the findings with wider sample size.

REFERENCES

- Ahangari, S., & Behzady, L. (2011). The effect of explicit teaching of concept maps on Iranian EFL learners writing performance. *American Journal of scientific research*. 61, 100-112.
- Aikens, N. L., & Barbarin, O. (2008). Socioeconomic differences in reading trajectories: The contribution of family, neighborhood, and school contexts. *Journal of Educational Psychology*, 100, 235-251.
- Akinwamide, T. K. (2012). The influence of process approach on english as second language learners' performances in essay writing. *ELT*, *5*, 16-29.
- Al-Jarf, R. (2009). Enhancing freshman learners' writing skills with a mind map software. 5th International Scientific Conference, eLearning and Software for Education. Issue 2. Bucharest. https://www.researchgate.net/profile/Reima-Al-Jarf/publication/280712269
- Al-Naqbi, S. (2011, May). Using mind map to develop writing skills in UAE Schools. Education, Business and Society: Contemporary Middle Eastern. 4(2). 120-133. http://doi.org/10.1108/17537981111143855
- Alsamadani, H. A. (2010). The relationship between Saudi EFL learners' writing competence, L1 writing proficiency, and self-regulation. *European Journal of Social Sciences*, 16, 53-63.
- Ary, D., Lucy, C.J., Chris, S., & Asghar R. (2010). *Introduction to Research in Education.* (8th ed). Wadsworth Cengage Learning.

- Ausubel, D.P., Novak, J.D., & Hanesian, H. (1978). *Educational Psychology: A Cognitive View* (2nd ed.). Holt, Rinehart and Winston Cambridge.
- Brown, H. Douglas. (2001). *Teaching by Principles: An Interactive Approach to Language Pedagogy*. (4th Ed). Addison Wesley Longman, Inc.
- Buzan, T. & Buzan, B. (2000). *The Mind Map Book*. BBC Worldwide Limited.
- Buzan, T. &Buzan, B. (2007). *The Mind Map Book*. BBC Active.
- Buzan, T. (2009). *Advantages of Mind Map.* http://destech.wordpress.com/2009/09/22/advantages-of-mind-map.
- Buzan. T. (2014). *Learn to mind map. Tonybuzan*. http://www.tonybuzan.com/about/mind-map.
- Cañas, A.J., Hill, G., Carff, R., Suri, N., Lott, J., Eskridge, Gómez, G., T.C., Arroyo, M.Carvajal, R. (2004). CmapTools: A knowledge modelling and sharing environment. Conference Paper https://www.researchgate.net/publication/2 15439870.
- Caponera, E., & Losito, B. (2016). Context factors and student achievement in the IEA studies: evidence from TIMSS. *Large-scale Assessments in Education*: an Iea-Ets Research Institute Journal, 4 (1), 1-22.
- Chan, W. L. [陳惠玲]. (2004). The effectiveness of using mind map skills in enhancing secondary one and secondary four students' writing in a CMI school. *Unpublished Thesis*. University of Hong Kong. http://dx.doi.org/10.5353/th.b3023084
- Darayesh, A.(2003). The effect of a proposed program based on semantic mapping and brainstorming strategies on developing the english writing ability and attitudes of the first scientific secondary learners. *Unpublished Ph. D.* Dissertation, Amman Arab University for Graduate Studies.
- Derbentseva, N., Safayeni, F., & Cañas, A. J. (2007). Concept maps: Experiments on dynamic thinking. *Journal of Research in*

- *Science Teaching,* 44, 448–465. https://doi.org/10.1002/tea.20153
- Deshatty, D.D., & Mokashi, V. (2013). Mind maps as a learning tool in anatomy. *International Journal of Anatomy and Research*, 1(2), 100-103. ISSN 2321- 4287. https://www.ijmhr.org/ijar_articles_vol1_02/227.pdf
- Eamon, M.K. (2005). Social-demographic, school, neighborhood, and parenting influences on academic achievement of Latino young adolescents. *Journal of Youth and Adolescence*, 34(2), 163-175.
- Farrand, S., Hussain, F. & Hennessy, E. (2002). The efficacy of the mind map study technique. *Journal of Medical Educational*, 36(5), 426-431. https://doi.org/10.1046/j.1365-2923.2002.01205.x
- Firmansyah, A. (2013). The influence of mind map technique and learners' attitude toward learners' ability in writing a recount text of the eighth-grade learners of state junior high school 45 Palembang. *Ripteksi Kependidikan PGRI*, 2(1).
- Goodnough, K. & Woods, R. (2002, April).

 Student and lecturer perceptions of mind map: a middle school case study. *American Educational Research Association Annual Meeting*, 1st-5th April 2002.

 https://files.eric.ed.gov/fulltext/ED470970.p

 df
- Grant, D.G. (2006). Mindmapping: How a simple technique can dramatically increase your writing speed. http://www.publicationcoach.com
- Haveman, R., & Wolfe, B. (2008). The determinants of children's attainments: A review of methods and findings. *Journal of Economic Literature*, 33(4), 1829-1878.
- Hochschild, J.L. (2003). Social Class in Public Schools. *Journal of Social Issues*, 59(4), 821-840.
- Holland, B., Holland, L. & Davies, J. (2003/2004). An investigation into the concept of Mind Map and using Mind Map software to support and improve student academic performance. *Learning and Teaching Projects*

- *University of Wolverhampton.* 89-94. https://core.ac.uk/download/pdf/1931634.pd f
- Howitt, C. (2009). 3D mind maps: placing young children in the centre of their own learning. *Teaching Science*, 55(2), 42-46. *Igi global*. https://www.igi-global.com/dictionary/EFL-classroom
- Hwang, G.J. Wu, C.H. & Ray, K.F. (2013). Effects of touch technology-based concept mapping on learners' learning attitudes and perceptions. *Journal of Educational Technology & Society*, 16(3), 274.
- Javid, C., & Umer, M. (2014). Saudi EFL Learners' Writing Problems: A Move towards Solution. Proceeding of the Global Summit on Education GSE, 4-5.
- Jeynes, W.H. (2002). Examining the effects of parental absence on the academic achievement of adolescents: the challenge of controlling for family income. *Journal of Family and Economic Issues* 23(2).
- Jones, B.D., Ruff, C., Snyder, J.D., Petrich, B., & Koonce, C. (2012). The effects of mind map activities on learners' motivation.

 International Journal for the Scholarship of Teaching and Learning, 6(1). 1-21. http://dx.doi.org/10.20429/ijsotl.2012.060105
- Kaur, J & Singh, K.A. (2004, March). The effects of mind map strategies on the development of writing skills of selected form three learners. *Unpublished Thesis*. Universiti Putra Malaysia. http://psasir.upm.edu.my/id/eprint/316/
- Lee, Y. & Cho, S. (2010). Concept map strategy to facilitate foreign language writing: a Korean application. http://aatk.org/html
- Leyden, A. (2013). What is a mind map? https://www.examtime.com/blog/what-is-amind-map
- Maghsoudi, M., & Haririan, J. (2013). The impact of brainstorming strategies Iranian EFL Learners writing skill regarding their social class status. *Journal of language and linguistics*. 1(1). 60-67. http://dx.doi.org/10.11648/j.ijll.s.20130101.20

- McGriff, S. (2007, May). Instructional systems program. *Pennsylvania State University*, 62(2), 8-25.
- McNeal, R.B. (2001). Differential effects of parental involvement on cognitive and behavioral outcomes by socioeconomic status. *Journal os Socio-Economics* 30(2), 171.
- Milne, A., Plourde, L.A., (2006). Factors of a low-SES household: what aids academic achievement? *Journal of Instructional Psychology* 33, 183–193.
- MindMaple. (2018). http://www.mindmaple.com
- MindVector.
 - (2018). https://www.mindvectorweb.com
- Novak, J.D. & Cañas A.J. (2006, January). The theory underlying concept maps and how to construct them. *Technical Report IHMC CmapTools*. Institute for Human and Machine Cognition.
 - http://cmap.ihmc.us/publications/researchp apers/theorycmaps.htm
- Ralston, J. & Cook, D. (2007). Collaboration, ICT and Mind Mapping. *Reflecting Education*, 3(1), 61-73.

- Reardon, S. (2011). The widening achievement gap between the rich and the poor: new evidence and possible explanations. In: Duncan, G.J., Murnane, R.J. (Eds.), Whither Opportunity? Rising Inequality, Schools and Children's Life Chances. Russell Sage. 91–116
- Saed, H. & Al-Omari, H.(2014). The effectiveness of a proposed program based on a mind mapping strategy in developing the writing achievement of eleventh grade EFL Learners in Jordan and their attitudes towards writing. *Journal of Education and Practice*, 5. 88-100.
- Saqqa, S. (2006). The effect of computer assisted semantic mapping and brainstorming on jordanian upper basic stage learners' reading comprehension and writing in English. Amman Arab University for Graduate Studies.
- Smalley, R.L., Ruetten, M.K. & Kozyrev, J.R. (2001). *Refining Composition Skills: Rhetoric and Grammar*. Heinle& Heinle Publishers.
- Toi, H (2009). Research on how Mind Map improves Memory. Paper presented at the International Conference on Thinking, Kuala Lumpur