

# Nova Biotechnologica et Chimica

# Comparison of bioindicator eukaryotes of activated sludge biocenoses on two water-treatment plants: a case study

Farida Y. Achmadulina<sup>a</sup>, Rustem K. Zakirov<sup>a</sup>, Elena S. Balymova<sup>a</sup>, Vera Denisova<sup>a</sup>, Taťjána Brovdyová<sup>b,c</sup>, Josef Trögl<sup>b,⊠</sup> and Martin Neruda<sup>b</sup>

<sup>a</sup> Faculty of Food Technology, Kazan National Research Technological University, Karl-Marx-Str. 8, 420 015 Kazan, Russian Federation

<sup>b</sup> Faculty of Environment, Jan Evangelista Purkyně University in Ústí nad Labem, Králova Výšina 3132/7, Ústí nad Labem, 400 96, Czech Republic

<sup>c</sup> Faculty of Production Technologies and Management, Jan Evangelista Purkyně University in Ústí nad Labem, Pasteurova 3334/7, Ústí nad Labem, 400 96, Czech Republic

#### Article info

Article history: Received: 16<sup>th</sup> February 2017 Accepted: 28<sup>th</sup> June 2017

*Keywords:* Activated sludge Sludge microbial communities Waste-water treatment plant Biodiversity index

#### Abstract

Activated sludge biocenoses were compared on waste-water treatment plants in the city of Kazan, Russian Federation and the city of Teplice, Czech Republic. Based on Palia-Kovnatski index, *Acanthamoeba* in Kazan, Epistylis in Teplice, and *Acanthamoeba* and *Centropyxis* were dominant genera in both plants. The major subdominant generas identified were *Arcella*, *Opercularia* and *Aspidisca*. This indicates high nitrification ability, high water purification potential and matured activated sludge. Chemical composition of the waste-water was identified as the main factor determining the sludge biocenoses diversity. Higher sludge biodiversity (Shannon, Margalef, and Sorensen indexes) was found in Kazan corresponding to more concentrated inflow water.

© University of SS. Cyril and Methodius in Trnava

## Introduction

Currently, an assessment of the quality of wastewater incoming to and outgoing from a waste-water treatment plant (WWTP) is carried out mainly on the basis of chemical analyses. This brings accurate data with low detection limits longer time period required however in for analyses, without evaluation of the biological effect and providing limited information in conditions of multicomponent industrial effluents. The solution of the problem is in the complex use of chemical and biological monitoring of the treated waters and biocenoses of active sludge, since biological control methods

allow an integral assessment of the conditions for the functioning of the bioagent (activated sludge) at any point in the biological treatment of wastewater. Nevertheless since their establishment the methods of bioindication have not developed significantly (Zhmur *et al.* 1997; Wanner *et. al* 2000).

The influence of the biodiversity of a mixed population of microorganisms in water treatment processes on the composition of treated effluent is confirmed by earlier findings as well as by experience from operating wastewater treatment plants (Wanner *et. al* 2000; Ghanizadeh and Sarrafpour 2001; Seviour and Nielsen 2010; Zhmur 2003). However, the question remains open

Corresponding author: josef.trogl@ujep.cz

whether the differences in the biological purification process can affect qualitative composition of the activated sludge biocenosis in wastewater. Recent works show the importance of knowledge of the composition and changes in the physiological state of microorganisms as indicator for assessing and predicting the effectiveness of biological oxidation process (Akhmadullina et al. 2016; Babko et al. 2014: 2015: Shchegolkova Hreiz et al. 2016). Since this issue is not only et al. of theoretical but also practical significance, carry out this case study decided we to the activated sludge biocenoses and compare of two wastewater-treatment plants (WWTP). The two localities chosen included the WWTP

of the city of Kazan, Russian Federation, that is the industrial heart of autonomous Tatarstan Republic with ~1.2 mil. equivalent inhabitants. The second one, the city of Teplice, Czech Republic, is aSpa city with ~155 000 equivalent inhabitants. Both plant types show similarities in incoming water and sludge but differ in technology pattern. A comparison of the indicator organism profiles from two treatment plants by bio-indication (Miller et al. carried out. 2009) was The aim was the identification dominant bioindicator of microorganisms and evaluation of biodiversity (on the genus level) and similarities of sludge microbial communities based on diversity indices, especially Palia-Kovnatski.

Table 1. Composition of wastewater in studied waste-water treatment plant	s.
---	----

Commonweater	WWTP Kazan			WWTP Teplice		
Components (mg/L)	Influent (mg/L)	Efluent <sup>1</sup> (mg/L)	purification rate (%)	Influent (mg/L)	Efluent <sup>1</sup> (mg/L)	purification rate (%)
BOD <sub>5</sub>	148.9	9.6	93.6	157.4	12.1	92.4
COD	576	68	88.2	335.1	50.2	85.1
Suspended solids	231.4	10.03	95.7	169.2	15.1	91.1
Total nitrogen	31.94	18.6	41.8	35.3	14.3	60.3
Total phosphorus	3.1	1.9	38.7	4.8	1.5	68.6

<sup>1</sup>Purified water

Abbreviations: BOD biochemical oxygen demand; COD chemical oxygen demand; WWTP waste-water treatment plant

# Experimental

Sludge samples formed from similar urban wastewaters (for composition see Table 1) originated from two waste-water treatment plants. The first was localized in Kazan, Russian with traditional configuration Federation. of activation process (mechanical and biological wastewater treatment in aeration tanks that foresee the regeneration zone and aeration) (Fig. 1a). The second plant was by the spa city with low Republic, industry Teplice, Czech with nitrification-denitrification configuration (Fig. 1b). Samples were collected from the regeneration phase of activation process.

Bioindication was carried out according to standards of Russian Federation (Bolotina 1987) using microscopes Micmed-5 (LOMO, Russia) and Lambda DN45 TH59F (Lambda Praha, Czech Republic). A small drop of liquid

sludge on a microscopy glass slide was covered by cover glass and observed first at low magnification (evepiece 10 or 15, lens 8), and then at large magnification (eyepiece 10 or 15 lens 40). Microscopic examination was carried without removing the hand out from the micrometer screw in order to be able to change focal lengths and consider the entire surface of the field. Identification of genera was carried out according to atlas of water and sludge microorganisms Sládečková (Sládeček and 1996, 1997). A genus-level of the sludge microbial community was investigated. Previous experiences of wastewater treatment aiming to control the activation process on-line showed that this level is sufficient for such purpose (Akhmadullina et al. 2016; Zakirov et al. 2013).

All analyses were carried out in triplicate and evaluated using Microsoft Excel.

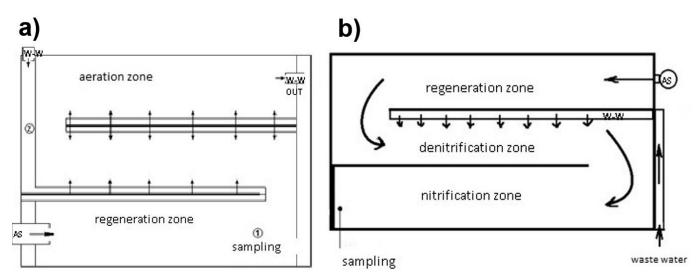


Fig. 1. Scheme of biological treatment processes and sludge sampling sites: a) Waste water treatment plant Kazan; b) Waste water treatment plant Teplice. AS – activated sludge, W-W – waste water.

Туре	Subtype	Class	Genus at the locality		
JI	J J. F		Kazan	Teplice	
Sarcomastigophora	Mastigophora	Phymomastigophorea	Astasia	- D 1	
Surcomusiigophoru	musiigophoru	Zoomastigophorea	Bodo	Bodo	
			Acanthamoeba	Acanthamoeba	
		Lobosea	Arcella	Arcella	
	Sarcodina		Centropyxis	Centropyxis	
	Surcountu		Trinema	Trinema	
		Filosea	Euglypha	Euglypha	
		Oligohymenophora	Paramecium	_	
			Holophrya	Holophrya	
		Kinetophragminophora	Chilodonella	Chilodonella	
	Ciliata	Kinelophragminophora	–	Colpidium	
			Epistylis	Epistylis	
Ciliophora			Opercularia	Opercularia	
-		Peritricha	Vorticella	Opercularia	
			Thuricola	_	
		Polyhymenophora	Aspidisca	Aspidisca	
	Suctoria	Suctorida	Podophrya	_	
		Sucioriaa	Tokophrya	Tokophrya	
				Lecane Cephalodella	
	-		Lecane Cephalodella	Rotaria	
			Rotaria	-	
		Rotifera	Gastrotricha Callidina	_	
Nemathelminthes			Gastrotricha	-	
1. emancemances			—	Encentrum	
			_	Philodina	
		Nematodes	Tobrilus	Tobrilus	
		ivenuioues	Nematoda	Nematoda	
Annelida	-	Oligochaeta	Aelosoma	Aelosoma	

Table 2. (	Classification	of determined	indicator	organisms.

56

WWTP	Indexes Shannon	Margalef	Sorensen
Kazan	3.88	3.42	0.77
Teplice	2.94	2.84	

Table 3. Indexes of biodiversity and similarities (Shitikov et al. 2003).

### **Results and Discussion**

Results of hydrobiological analyses are summarized in Table 2. These visual observations calculated indexes biodiversity and of and similarity (Table 3) show a highly similar profile of indicator organisms of the two studied sludge samples. Further they confirmed that composition of the waste water is the main determinant the qualitative composition of of microbial communities.

The more rich genetic diversity of activated sludge treatment facilities in Kazan indicates to a more complex composition of treated wastewater. This was expected considering a half million inhabitants of the metropolis and industrial infrastructure development compared to Teplice inhabitants. with almost ten times less Systematization of data taking into account the specific conditions of existence of the identified biomarkers allowed us to classify active sludge of both WWTP as low-loaded, nitrifying, and performing complete oxidation the of pollutants. comparison However, а of the dominant aquatic biocenosis based on Palia-Kovnatsky index (D)(Table **4**) confirmed the expected effect of arrangement of the biological treatment process on the composition of a mixed population of microorganisms (Table 4).

Table 4. Palia-Kovnatsky indexes	s (D) of dominance in the p	plants at the two localities studied.
<b>Lable III</b> and <b>Ho</b> machines	(D) of dominance in the p	studies at the two localities studied.

Class	Genus	Palia-Kovnatsky index (D) at the locality		
		Kazan	Teplice	
Phymomastigophorea	Astasia	1.6	_	
Zoomastigophorea	Bodo	0.096	0.748	
	Acanthamoeba	14.56	4.988	
Lobosea	Arcella	3.2	4.239	
	Centropyxis	14.88	18.703	
Filosea	Trinema	3.072	0.935	
ruosea	Euglypha	14.24	17.706	
Oligohymenophora	Paramecium	1.632	_	
	Holophrya	1.152	0.623	
Kinetofragminophora	Colpidium	_	0.062	
	Chilodonella	0.32	0.623	
	Epistylis	3.552	18.516	
Peritricha	Vorticella	5.12	_	
Тенински	Opercularia	4.416	8.354	
	Thuricola	0.096	_	
Polyhymenophora	Aspidisca	7.168	2.431	
Suctoria	Podophrya	0.032	—	
	Gastrotricha	1.408	_	
	Rotaria	0.064	0.249	
Rotifera	Lecane	0.672	0.374	
	Cephalodella	1.28	0.249	
	Encentrum	-	0.249	
Nomatodoa	Tobrilus	0.032	0.249	
Nematodes	Nematoda	0.064	0.249	

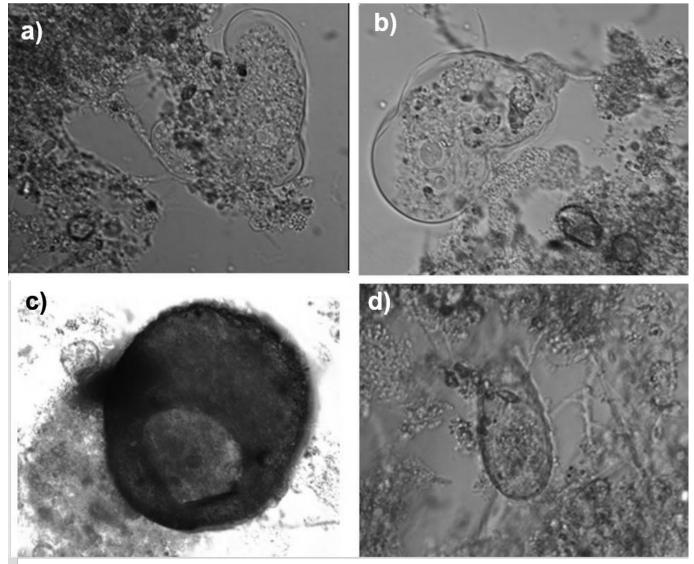


Fig. 2. Dominant genera of the Waste water treatment plant of the city of Kazan: a1, a2) Acanthamoeba; b) Centropyxis; c) Euglypha.

Amorphous genera Acanthamoeba, Centropyxis, and Euglypha were dominant for the WWTP of the city of Kazan ( $D \ge 10$ ) (Fig. 2). Subdominant basic bio-indicators of water treatment process (D < 10) were mainly ciliates – i.e. g. Aspidisca (Fig. 3).

These are characteristic for nitrifying sludge and exhibit a wide range of tolerance to a variety of environmental factors. The presence of large ciliates of the genera *Vorticella* and *Opercularia*, also subdominant bioindicators, and high turbidity of the sludge liquid provide the evidence of deep regeneration of the activated sludge accompanied by its deflocculation (Fig. 3). In such conditions amorphous amoebea become competitive since they are capable of both saprozoic and holozoic type of nutrition (Zhmur 1997).

Dominant bioindicator organisms found in WWTP Teplice, as expected, were the amorhous genera *Centropyxis* and *Euglypha*, typical for deep nitrifying sludge. As a confirmation of the latter fact is the dominance of peritrichous ciliates of the genus *Epistylis*, testifying to the high quality and good cleaning properties of nitrifying sludge. Among subdominants amorphous genera *Acanthamoeba*, *Arcella*, and ciliates *Opercularia* and *Aspidisca* prevail, characterizing ripe sludge.

In this experimental case study, the relationships between the main technological factors (modification of the process) determining

the functioning of the biological unit system and the biocenosis of the activated sludge were first investigated. The main impact of the results aims on the praxis of WWTP control (especially in the Czech Republic and Russian Federation, however, applicable worldwide) and its possible changes. Currently, an assessment of the quality of incoming and treated wastewater on WWTP is carried out, predominantly on the basis of chemical analysis data. In this regard, the informative nature of the chemical control of the treatment facilities is drastically reduced, causing an unrealistic reflection of the conditions for the functioning of the biocenosis of the activated sludge. This can result in low quality of the biologically treated effluents (Wanner et. al 2000; Balymova et al. Also toxic poorly oxidizable 2011). and components of industrial effluents might act in synergy on a mixed population of microorganisms and thus negatively affect the biological oxidation process. The complex use monitoring chemical and biological of of the treated waters and biocenosis of active sludge is possible way to resolve this problem, since biological control methods allow an integral assessment of the conditions for the functioning of the bioagent (activated sludge) at any point in the biological treatment of wastewater. In addition they are fast and they do not require sophisticated pricy equipment (except for optical microscope).

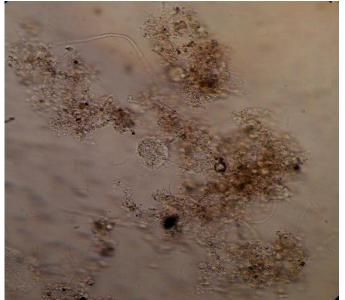


Fig. 3. Deflocculating fibers of activated sludge (WWTP Kazan).

### Conclusions

This study compared the qualitative composition of microbiota of two waste-water treatment plants. Composition of the waste-water was determined as the main factor determining composition of the sludge biocenoses. Higher sludge biodiversity (based on Shannon, Margalef, and Sorensen indexes) was found in Kazan corresponding to more concentrated inflow water.

## Acknowledgements

The authors acknowledge the assistance provided by the Research Infrastructure NanoEnviCz, supported by the Ministry of Education, Youth and Sports of the Czech Republic under Project No. LM2015073.

## References

- Akhmadullina FY, Zakirov R, Balymova E (2012) Biomathematical approach to rapid assessment of activated sludge biocenosis in extended aeration processes of petrochemical complex wastewater. Voda: Khimiya I Ekologiya 2: 50-56.
- Babko R, Kuzmina T, Jaromin-Glen K, Bieganowski A (2014) Bioindication assessment of activated sludge adaptation in a lab-scale experiment. Ecological Chemistry and Engineering S-Chemia I Inzynieria Ekologiczna S 21: 605-616.
- Balymova YS (2011) Realizatsiya biomatematicheskogo podkhoda dlya ekspress-otsenkisostoyaniya biosenoza aktivnogo ila v protsessakh prodlennoy aeratsii stochnykh vod neftekhimicheskogo kompleksa. Voda: Khimiya I Ekologiya 11: 52-57.
- Bolotina OT (1987) Metodicheskoye rukovodstvo po gidrobiologicheskomu kontrolyu za rabotoy sooruzheniy biologicheskoy ochistki stochnykh vod: Minvodkhoz SSSR.– M.
- Ghanizadeh G, Sarrafpour R (2001) The effects of temperature and pH on settlability of activated sludge flocs. Iran. J. Pub. Health, 30: 139-142.
- Hreiz R, Latifi MA, Roche N (2015) Optimal design and operation of activated sludge processes: State-ofthe-art. Chem. Eng. J. 281: 900-920.
- Miller FP, Vandome AF, Mcbrewster J (2009) Water pollution: Bioindicator, sewage treatment, industrial wastewatertreatment, agricultural wastewater treatment, urbanrunoff, Clean Water Act, United States Environmental Protection Agency. Alphascript Publishing.

- Seviour RJ, Nielsen PH (2010) Microbial ecology of activated sludge. IWA Publishing.
- Shchegolkova NM, Krasnov GS, Belova AA, Dmitriev AA, Kharitonov SL, Klimina KM, Kudryavtseva AV (2016) Microbial community structure of activated sludge in treatment plants with different wastewater compositions. Front. Microbiol. 7: 90.
- Shitikov V, Rosenberg G, Zinchenko T (2003) Quantitative hydroecology: methods of system identification. Tolyatti: IEVB RAN: 463.
- Sládeček V, Sládečková A (1996) Atlas vodních organismů se zřetelem na vodárenství, povrchové vody a čistírny odpadních vod: Destruenti a producenti. Díl. 1: Česká Vědeckotechnická Vodohospodářská Společnost.
- Sládeček V, Sládečková A (1997) Atlas vodních organismů se zřetelem na vodárenství, povrchové vody a čistírny odpadních vod: Destruenti a producenti. Díl.

2: Česká Vědeckotechnická Vodohospodářská Společnost.

- Wanner J, Růžičková I, Krhůtková O, Přibyl M (2000) Activated sludge population dynamics and wastewater treatment plant design and operation. Wat. Sci. Tech. 41: 217-225.
- Zakirov R, Balymova Y, Sidorov O, Akhmadullina F (2013) Izucheniye vozmozhnosti ispol'zovaniya izbytochnogo aktivnogo ila v kachestve istochnika biogennykh elementov. Vestnik Kazanskogo Tekhnologicheskogo Universiteta 22: 219-221.
- Zhmur N (2003) Tekhnologicheskiye i biokhimicheskiye protsessy ochistki stochnykh vod na sooruzheniyakh s aerotenkami. Moscow: Akvaros, 512.
- Zhmur N (1997) Upravlenie protsessom i kontrol'rezul'tata ochistki stochnykh vod na sooruzheniyakh s aerotenkami: Moscow: Luch.