Integrated Efficacy of FMX101 4% Topical Minocycline Foam for the Treatment of Moderate-to-Severe Acne Vulgaris: Analyses of Efficacy in Clinically Relevant Subgroups of Patients

James Q. Del Rosso, DO1, Linda Stein Gold, MD2, Leon Kircik, MD3, Andrew Alexis, MD4, Seemal R. Desai, MD5,6, Vassilis Stakias, PharmD7, Iain Stuart, PhD7

¹JDR Dermatology Research/Thomas Dermatology, Las Vegas, NV; ²Henry Ford Health System, Detroit, MI; ³Icahn School of Medicine at Mount Sinai, New York, NY; ⁴Mount Sinai, New York, NY; ⁴Mount Sinai, New York, NY; ⁴Mount Sinai, New York, NY; ⁵Innovative Dermatology, Plano, TX; ôDepartment of Dermatology, The University of Texas Southwestern Medical Center, Dallas, TX; 7VYNE Therapeutics Inc., Bridgewater, NJ

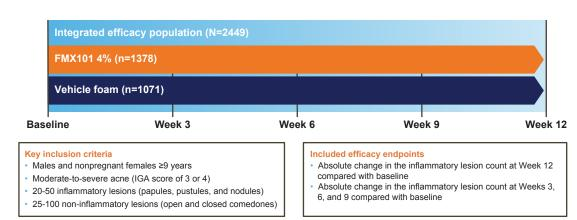
Introduction

- Acne vulgaris is a chronic, inflammatory skin disorder that affects most of the population at some point in their lifetime¹
- Oral minocycline and doxycycline are considered first-line therapy for the treatment of moderate-to-severe acne, but they are associated with potentially serious systemic side effects
- FMX101 4% is the first stable, topical foam formulation of minocycline and has been FDA-approved for the daily
- The efficacy of FMX101 4% in treating acne has previously been demonstrated in 3 double-blind, vehicle-controlled, 12-week, Phase 3 clinical trials (FX2014-04, FX2014-05, and FX2017-22)3-4
- Objective: To provide an integrated summary of efficacy of FMX101 4% versus vehicle foam for a pooled population of ~2500 subjects and for predefined subgroups of subjects that differ according to baseline disease severity, sex, age,

Methods

- The 3 pivotal Phase 3 studies (FX2014-04, N=466; FX2014-05, N=495; and FX2017-22, N=1488) were randomized double-blind comparisons of FMX101 4% to vehicle foam (Figure 1)
- Data for the change in inflammatory lesions from baseline at Weeks 3, 6, 9, and 12 were pooled for overall analysis and for analysis of predefined subgroups that were separated by baseline disease severity (moderate, IGA=3, or severe, IGA=4), sex (male or female), age group (9-17 or ≥18 years) and race (white or non-white)

Figure 1. Study design



Results

Baseline Demographics and Disease Characteristics

- Baseline demographics and disease characteristics were similar across treatment groups (Table 1)
- Overall, the majority of subjects were female (60.6%) and white (73.1%) with moderate baseline disease severity (85.0%)
- Similar proportions of the subjects were pediatric (9-17 years, 48.4%) or adult (≥18 years, 51.6%)

Table 1. Baseline demographics and disease characteristics

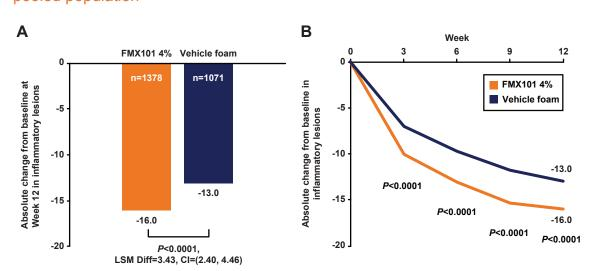
Variable	FMX101 4% (n=1378)	Vehicle foam (n=1071)	Overall (N=2449)
Age			
9 to 17 years, n (%)	670 (48.6)	515 (48.1)	1185 (48.4)
≥18 years, n (%)	708 (51.4)	556 (51.9)	1264 (51.6)
Sex, n (%)			
Male	553 (40.1)	411 (38.4)	964 (39.4)
Female	825 (59.9)	660 (61.6)	1485 (60.6)
Race, n (%)			
White	1006 (73.0)	784 (73.2)	1790 (73.1)
Non-white	372 (27.0)	287 (26.8)	659 (26.9)
Black or African American	283 (20.6)	213 (19.9)	496 (20.3)
Asian	54 (3.9)	46 (4.3)	100 (4.1)
American Indian or Alaska Native	1 (0.1)	3 (0.3)	4 (0.2)
Native Hawaiian or Other Pacific Islander	3 (0.2)	3 (0.3)	8 (0.3)
More than one race	30 (2.2)	19 (1.8)	49 (2.0)
Inflammatory lesion count, mean (SD)	31.2 (8.65)	31.1 (8.31)	31.2 (8.50)
IGA score, n (%)			
3 – Moderate	1171 (85.0)	911 (85.1)	2082 (85.0)
4 – Severe	207 (15.0)	160 (14.9)	367 (15.0)

IGA. Investigator's Global Assessment

Efficacy of FMX101 4% in the Pooled Population

- Overall, in the combined analysis of the 3 pivotal Phase 3 studies, FMX101 4% demonstrated statistically significant benefit compared with vehicle foam
- FMX101 4% demonstrated a significantly greater reduction from baseline in inflammatory lesions at Week 12 than
- Statistically significant advantages of FMX101 4% over vehicle foam were observed as early as Week 3, and were sustained throughout the treatment period (Figure 2B)

Figure 2. Absolute reduction from baseline in inflammatory lesions for the pooled population

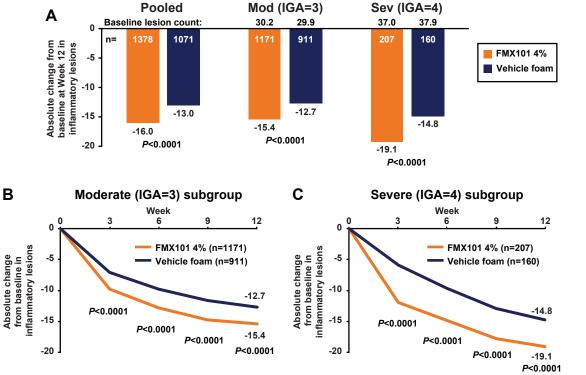


LSM Diff, least squares mean difference; CI, confidence interval; ITT population with multiple imputation; P values are based on LSM Diff from ANCOVA

Reduction in Inflammatory Lesions by Baseline Disease Severity

- FMX101 4% demonstrated a statistically significant advantage over vehicle foam at Week 12, irrespective of baseline disease
- In the FMX101 4% group, there was a significantly greater reduction in inflammatory lesions from baseline compared with vehicle as early as Week 3 that was maintained throughout treatment in both moderate (Figure 3B) and severe (Figure 3C) subgroups

Figure 3. Efficacy of FMX101 4% across baseline disease severities

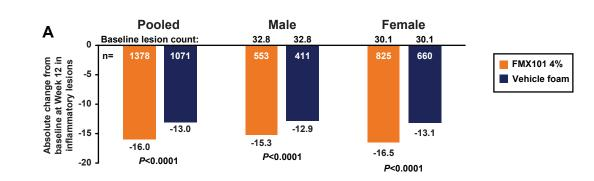


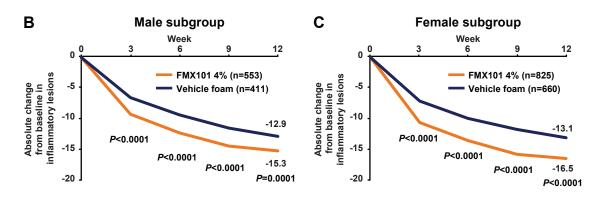
Mod, moderate; Sev, severe; ITT population with MI; P values are based on LSM Difference from ANCOVA.

Reduction in Inflammatory Lesions by Sex

- In both male and female subpopulations, FMX101 4% exhibited significantly greater reductions in inflammatory lesions at Week 12 compared with vehicle foam (Figure 4A)
- The time course of efficacy of FMX101 4% over vehicle foam was comparable between sexes, with statistically significant advantages of FMX101 4% over vehicle observed at Week 3 and maintained throughout study treatment (Figure 4B-C)

Figure 4. Reduction in inflammatory lesions for sex subgroups



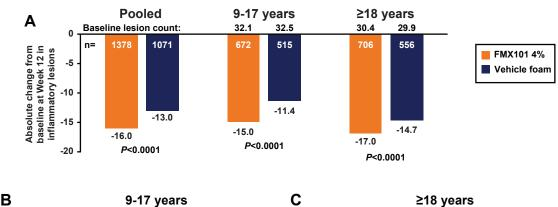


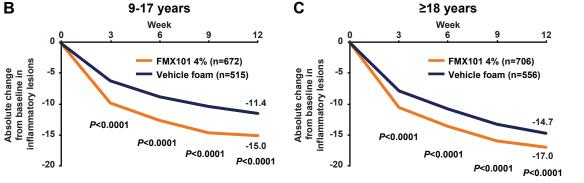
ITT population with MI; P values are based on LSM Difference from ANCOVA.

Reduction in Inflammatory Lesions by Age

- FMX101 4% exhibited significantly greater reductions in inflammatory lesions at Week 12 compared with vehicle foam regardless of age subgroup (Figure 5A)
- The time course of efficacy of FMX101 4% over vehicle foam was comparable between pediatric (<18 years old) vs adults (≥18 years old), with statistically significant advantages of FMX101 4% over vehicle observed at Week 3 and maintained throughout study treatment (Figure 5B-C)

Figure 5. Reduction in inflammatory lesions for age subgroups



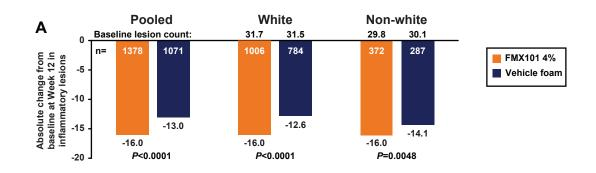


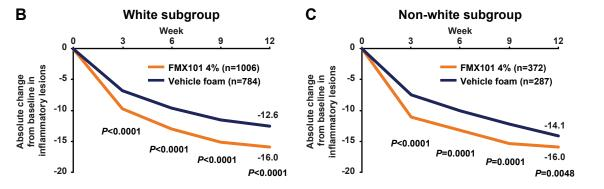
ITT population with MI; P values are based on LSM Difference from ANCOVA.

Reduction in Inflammatory Lesions by Race

- In both white and non-white subjects, FMX101 4% exhibited significantly greater reductions in inflammatory lesions at Week 12 compared with vehicle foam (Figure 6A)
- Statistically significant advantages of FMX101 4% over vehicle foam were observed as early as Week 3, and were sustained throughout the treatment period for both white (Figure 6B) and non-white (Figure 6C) subgroups

Figure 6. Reduction in inflammatory lesions for race subgroups





ITT population with MI: P values are based on LSM Difference from ANCOVA

Summarv

- FMX101 4% demonstrated efficacy over vehicle foam in treating moderate-to-severe acne vulgaris in a pooled population of ~2500 subjects from 3 Phase 3 studies
- Overall, the FMX101 4% group exhibited a significantly greater reduction in inflammatory lesions from baseline at Week 12 compared with the vehicle group
- Efficacy of FMX101 4% over vehicle foam was observed as early as Week 3, and continued throughout the 12-week
- Analyses were performed on the integrated data set to characterize the efficacy of FMX101 4% in treating acne in predefined subgroups of subjects
- Consistent with results from the pooled population, FMX101 4% resulted in significantly greater reductions in inflammatory lesions at all assessed timepoints in subgroups of subjects that were separated by baseline disease severity, sex, age, and race

Conclusions

- FMX101 4% demonstrated statistically significant differences compared with vehicle in the reduction of inflammatory lesions from baseline at Weeks 3, 6, 9, and 12 in a pooled population of 3 Phase 3 studies, as well as in predefined subgroups of subjects
- These data suggest that FMX101 4% appears to be effective for the treatment of acne in a wide variety of patients, whether male or female, adult or pediatric, white or non-white, and with moderate or severe disease at baseline

Disclosures/Acknowledgment

Promius, Sanofi/Regeneron, SkinFix, and SunPharma; he has received research support from Aclaris, Almirall, Athenex, Botanix, Celgene, Cutanea, Dermira Galderma, Genentech, LEO Pharma, Menlo, Novan, Ortho, Promius, Regeneron, SunPharma, and Thync; he receives honoraria from Aclaris, Celgene, Galderma, Genentech, LEO Pharma, Novartis, Ortho, Pfizer, Promius, Sanofi/Regeneron, and SunPharma; and he participates in speakers bureaus for nonoraria from Aclaris, Celgene, Galderma, Genentech, LEO Pharma, Novartis, Örtho, Pfizer, Promius, Sanofi/Regeneron, and SunPharm. Dr. Stein Gold is an advisor and investigator for Foamix Pharmaceuticals Inc, Galderma, LEO Pharma, Novartis, and Valeant and is an investigator for Janssen, AbbVie, and Solgel. Dr. Kircik is an investigator and consultant for Foamix Pharmaceuticals. Dr. Alexis is a consultant for Beiersdorf, Bausch Health, Bristol Myers-Squibl Celgene, Dermavent, Foamix, Galderma, LEO Pharma, L'Oreal, Menlo, Novartis, Pfizer, Sanofi-Regeneron, Scientis, UCB, Unilever, and Valeant; he reports grants and/or research support from Almirall, Bristol Myers-Squibb, Cara Therapeutics, Celgene, Galderma, LEO Pharma, Menlo, Novartis, and Valeant Bausch Health). Dr. Desal is an investigator for Dermavant, AbbVie, Novan, and Symbio and a consultant for Pfizer, Foamix, Galderma, Scientis, Derr and Verrica. Drs. Stakias and Stuart are employees and stockholders at VYNE Therapeutics Inc.

Editorial support was provided by Scient Healthcare Communications

References

- 1. Thiboutot DM, Dreno B, Abanmi A, et al. Practical management of acne for clinicians: 3. Gold LS, Dhawan S, Weiss J, et al. A novel topical minocycline foam for the treatment an international consensus from the Global Alliance to Improve Outcomes in Acne. J Am Acad Dermatol. 2018;78(2S1):S1-S23.
 - of moderate-to-severe acne vulgaris: results of 2 randomized, double-blind, phase 3 studies. J Am Acad Dermatol. 2019; 80(1):168-177.
- 2. Zaenglein AL, Pathy AL, Schlosser BJ, et al. Guidelines of care for the management 4. Raoof TJ, Hooper D, Moore A, et al. Efficacy and safety of a novel topical minocycline of acne vulgaris. J Am Acad Dermatol. 2016;74(5)945-973.
- foam for the treatment of moderate-to-severe acne vulgaris: a phase 3 study. J Am Acad Dermatol. 2020;82(4):832-837.

This study was funded by Foamix Pharmaceuticals Ltd, a wholly owned subsidiary of VYNE Therapeutics Inc.