Tazarotene 0.045% Lotion for Truncal Acne: Efficacy, Safety, and Spreadability

Leon H Kircik, MD¹⁻³; Zoe D Draelos, MD⁴; Eric Guenin, PharmD, PhD, MPH⁵

1 Icahn School of Medicine at Mount Sinai, New York, NY; 2 Indiana University Medical Center, Indianapolis, IN; 3 Physicians Skin Care, PLLC, Louisville, KY; 4 Dermatology Consulting Services, PLLC, High Point, NC; 5 Ortho Dermatologics, Bridgewater, NJ* *Ortho Dermatologics is a division of Bausch Health US, LLC

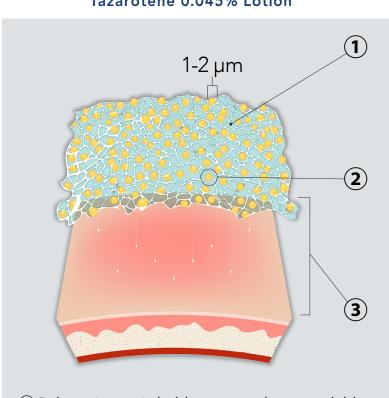
SYNOPSIS

- Truncal acne (occurring on the chest and back) is common among patients with facial acne, 1-3 though its pathophysiology may be somewhat different^{4,5}
- As there are no specific guidelines for the treatment of truncal acne, facial acne treatment guidelines are often the basis for its management³
- Successful treatment of truncal acne is complicated by the involvement of a large body surface area that is typically covered in clothing³
- Topical vehicles that provide ease of spreadability, rapid cutaneous penetration/effective drug delivery, and lack of residue are highly desirable for truncal acne treatment¹
- A lower-dose tazarotene 0.045% lotion formulation (Arazlo®: Ortho Dermatologics) was developed utilizing polymeric emulsion technology (Figure 1)⁶
- This highly spreadable lotion formulation was developed to allow for more efficient delivery of tazarotene into dermal layers
- In phase 1 studies, this lotion demonstrated low irritation/contact dermatitis potential and no allergic sensitization⁷

OBJECTIVES

- Study 1: to summarize the efficacy, safety, and tolerability of tazarotene 0.045% lotion in the treatment of truncal acne
- Study 2: to evaluate the spreadability of tazarotene 0.045% lotion and trifarotene 0.005% cream on the trunk

FIGURE 1. Polymeric Emulsion Technology for Tazarotene 0.045% Lotion



- 1 Polymeric matrix holds water and water-soluble hydrating agents within a 3-D mesh
- 2 Droplets of tazarotene and oil-soluble moisturizing agents held apart by the 3-D mesh
- 3 3-D mesh allows for uniform distribution of tazarotene and moisturizing agents

STUDY 1: EFFICACY, SAFETY, AND TOLERABILITY IN TRUNCAL ACNE **Tazarotene 0.045% Lotion**

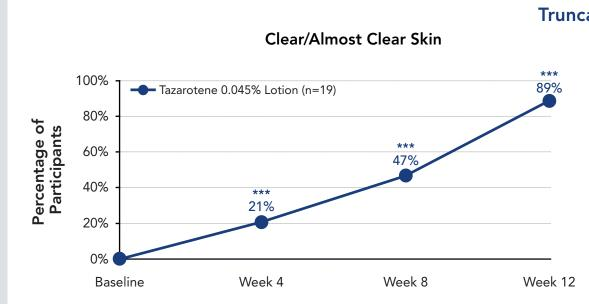
Study 1 Design

- Participants aged ≥12 years
- Moderate truncal acne (Investigator's Global Assessment score = 3)
- Once-daily treatment with tazarotene 0.045% lotion for 12 weeks



Demographics

- Age (mean): 24.1 years • Sex: 52.6% female
- Race: 52.6% White, 36.8% Black, 10.5% Biracial



*P<0.05; **P<0.01; ***P<0.001 vs baseline. IL, inflammatory lesions; LS, least squares; NIL, noninflammatory lesions.

Most

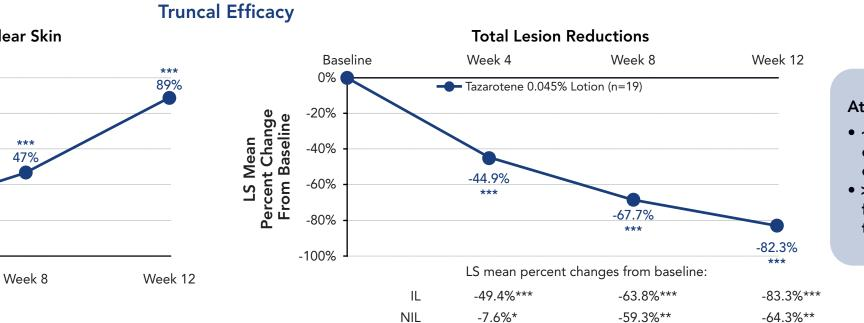
had no

issues

participants

tolerability

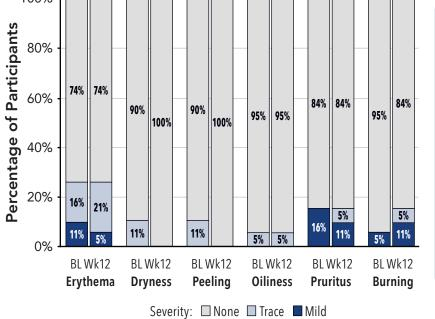
There were



At Week 12:

- ~90% achieved clear or almost clear skin
- >80% reductions from baseline in total lesion counts

Cutaneous Tolerability and Safety



no significant changes from baseline to week 12 in any tolerability assessment

BL, baseline. There were no adverse events related to tazarotene treatment in this study.

Patient Preference Questionnaire Ranked Preference for Past Skin Medicines Ratings of Tazarotene 0.045% Lotion Percentage of participants rating the lotion as "good" or "excellent" compared to other medicines Large Surface Lotion 88% Area Application Continue Daily 83% Cream Activities Ointment 80% Easy to Use Soft Skin Gel 75% Lotion Spray 64% Disappears Percentage of Participants 40 60 80 Percentage of Participants Product Rank: 5=Liked Least 4 3 2 1=Liked Best

Not all participants responded to all items on the questionnaire; percentages for each item are based upon the number of participants who responded to that item

100

 Overall, participants preferred lotions over other types of topical treatments

 Most participants (64-88%) rated attributes of tazarotene 0.045% lotion as "good" or "excellent" in comparison to other medications

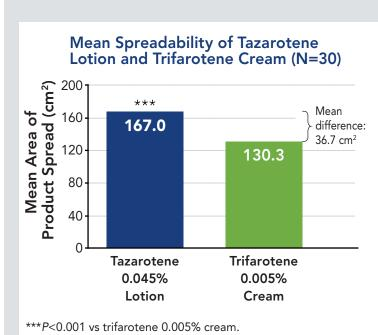
STUDY 2: SPREADABILITY

Tazarotene 0.045% Lotion vs Trifarotene 0.005% Cream8



Study 2 Design

- Double-blind split-body study of 30 healthy adults (18–59 years)
- Each product (0.1 mL) was applied to a 10 cm wide area on one side of participants' backs and moved down the back until it would no longer spread; area of spread was then determined



Participant example

Trifarotene 0.005% Cream

 On average, skin coverage with tazarotene 0.045% lotion was ~30% greater than with trifarotene 0.005% cream

CONCLUSIONS

- Tazarotene 0.045% lotion utilizes polymeric emulsion technology to enhance hydration. moisturization, and skin barrier function
- Tazarotene 0.045% lotion led to significant reductions in truncal acne severity and lesion counts; ~90% of participants achieved clear or almost clear skin with 12 weeks of once-daily use and most participants had no tolerability issues
- This easy-to-apply tazarotene lotion has sensory and aesthetic properties preferred by patients⁶ and resulted in ~30% greater skin coverage compared with trifarotene cream
- Less product needed to cover the same skin area equals more applications per unit volume

REFERENCES

- 1. Del Rosso JQ. Cutis. 2006;77:285-289.
- 2. Dréno B, et al. JEADV. 2015;29(6):1096-1106.
- 3. Poli F, et al. JEADV. 2020;34(10):2241-2246.
- 4. Short RW, et al. Pediatr Dermatol. 25(1):126-128.

- 5. Kim BR, et al. Dermatol. 231:87-93.
- 6. Tanghetti EA, et al. J Dermatol Treat. 2019;Sept 26:1–8.
- 7. Kircik LH, et al. J Dermatol Treat. 2121; Aug 30:1–9.
- 8. Draelos ZD, et al. J Drugs Dermatol. 2021;21(3):250-257.

AUTHOR DISCLOSURES

Leon H Kircik has acted as an investigator, advisor, speaker, and consultant for Ortho Dermatologics. Zoe D Draelos received funding from Ortho Dermatologics to conduct the research presented here. Eric Guenin is an employee of Ortho Dermatologics and may hold stock and/or stock options in its parent company.