# Deucravacitinib, an oral, selective, allosteric tyrosine kinase 2 inhibitor, in moderate to severe plaque psoriasis: efficacy by baseline body surface area (BSA) involvement and baseline Psoriasis Area and Severity Index (PASI)

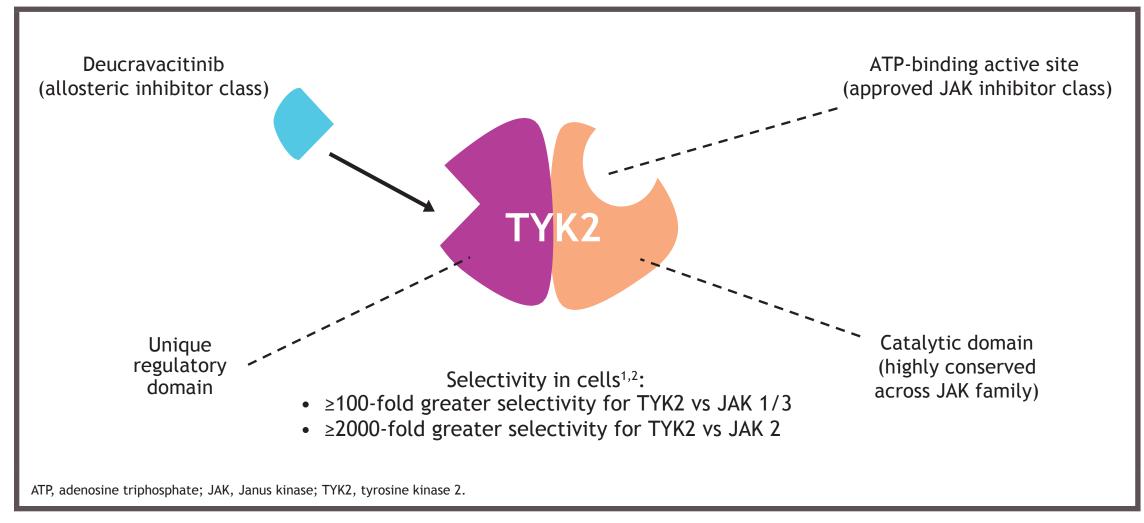
April W Armstrong, Mark Lebwohl, Jerry Bagel, Todd Schlesinger, Subhashis Banerjee, Renata M Kisa, Thomas Scharnitz, Kim Hoyt, Bruce Strober

¹University of Southern California, Los Angeles, CA, USA; ¹Icahn School of Medicine at Mount Sinai, New York, NY, USA; ¹Icahn School of Medicine at Mount Sinai, NY, USA; ¹Icahn School of Medicine at Mount Sinai, NY, USA; ¹Icahn School of Medicine at Mount Sinai, NY, USA; ¹Icahn School of Medicine at Mount Sinai, NY, USA; ¹Icahn School of Medicine at Mount Sinai, NY, USA; ¹Icahn School of Medicine at Mount Sinai, NY, USA; ¹Icahn School of Medicine at Mount Sinai, NY, USA; ¹Icahn School of Medicine at Mount Sinai, NY, USA; ¹Icahn School of Medicine at Mount Sinai, NY, USA; ¹Icahn School of Medicine at Mount Sinai, NY, USA; ¹Icahn School School of Medicine, New Haven, and Central Connecticut Dermatology Research, Cromwell, CT, USA

## Introduction

- Tyrosine kinase 2 (TYK2) is an intracellular enzyme that mediates signaling of cytokines (interleukin-23 and Type I interferons) involved in psoriasis pathogenesis (Figure 1)<sup>1,2</sup>
- Deucravacitinib. an oral, selective, allosteric TYK2 inhibitor, is approved in the US and other countries for the treatment of adults with moderate-to-severe plaque psoriasis who are candidates for systemic therapy or phototherapy<sup>3</sup>

Figure 1. Mechanism of action of deucravacitinib



- In 2 pivotal, multinational phase 3 trials, POETYK PSO-1 (NCT03624127) and PSO-2 (NCT03611751), in patients with moderate to severe plaque psoriasis, deucravacitinib treatment was associated with:
- Significantly greater response rates for ≥75% reduction from baseline in Psoriasis Area and Severity Index (PASI 75) and static Physician's Global Assessment score of 0 (clear) or 1 (almost clear) with a ≥2-point improvement from baseline (sPGA 0/1) at Week 16 vs placebo and apremilast<sup>4,5</sup>
- Maintenance of clinical efficacy was seen through Week 52 with continuous deucravacitinib treatment<sup>6</sup>

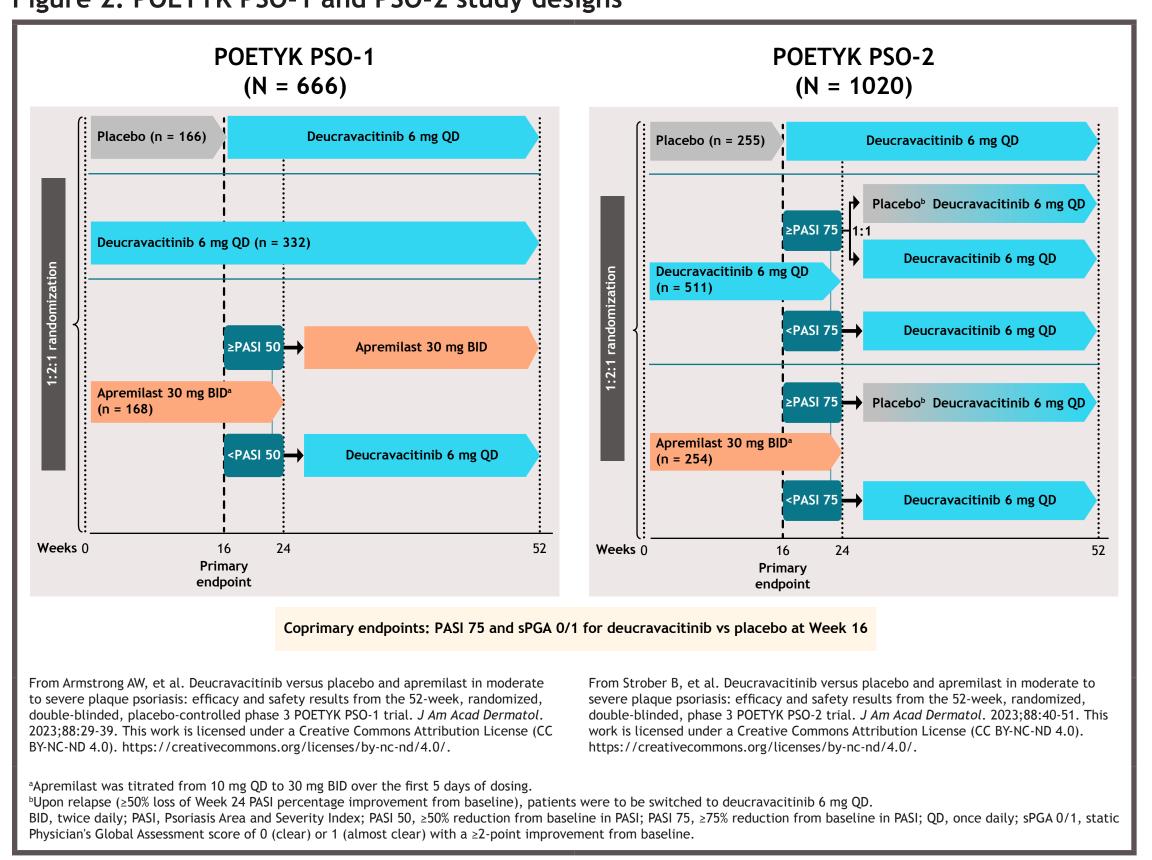
# Objective

• To examine the efficacy of deucravacitinib in patients with moderate to severe plaque psoriasis based on baseline body surface area (BSA) involvement and PASI score

# Methods

- Adult patients with moderate to severe plaque psoriasis (PASI ≥12, sPGA ≥3, BSA involvement ≥10%) were randomized 1:2:1 to placebo, oral deucravacitinib 6 mg once daily, or apremilast 30 mg twice daily (Figure 2)
- Blinded treatment switches occurred at Week 16 and Week 24
- Patients randomized to placebo crossed over to deucravacitinib at Week 16
- Patients randomized to apremilast who failed to meet trial-specific efficacy thresholds (≥50%) reduction from baseline in PASI [PASI 50] in POETYK PSO-1; PASI 75 in POETYK PSO-2) switched to deucravacitinib at Week 24

Figure 2. POETYK PSO-1 and PSO-2 study designs



- Pooled POETYK PSO-1 and PSO-2: all patients treated with deucravacitinib or apremilast through Week 24 and patients treated with placebo through Week 16
- Continuous deucravacitinib treatment from baseline: patients in the POETYK PSO-1 trial who received continuous deucravacitinib from Day 1 through Week 52
- Placebo crossovers: patients in the POETYK PSO-1 trial who crossed over to deucravacitinib treatment at Week 16 through Week 52
- Efficacy was assessed using the achievement of PASI 75 and sPGA 0/1 in the following subgroups using nonresponder imputation (NRI):
- Baseline BSA involvement: 10%-<15%, 15%-<20%, 20%-<30%, ≥30%</li> Baseline PASI score: 12-<15, ≥15</li>
- Analyses were descriptive; no statistical analyses were performed

## Results

#### Baseline demographics

• Baseline patient demographics were largely comparable across treatment groups and BSA/PASI subgroups in the pooled populations of both trials (Table 1) and in the POETYK PSO-1 population alone (Table 2)

Table 1. Baseline demographics by baseline BSA involvement and PASI score in the pooled POETYK PSO-1 and PSO-2 population

	Baseline BSA involvement											Baseline PASI score						
	10%-<15%			15%-<20%			20%-<30%			≥30%			12-<15			≥15		
Parameters	Placebo (n = 105)	Deucravacitinib (n = 194)	Apremilast (n = 92)	Placebo (n = 104)	Deucravacitinib (n = 183)	Apremilast (n = 84)	Placebo (n = 92)	Deucravacitinib (n = 198)	Apremilast (n = 101)	Placebo (n = 120)	Deucravacitinib (n = 268)	Apremilast (n = 145)	Placebo (n = 110)	Deucravacitinib (n = 183)	Apremilast (n = 94)	Placebo (n = 310)	Deucravacitinib (n = 660)	Apremilast (n = 328)
Age, mean (SD), y	48.4 (13.8)	46.9 (14.4)	47.0 (12.0)	47.2 (14.5)	47.2 (12.8)	45.5 (12.3)	48.7 (14.0)	45.6 (13.5)	45.2 (13.0)	46.2 (12.8)	46.4 (13.4)	45.5 (13.6)	47.3 (14.4)	47.2 (13.1)	44.9 (12.0)	47.7 (13.5)	46.3 (13.6)	46.0 (13.1)
Weight, mean (SD), kg	88.5 (19.8)	88.7 (22.9)	88.9 (19.1)	89.2 (20.9)	91.1 (22.1)	88.5 (17.7)	92.9 (20.7)	91.9 (22.2)	89.0 (21.7)	91.8 (22.6)	90.5 (20.9)	95.4 (25.3)	91.8 (19.9)	87.0 (21.9)	90.1 (21.4)	90.2 (21.5)	91.5 (21.8)	91.4 (22.1)
BMI, mean (SD), kg/m²	29.7 (6.4)	30.1 (7.0)	30.1 (6.3)	30.1 (6.1)	30.4 (7.2)	30.1 (5.9)	31.3 (6.7)	31.1 (6.9)	30.1 (6.9)	30.3 (7.5)	30.4 (6.6)	32.1 (8.1)	30.5 (6.4)	29.7 (7.3)	30.9 (6.9)	30.3 (6.9)	30.8 (6.7)	30.8 (7.1)
Female, n (%)	38 (36.2)	72 (37.1)	40 (43.5)	34 (32.7)	59 (32.2)	32 (38.1)	30 (32.6)	72 (36.4)	34 (33.7)	25 (20.8)	74 (27.6)	49 (33.8)	34 (30.9)	69 (37.7)	43 (45.7)	93 (30.0)	208 (31.5)	112 (34.1)
Race, n (%)																		
White	87 (82.9)	173 (89.2)	80 (87.0)	92 (88.5)	164 (89.6)	75 (89.3)	82 (89.1)	165 (83.3)	86 (85.1)	99 (82.5)	239 (89.2)	127 (87.6)	97 (88.2)	161 (88.0)	78 (83.0)	263 (84.8)	580 (87.9)	290 (88.4)
Asian	10 (9.5)	17 (8.8)	11 (12.0)	8 (7.7)	15 (8.2)	4 (4.8)	6 (6.5)	26 (13.1)	12 (11.9)	18 (15.0)	25 (9.3)	13 (9.0)	8 (7.3)	19 (10.4)	15 (16.0)	33 (10.6)	64 (9.7)	25 (7.6)
Other	8 (7.6)	4 (2.1)	1 (1.1)	4 (3.8)	4 (2.2)	5 (6.0)	4 (4.3)	7 (3.5)	3 (3.0)	3 (2.5)	4 (1.5)	5 (3.4)	5 (4.5)	3 (1.6)	1 (1.1)	14 (4.5)	16 (2.4)	13 (4.0)

BMI, body mass index; BSA, body surface area; PASI, Psoriasis Area and Severity Index; SD, standard deviation.

Table 2. Baseline demographics by baseline BSA involvement and PASI score in the POETYK PSO-1 population

				Baseline PASI score								
	10%-	<15%	15%-<20%		20%-<30%		≥30%		12-<15		≥15	
Parameters	Placebo- Deucravacitinib (n = 36)	Deucravacitinib (n = 61)	Placebo- Deucravacitinib (n = 36)	Deucravacitinib (n = 73)	Placebo- Deucravacitinib (n = 20)	Deucravacitinib (n = 70)	Placebo- Deucravacitinib (n = 48)	Deucravacitinib (n = 98)	Placebo- Deucravacitinib (n = 40)	Deucravacitinib (n = 64)	Placebo- Deucravacitinib (n = 100)	Deucravacitinib (n = 238)
Age, mean (SD), y	48.0 (14.0)	46.6 (15.1)	51.3 (14.5)	47.6 (13.9)	50.2 (16.3)	43 (13.6)	43.5 (11.9)	46.8 (13.0)	46.3 (14.6)	46.7 (13.4)	48.2 (13.9)	45.9 (14.0)
Weight, mean (SD), kg	89.9 (19.5)	88.2 (22.3)	89.2 (22.4)	88.5 (23.0)	88.8 (22.3)	85.8 (22.4)	86.7 (24.9)	86.9 (20.9)	91.9 (20.5)	84.3 (20.6)	87.1 (23.0)	88.1 (22.3)
BMI, mean (SD), kg/m²	30.1 (6.2)	30.0 (7.1)	30.4 (6.6)	30.1 (8.1)	30.6 (7.8)	29.5 (7.5)	29.2 (8.1)	29.3 (6.0)	30.2 (6.4)	29.3 (8.0)	29.8 (7.5)	29.8 (6.8)
Female, n (%)	12 (33.3)	25 (41.0)	11 (30.6)	24 (32.9)	11 (55.0)	24 (34.3)	12 (25.0)	24 (24.5)	12 (30.0)	27 (42.2)	34 (34.0)	70 (29.4)
Race, n (%)												
White	31 (86.1)	52 (85.2)	28 (77.8)	61 (83.6)	16 (80.0)	50 (71.4)	33 (68.8)	79 (80.6)	34 (85.0)	52 (81.3)	74 (74.0)	190 (79.8)
Asian	5 (13.9)	8 (13.1)	6 (16.7)	11 (15.1)	4 (20.0)	18 (25.7)	14 (29.2)	18 (18.4)	5 (12.5)	12 (18.8)	24 (24.0)	43 (18.1)
Other	0	1 (1.6)	2 (5.6)	1 (1.4)	0	2 (2.9)	1 (2.1)	1 (1.0)	1 (2.5)	0	2 (2.0)	5 (2.1)

BMI, body mass index: BSA, body surface area: PASI, Psoriasis Area and Severity Index: SD, standard deviation

#### Efficacy: Pooled POETYK PSO-1/PSO-2 population

- PASI 75 and sPGA 0/1 response rates were similar across baseline BSA involvement and PASI score subgroups, regardless of treatment type (Figures 3-6)
- Patients treated with deucravacitinib achieved numerically higher PASI 75 and sPGA 0/1 vs patients treated with placebo or apremilast at Week 16 and vs apremilast at Week 24, regardless of baseline BSA involvement or PASI score

Figure 3. PASI 75 response rates at Weeks 16 and 24 by baseline BSA involvement in the pooled POETYK PSO-1 and PSO-2 population (NRI)

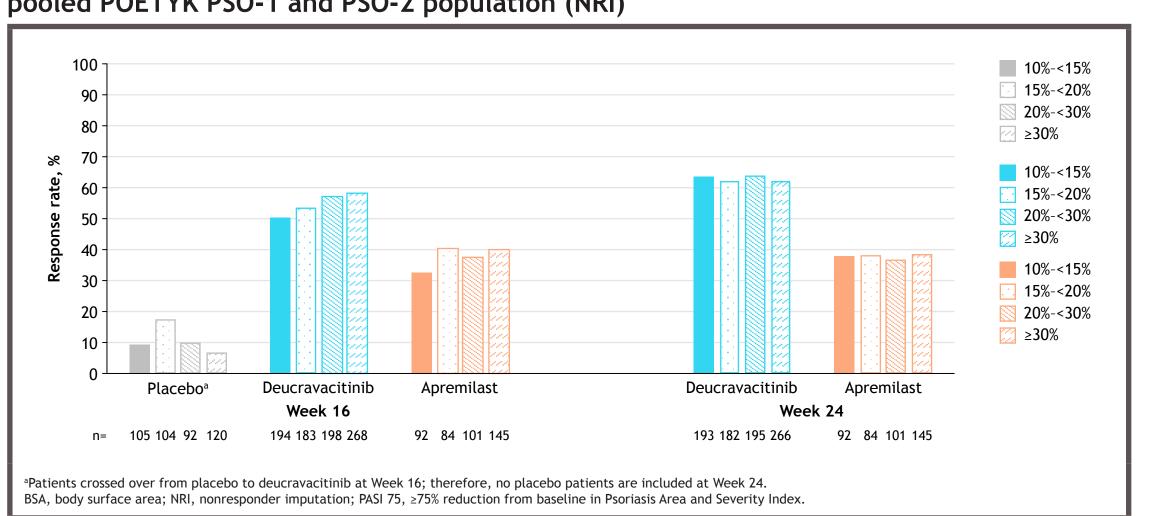


Figure 4. PASI 75 response rates at Weeks 16 and 24 by baseline PASI score in the pooled POETYK PSO-1 and PSO-2 population (NRI)

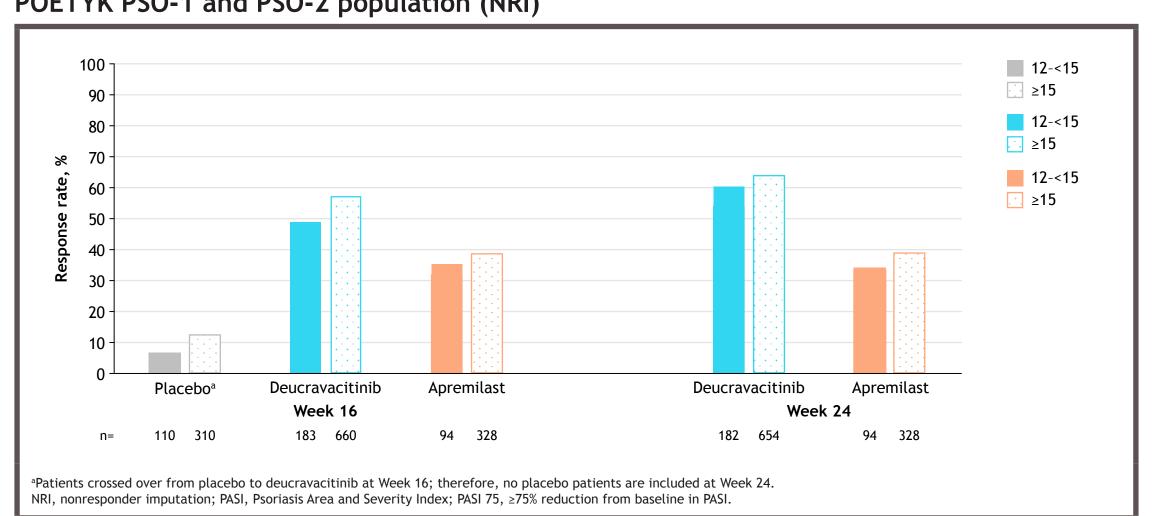


Figure 5. sPGA 0/1 response rates at Weeks 16 and 24 by baseline BSA involvement in the pooled POETYK PSO-1 and PSO-2 population (NRI)

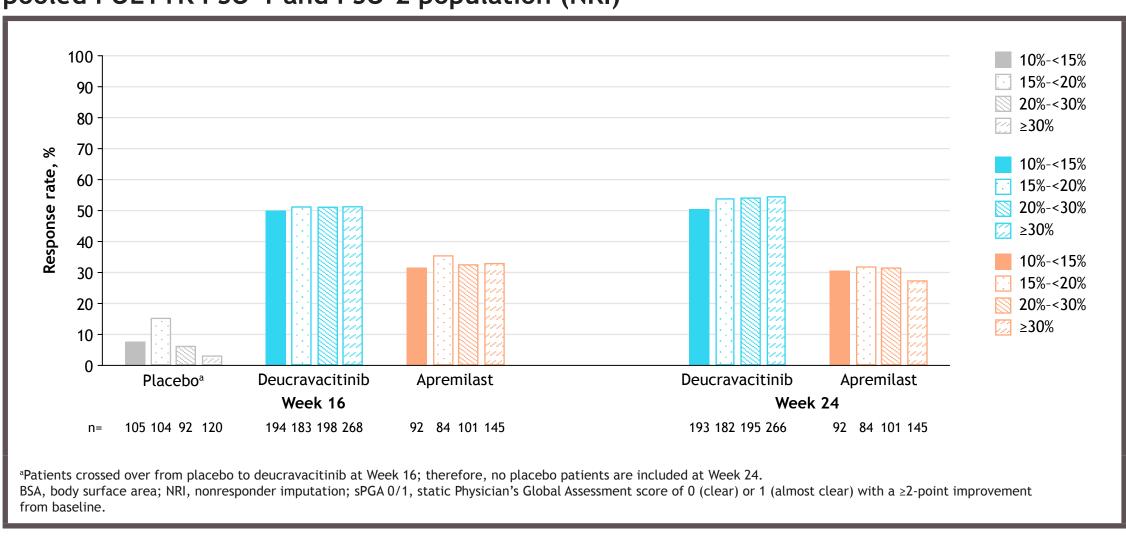
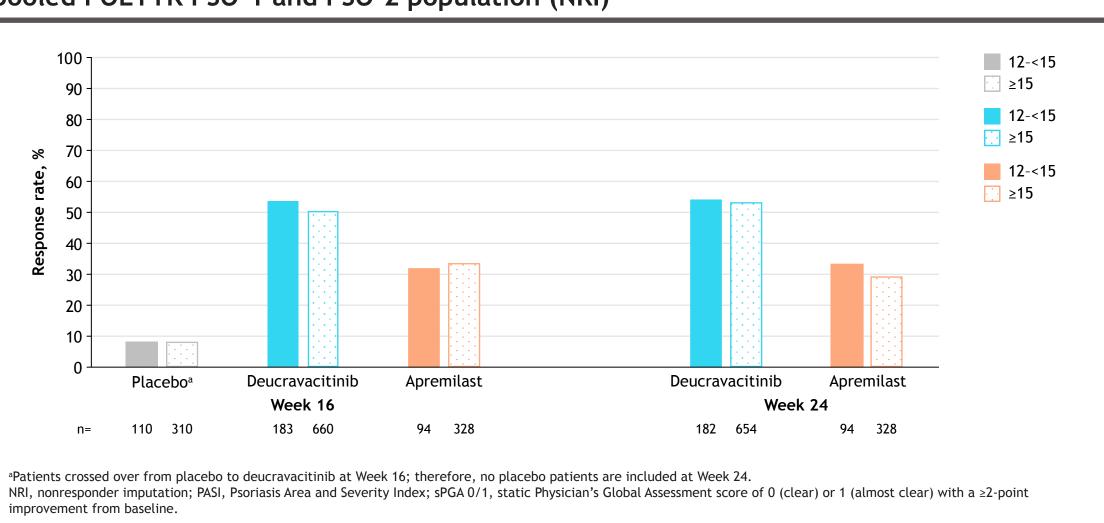


Figure 6. sPGA 0/1 response rates at Weeks 16 and 24 by baseline PASI score in the pooled POETYK PSO-1 and PSO-2 population (NRI)



#### Efficacy: POETYK PSO-1 population

- PASI 75 and sPGA 0/1 response rates were similar across baseline BSA involvement and PASI score subgroups at Weeks 16, 24, and 52 in patients treated with continuous deucravacitinib from Day 1 (Figures 7-10)
- By Week 52, patients who crossed over from placebo to deucravacitinib at Week 16 achieved results similar to patients treated continuously with deucravacitinib from Day 1, regardless of baseline BSA involvement or PASI score subgroup

Figure 7. PASI 75 response rates at Weeks 16, 24, and 52 with continuous treatment from Day 1 by baseline BSA involvement in POETYK PSO-1 (NRI)

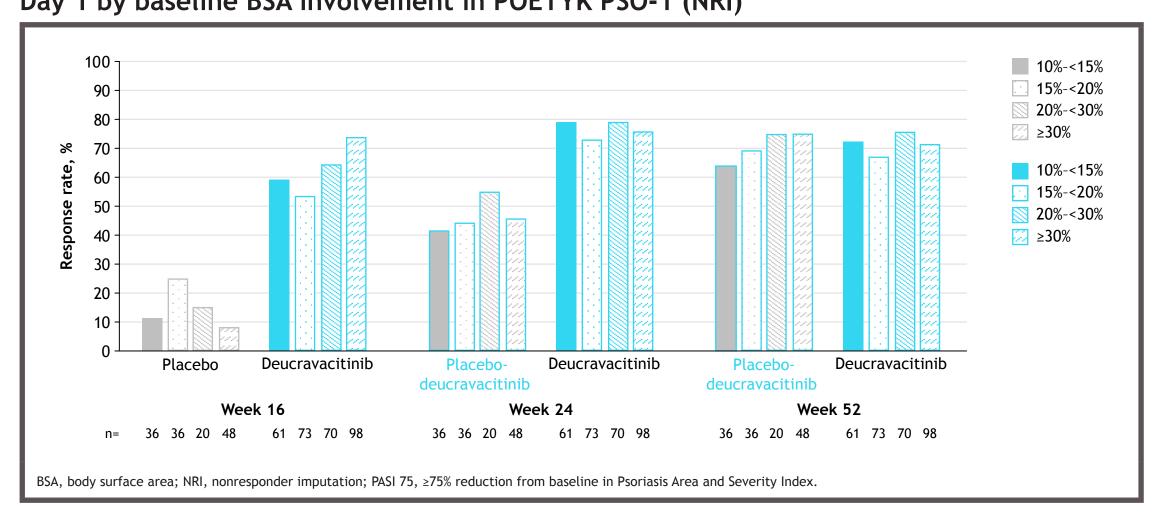


Figure 8. PASI 75 response rates at Weeks 16, 24, and 52 with continuous treatment from Day 1 by baseline PASI score in POETYK PSO-1 (NRI)

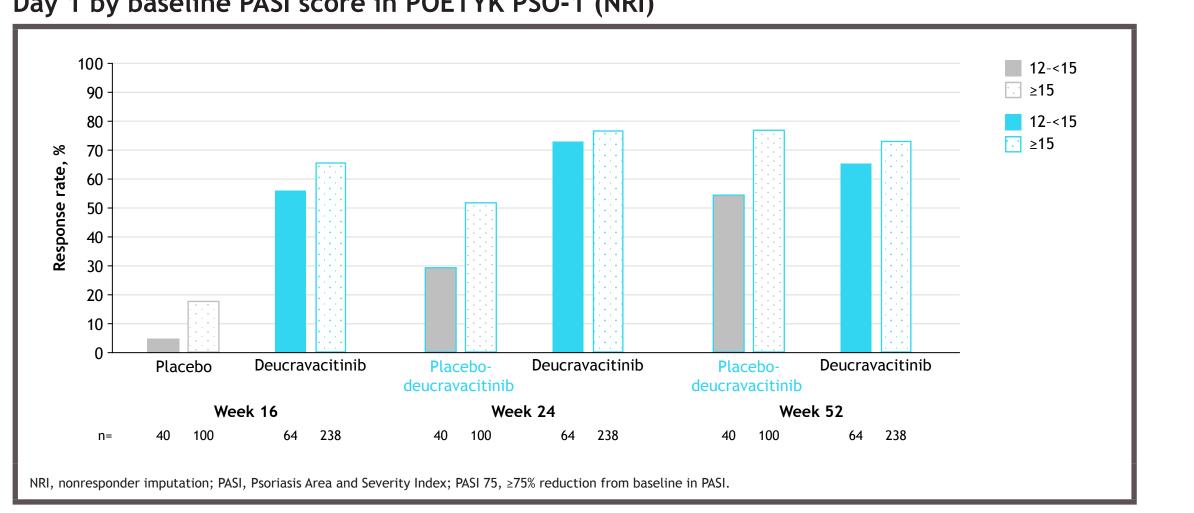


Figure 9. sPGA 0/1 response rates at Weeks 16, 24, and 52 with continuous treatment from Day 1 by baseline BSA involvement in POETYK PSO-1 (NRI)

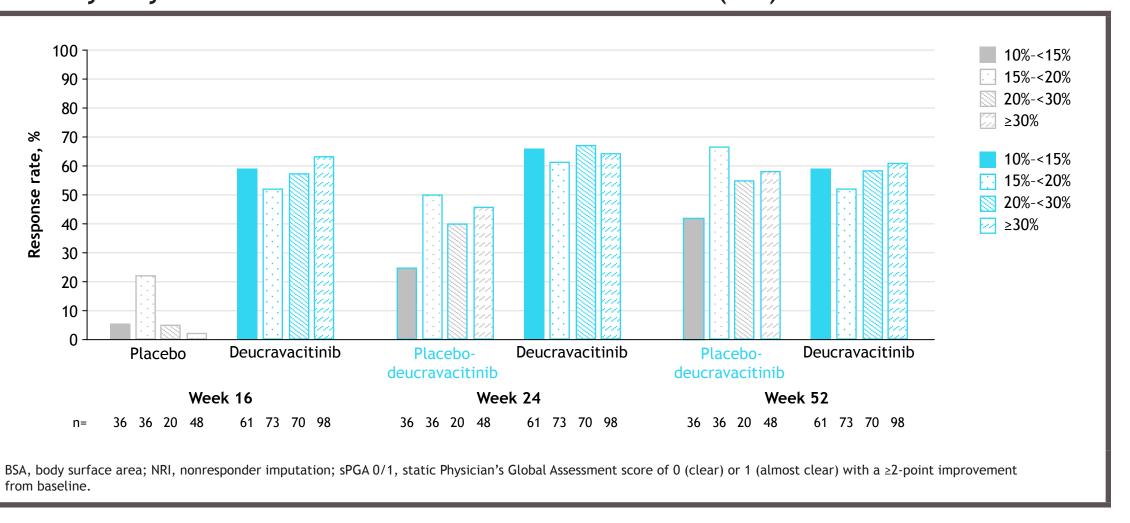
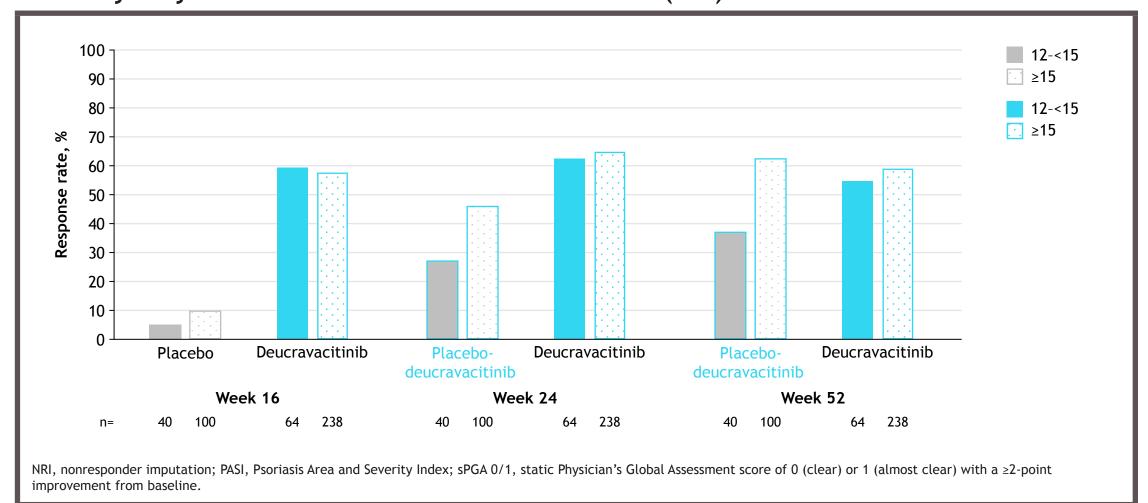


Figure 10. sPGA 0/1 response rates at Weeks 16, 24, and 52 with continuous treatment from Day 1 by baseline PASI score in POETYK PSO-1 (NRI)



# Conclusions

- Deucravacitinib improved PASI 75 and sPGA 0/1 responses to a similar extent regardless of baseline BSA involvement or PASI score
- Improved efficacy responses were seen by Week 16 with deucravacitinib treatment vs placebo or apremilast
- Responses with deucravacitinib were overall numerically higher at Week 24 vs Week 16
- Responses were maintained through Week 52 in patients receiving continuous deucravacitinib from Day 1 and improved in patients receiving placebo who crossed over to deucravacitinib at Week 16

1. Burke JR, et al. Sci Transl Med. 2019;11:eaaw1736. 2. Wrobleski ST et al. J Med Chem. 2019;62:8973-8995. 3. SOTYKTU™ (deucravacitinib) [package insert]. Princeton, NJ: Bristol-Myers Squibb Company; September 2022. 4. Armstrong AW, et al. J Am Acad Dermatol. 2023;88:29-39 5. Strober B, et al. J Am Acad Dermatol. 2023;88:40-51. 6. Warren RB, et al. Presented at the EADV 30th Congress; September 29-October 2,

### **Acknowledgments**

• This study was sponsored by Bristol Myers Squibb

 Writing and editorial assistance was provided by Nick Cianciola, PhD, CMPP, of Peloton Advantage, LLC, an OPEN Health company, Parsippany, NJ, USA, funded by Bristol Myers Squibb

#### **Disclosures**

- AWA: Grants and personal fees: AbbVie, Bristol Myers Squibb, Eli Lilly, Janssen, Leo Pharma, and Novartis; Personal fees: Boehringer Ingelheim/Parexel, Celgene, Dermayant, Genentech, GlaxoSmithKline, Menlo Therapeutics, Merck, Modernizing Medicine, Ortho Dermatologics, Pfizer, Regeneron, Sanofi Genzyme, Science 37, Sun Pharma, and Valeant; Grants: Dermira, Kyowa Hakko Kirin, and UCB. outside the submitted work
- ML: Research funds on behalf of Mount Sinai: AbbVie, Amgen, Arcutis, Avotres, Boehringer Ingelheim, Dermavant, Eli Lilly, Incyte, Janssen, Ortho Dermatologics, Regeneron, and UCB; Consultant: Aditum Bio, Almirall, AltruBio, AnaptysBio, Arcutis, Arena, Aristea, Arrive Technologies, Avotres, BiomX, Boehringer Ingelheim, Brickell Biotech, Bristol Myers Squibb, Cara Therapeutics, Castle Biosciences, CorEvitas' (Corrona) Psoriasis Registry, Dermavant, Dr Reddy's Laboratories, Evelo Biosciences, Evommune, Forte Biosciences, Helsinn Therapeutics, Hexima, Leo Pharma, Meiji Seika Pharma, Mindera, Pfizer, Seanergy, and Verrica
- JB: Research funds payable to the Psoriasis Treatment Center of New Jersey: AbbVie, Amgen, Arcutis, Boehringer Ingelheim, Bristol Myers Squibb, Celgene, CorEvitas' (Corrona) Psoriasis Registry, Dermavant, Dermira/UCB, Eli Lilly, Glenmark, Janssen Biotech, Kadmon, Leo Pharma, Lycera, Menlo Therapeutics, Novartis, Pfizer, Regeneron, Sun Pharma, Taro, and Valeant; Consultant: AbbVie, Amgen, Celgene, Eli Lilly, Janssen Biotech, Novartis, Sun Pharma, and Valeant; Speaker: AbbVie, Celgene, Eli Lilly, Janssen Biotech, and Novartis
- TS: Grants or research funding: AbbVie, Aclaris Therapeutics, Akros Pharma, Allergan, Almirall, AOBiome Therapeutics, Arcutis, Astellas Pharma US, Bioderma Laboratories, Biofrontera, BioPharmX, Boehringer Ingelheim, Bristol Myers Squibb, Cara Therapeutics, Castle Biosciences, Celgene, ChemoCentryx, Coherus BioSciences, CorEvitas' (Corrona) Psoriasis Registry, Dermavant, Dermira, DT Collagen and DT Pharmacy, Eli Lilly, Galderma, Genentech, Janssen/Centocor, Ortho Biotech, Kinex, Kiniksa, Leo Pharma, Merz, Novartis, Pfizer, Regeneron, Sanofi Genzyme, SiSaf, Tetraderm Group, and Trevi; Consultant: AbbVie, Allergan, Almirall, Arcutis, Biofrontera, Bristol Myers Squibb, Castle Biosciences, Eli Lilly, EPI Health, Evolus, Galderma, Leo Pharma, Merz, Novartis, Ortho Dermatologics, Pfizer, Prolacta Bioscience, Regeneron, SiSaf, Sun Pharma, and UCB; Speakers bureaus: Almirall, Bristol Myers Squibb, Dermira (now Lilly), DUSA, EPI Health, Regeneron, Sanofi Aventis, Sanofi Genzyme, and Sun Pharma; Advisory boards: Allergan, Almirall, Bioderma Laboratories, Biofrontera, Celgene, Greenway Therapeutix, and Remedly
- SB, RMK, and TS: Employees and shareholders: Bristol Myers Squibb
- KH: Consultant: Bristol Myers Squibb
- BS: Consultant (honoraria): AbbVie, Almirall, Amgen, Arcutis, Arena, Aristea, Asana, Boehringer Ingelheim, Bristol Myers Squibb, Connect Biopharma, Dermavant, Eli Lilly, Equillium, GlaxoSmithKline, Immunic, Janssen, Leo Pharma, Maruho, Meiji Seika Pharma, Mindera, Novartis, Ortho Dermatologics, Pfizer, Regeneron, Sanofi Genzyme, Sun Pharma, UCB, Ventyx Biosciences, and vTv Therapeutics; Speaker: AbbVie, Eli Lilly, Janssen, and Sanofi Genzyme; Co-scientific director (consulting fee): CorEvitas' (Corrona) Psoriasis Registry; Investigator: AbbVie, Cara Therapeutics, CorEvitas' (Corrona) Psoriasis Registry, Dermavant, Dermira, and Novartis