# Certolizumab Pegol for the Treatment of Patients with Moderate-to-Severe Chronic Plaque Psoriasis: An Overview of 3 Randomized Controlled Trials

Andrew Blauvelt,¹ Kristian Reich,² Mark Lebwohl,³ Daniel Burge,⁴ Catherine Arendt,⁵ Luke Peterson,⁶ Robert Rolleri,⁶ Alice Gottlieb⁻

¹Oregon Medical Research Center, Portland, OR; ²Dermatologikum Hamburg and SCIderm Research Institute, Hamburg, Brussels, Belgium; 6UCB Pharma, Raleigh, NC; 7New York Medical College at Metropolitan Hosptial, New York, NY; 4Dermira, Inc., Menlo Park, CA; 5UCB Pharma, Brussels, Belgium; 6UCB Pharma, Raleigh, NC; 7New York Medical College at Metropolitan Hosptial, New York, NY; 4Dermira, Inc., Menlo Park, CA; 5UCB Pharma, Brussels, Belgium; 6UCB Pharma, Raleigh, NC; 7New York Medical College at Metropolitan Hosptial, New York, NY

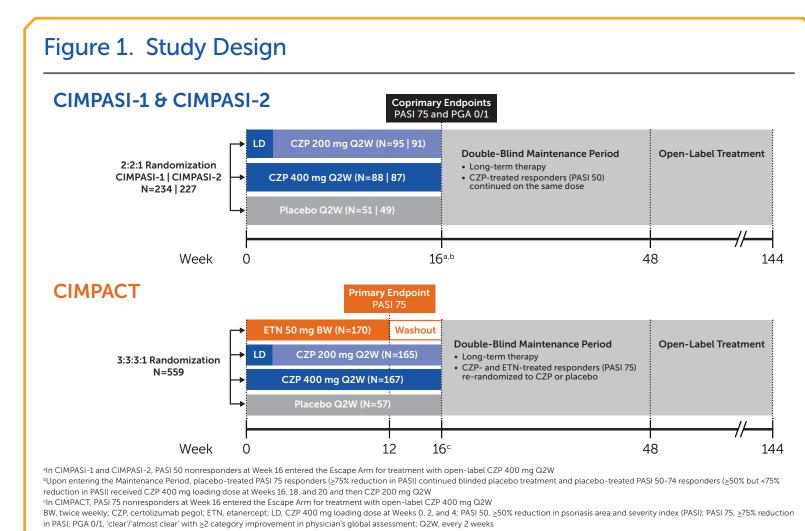
# Introduction

- Certolizumab pegol (CZP), the only Fc-free, PEGylated, anti-TNF biologic, has demonstrated promising results in three ongoing, phase 3, randomized, double-blind, placebo-controlled clinical trials in adults with moderate-to-severe chronic plaque psoriasis (CIMPASI-1,1,2 CIMPASI-2,1,2 and CIMPACT3,4)
- CZP does not bind the neonatal Fc receptor for IgG (FcRn) and consequently shows minimal placental transfer from
- CZP is approved for the treatment of adults with rheumatoid arthritis, psoriatic arthritis, Crohn's disease (US only), ankylosing spondylitis, and axial spondyloarthritis (EU only)
- Pooled efficacy and safety results from the first 16 weeks of three 144-week multinational, randomized, double-blind clinical trials evaluating CZP versus placebo are reported here

# Methods

# Study Design

- CIMPASI-1 (NCT02326298), CIMPASI-2 (NCT02326272), and CIMPACT (NCT02346240) are ongoing phase 3,
- multicenter, double-blind, placebo-controlled (and active-controlled; CIMPACT only) trials
- Patients were randomized to CZP 400 mg every 2 weeks (Q2W), CZP 200 mg Q2W (following 400 mg loading doses at Weeks 0, 2, and 4), or placebo Q2W for 16 weeks (or etanercept [ETN] twice weekly for 12 weeks in CIMPACT only; ETN data are not included in this pooled analysis) (Figure 1)



### **Patients**

- Eligible patients were >18 years of age with moderate-to-severe chronic psoriasis for >6 months (psoriasis area severity index [PASI]  $\geq$ 12, body surface area affected [BSA]  $\geq$ 10%, and physician's global assessment [PGA]  $\geq$ 3 on a 5-point scale) and candidates for systemic psoriasis therapy, phototherapy, and/or photochemotherapy
- Patients were excluded if they had previous treatment with CZP (or ETN in CIMPACT) or >2 biologics (including anti-TNF); had a history of primary failure to any biologic or secondary failure to >1 biologic; or had erythrodermic, guttate, or generalized pustular forms of psoriasis

#### Study Assessments

- Coprimary endpoints for the pooled analysis were PASI 75 (>75% reduction in PASI) and PGA 0/1 ('clear'/'almost clear' with >2-category improvement) responder rates at Week 16; PASI 90 (>90% reduction in PASI) responder rate at Week 16 was a key secondary endpoint; Dermatology Life Quality Index (DLQI) 0/1 responder rate and change from Baseline (CfB) in DLQI versus placebo at Week 16 were also assessed
- Safety evaluation included assessment of treatment-emergent adverse events (TEAEs)

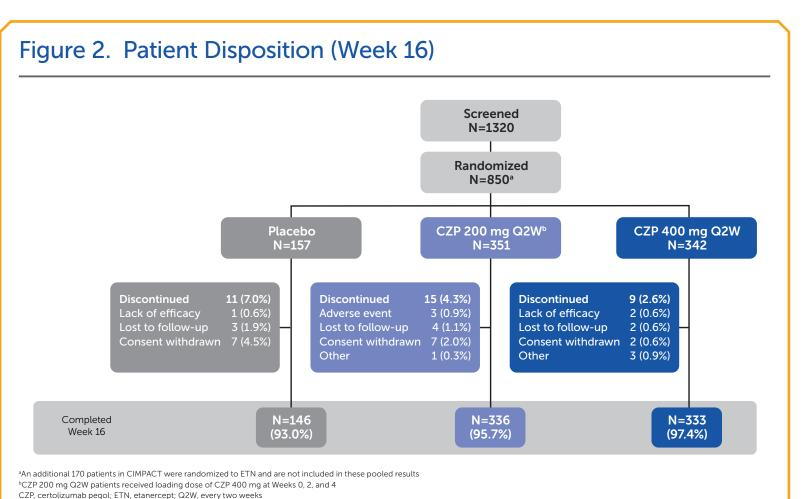
### Statistical Analyses

- PASI 75, PGA 0/1, and PASI 90 responder rates were analyzed via a logistic regression model with treatment group, region, study, prior biologic exposure (yes/no), and the interactions study\*region and study\*prior biologic exposure (yes/ no) as factors using Markov chain Monte Carlo methodology for multiple imputation to address missing data
- CfB in DLQI scores are adjusted least squares mean differences from an analysis of covariance (ANCOVA) model with treatment group, region, study, prior biologic exposure (yes/no), and the interactions study\*region and study\*prior biologic exposure (yes/no) as factors and Baseline DLQI score as a covariate using last observation carried forward (LOCF) imputation
- DLQI 0/1 responder rates were summarized descriptively with counts and percentages, where missing data were
- imputed using nonresponder imputation (NRI) P-values were not adjusted for multiplicity

# Results

# Disposition, Demographics, and Baseline Disease Characteristics

- Of 850 patients randomized to CZP or placebo in CIMPASI-1, CIMPASI-2, or CIMPACT, 815 patients (95.9%) completed 16 weeks of treatment (333 [97.4%] for CZP 400 mg Q2W, 336 [95.7%] for CZP 200 mg Q2W, and 146 [93.0%] for placebo; Figure 2)
- Patient demographics and Baseline disease characteristics were similar between treatment groups (Table 1) and across trials (data not shown) including Baseline PASI and PGA scores
- Across the overall population, approximately one-third of study participants reported prior biologic use (**Table 1**)



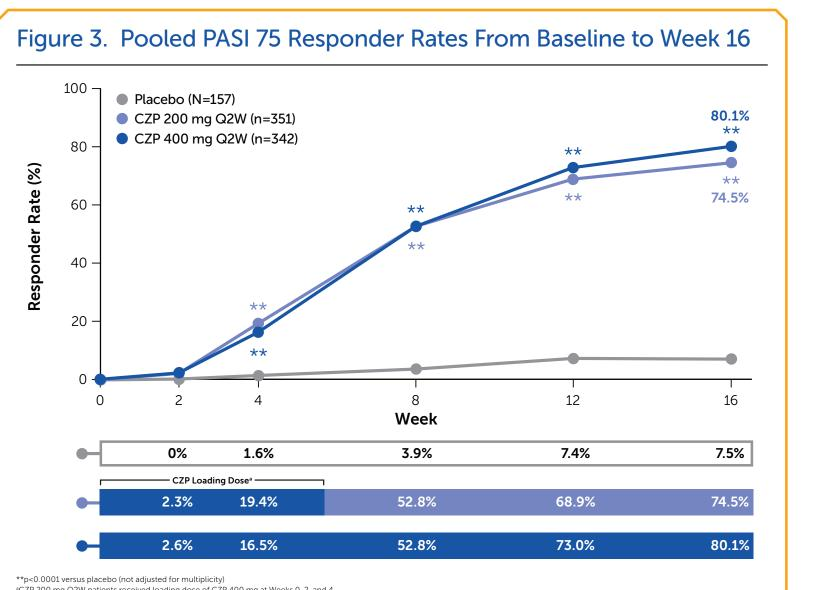
#### Table 1. Patient Demographics and Baseline Disease Characteristics

	Placebo (N=157)	CZP 200 mg Q2W <sup>c</sup> (N=351)	CZP 400 mg Q2W (N=342)
Demographics			
Age (years), mean <u>+</u> SD	46.0 <u>+</u> 13.3	46.1 <u>+</u> 13.4	45.2 <u>+</u> 12.6
Male, n (%)	95 (60.5)	238 (67.8)	210 (61.4)
White, n (%)	146 (93.0)	331 (94.3)	322 (94.2)
<b>Geographic region, n (%)</b> North America Europe	71 (45.2) 86 (54.8)	136 (38.7) 215 (61.3)	133 (38.9) 209 (61.1)
Weight (kg), mean $\pm$ SD	92.2 <u>+</u> 25.8	92.6 <u>+</u> 22.3	89.2 <u>+</u> 22.7
BMI (kg/m²), mean ± SD	31.2 ± 7.8	31.0 ± 7.1	30.1 ± 7.1
Baseline Disease Characteristics			
Duration of psoriasis at screening (years), mean $\pm$ SD	17.7 ± 12.7	18.5 ± 13.1	18.2 <u>±</u> 12.0
Concurrent psoriatic arthritis (self-reported), n (%)	25 (15.9)	59 (16.8)	65 (19.0)
PASI, mean <u>+</u> SD	18.8 ± 6.8	20.3 ± 8.1	20.2 ± 7.5
DLQI,ª mean <u>+</u> SD	13.4 ± 7.7	13.6 ± 7.2	14.5 ± 7.1
BSA (%), mean ± SD	23.5 ± 13.6	25.6 <u>+</u> 15.9	25.5 <u>+</u> 14.9
PGA, n (%) 3: moderate 4: severe	112 (71.3) 45 (28.7)	242 (68.9) 109 (31.1)	239 (69.9) 103 (30.1)
Any prior systemic psoriasis treatment, n (%)	111 (70.7)	249 (70.9)	247 (72.2)
Prior biologic use, <sup>b</sup> n (%) anti-TNF anti-IL17	40 (25.5) 24 (15.3) 13 (8.3)	106 (30.2) 49 (14.0) 54 (15.4)	107 (31.3) 43 (12.6) 43 (12.6)

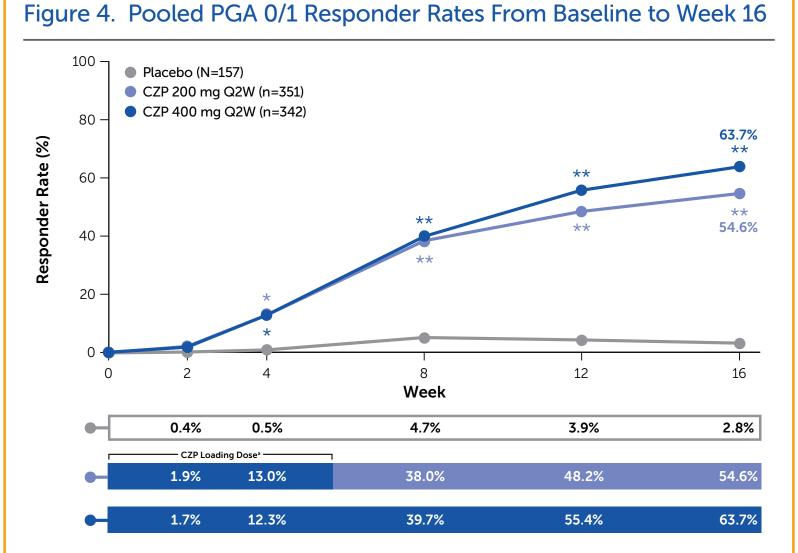
For DLQI: Placebo, N=154; CZP 200 mg Q2W, N=346; CZP 400 mg Q2W, N=340 Patients may have had exposure to >1 prior biologic but <2 per exclusion criteria; 1 patient in the CZP 400 mg Q2W group in CIMPASI-2 had prior exposure to 3 biologics, which was a protocol violation ZP 200 mg Q2W patients received loading dose of CZP 400 mg at Weeks 0, 2, and 4 BMI, body mass index; BSA, body surface area; CZP, certolizumab pegol; DLQI, Dermatology Life Quality Index; IL, interleukin; PASI, psoriasis area and severity index; PGA, physician's global assessment Q2W. every 2 weeks; TNF, tumor necrosis factor

## **Pooled Efficacy**

- At Week 16, PASI 75 and PGA 0/1 responder rates were significantly greater in the pooled CZP 400 mg Q2W and pooled CZP 200 mg Q2W groups versus placebo, with clinically meaningful differences observed as early as Week 4 for both CZP doses versus placebo (Figure 3 and Figure 4)
- Similarly, Week 16 PASI 90 responder rates were significantly greater in the CZP 400 mg Q2W and CZP 200 mg Q2W groups versus placebo, with clinically meaningful differences observed as early as Week 8 for both CZP doses versus
- Meaningful improvements in quality of life, measured by CfB in DLQI and DLQI 0/1 responder rates, were observed in CZP-treated patients versus placebo at Week 16 (Figure 6)







CZP 200 mg Q2W patients received loading dose of CZP 400 mg at Weeks 0, 2, and 4 Responder rates are the adjusted predicted probabilities based on logistic regression model with factors for treatment, region, study, prior biologic exposure (yes/no), and the interactions study\*region and P, certolizumab pegol; MCMC, Markov chain Monte Carlo; PGA 0/1, 'clear'/'almost clear' with ≥2-category improvement in physician's global assessment; Q2W, every 2 weeks

Figure 5. Pooled PASI 90 Responder Rates From Baseline to Week 16

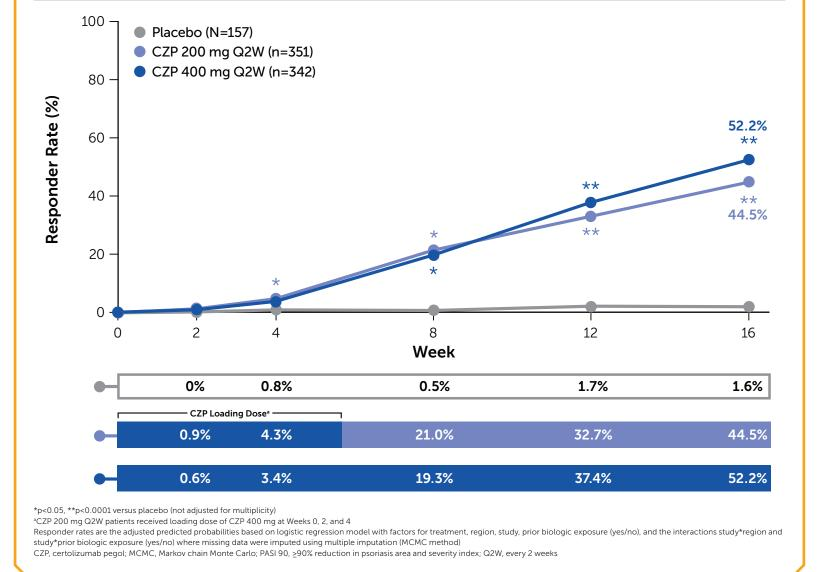
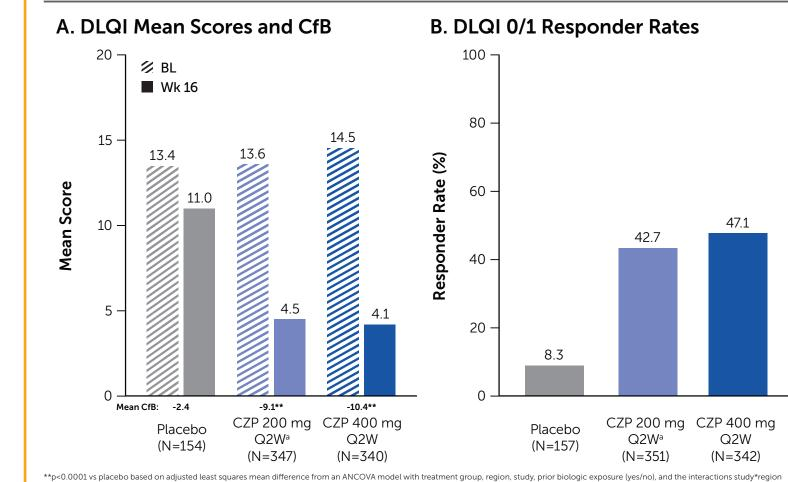


Figure 6. Pooled DLQI Scores at Baseline and Week 16 and DLQI 0/1

Responder Rates at Week 16

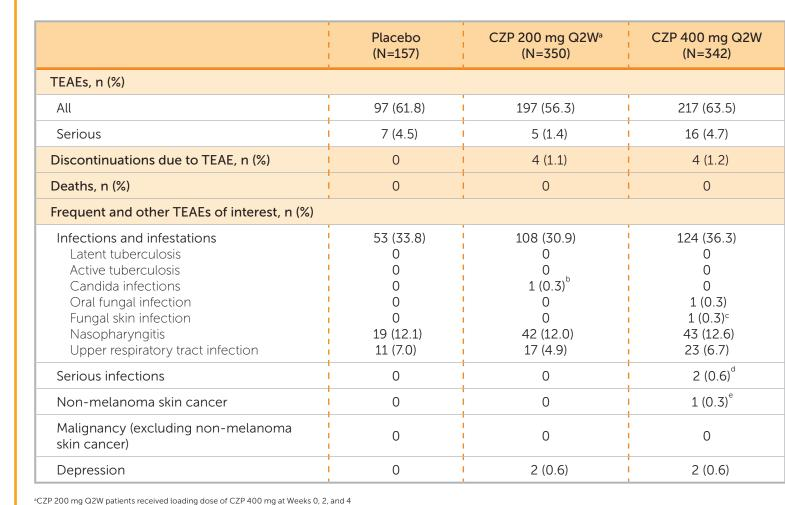


and study\*prior biologic exposure (yes/no) as factors and Baseline DLQI score as a covariate using LOCF imputation (p-values not adjusted for multiplicity); for DLQI 0/1 responder rates, missing data BL, Baseline; CfB, change from BL; CZP, certolizumab pegol; DLOI, Dermatology Life Quality Index; LOCF, last observation carried forward; NRI, nonresponder imputation; Q2W, every 2 weeks

#### **Pooled Safety**

- The safety profile for both CZP doses was consistent with the anti-TNF class in psoriasis; based on the known safety profile of CZP,6 no new safety signals were observed (**Table 2**)
- The incidence of TEAEs was generally similar between CZP 400 mg Q2W and placebo groups, and was lower in the CZP 200 mg Q2W group versus placebo; TEAEs infrequently led to discontinuation
- Serious TEAEs and serious infections and infestations were infrequent across treatment groups (CZP 400 mg Q2W: 4.7% and 0.6%, respectively; CZP 200 mg Q2W: 1.4% and 0%; placebo: 4.5% and 0%) (Table 2)
- Two serious infections were reported in the CZP 400 mg Q2W group hematoma infection and abdominal abscess in 1 patient following a bicycle accident, and pneumonia in 1 patient
- No deaths were reported in any of the three studies through Week 16 (Table 2)

Table 2. Treatment-Emergent Adverse Events (Safety Set)



# Conclusions

ZP, certolizumab pegol; TEAE, treatment-emergent adverse event; Q2W, every 2 wee

Vulvovaginal candidiasis

- In the phase 3 program, certolizumab pegol (CZP) 400 mg Q2W and CZP 200 mg Q2W were each associated with statistically significant, clinically meaningful improvements in moderate-to-severe chronic plaque psoriasis
- Clinically meaningful differences in PASI 75 and PGA 0/1 responder rates versus placebo were observed as early as Week 4
- Greater improvement in quality of life as measured by CfB in DLQI and DLQI 0/1 responder rate was seen for both CZP dose groups compared with placebo at
- Responder rates were numerically greater for patients treated with CZP 400 mg Q2W versus 200 mg Q2W
- In the phase 3 program, the safety profile for CZP was consistent with the anti-TNF class in psoriasis; based on the known safety profile of CZP, no new safety signals were observed Serious TEAEs were infrequent across treatment groups

- Gottlieb et al. Oral presentation at: the 75th Annual Meeting of the American Academy of Dermatology; March 3-7, 2017; Orlando, FL.
- 2. Reich et al. Poster presented at the 26th European Academy of Dermatology and Venerology Congress; September 13-17, 2017;
- 3. Lebwohl et al. Poster presentation at: 13th Annual Maui Derm for Dermatologists; March 20-24, 2017; Maui, HI
- 4. Augustin et al. Poster presented at the 26th European Academy of Dermatology and Venerology Congress; September 13-17, 2017;
- 5. Mariette et al. Ann Rheum Dis. 2017. doi: 10.1136/annrheumdis-2017-212196. [Epub ahead of print]
- 6. CIMZIA [package insert]. Smyrna, GA: UCB, Inc; 2016

The studies were funded by Dermira, Inc.in collaboration with UCB, Inc. UCB is the regulatory sponsor of certolizumab pegol in psoriasis. Medical writing support for this presentation was provided by Prescott Medical Communications Group (Chicago, IL). All costs associated with the development of this presentation were funded by UCB.

#### **Author Disclosures**

AB: AbbVie; Aclaris; Allergan; Almirall; Amgen; Boehringer Ingelheim; Celgene; Dermavant; Dermira; Eli Lilly; Genentech/Roche; GSK; Janssen; LEO Pharma; Merck; Novartis; Pfizer; Purdue Pharma; Regeneron; Sandoz; Sanofi Genzyme; Sienna Pharmaceuticals; Sun Pharma; UCB; Valeant; Vidac. KR: AbbVie; Amgen; Biogen; Boehringer Ingelheim; Celgene; Centocor; Covagen; Eli Lilly; Forward Pharma; GSK; Janssen; LEO Pharma; Medac; Merck; Novartis; Ocean Pharma; Pfizer; Regeneron; Takeda; UCB; Xenoport. ML: AbbVie; Allergan; Amgen; Boehringer Ingelheim; Celgene; Eli Lilly; Janssen; LEO Pharma; Medimmune/AstraZeneca; Novartis; Pfizer; Sun Pharma; UCB; Valeant; Vidac. DB: Employee of Dermira. CA, LP, and RR: Employees of UCB. ABG: AbbVie; Allergan; Beiersdorf; Bristol-Myers Squibb; Celgene; Dermira; Eli Lilly; Incyte; Janssen; Novartis; Reddy Labs; Sun Pharma; UCB; Valeant.