Clinical Safety and Pharmacokinetics of FMX101 4% Topical Minocycline Foam in Pediatric Patients for the Treatment of Moderate-to-Severe Acne Vulgaris

L Eichenfield¹, L Stein Gold², N Silverberg³, T Raoof⁴, D Hooper⁵, A Moore⁶, M Zaiac⁷, T Sullivan⁸, L Kircik⁹, E Lain¹⁰, S Dhawan¹¹, T Jones¹², J Weiss¹³, Z Draelos¹⁴, H Ellman¹⁵, T deVries¹⁶, J Jankicevic¹⁷, I Stuart¹⁸

¹Rady Children's Hospital, University of California San Diego, San Diego, CA; ²Henry Ford Health System, Detroit, MI; ³Mount Sinai Health System, Detroit, MI; ³ ⁷Department of Dermatology, Herbert Wertheim College of Medicine, Flc; ⁸Sullivan Dermatology, North Miami Beach, FL; ⁸Sullivan Dermatology, North Miami Beach, FL; ⁹Ichan School of Medicine at Mount Sinai, New York, NY; ¹⁰Austin Institute for Clinical Research, Austin, TX; ¹¹Center for Dermatology Clinical Research, Inc., Freemont, CA; ¹²J&S Studies, Inc., College Station, TX; ¹³Gwinnett Dermatology, Freemont, CA; ¹⁴Dermatology, Freemont, CA; ¹⁴Dermatology, Freemont, CA; ¹⁴Dermatology, Freemont, CA; ¹⁵Formerly Foamix Pharmaceuticals, Inc., College Station, TX; ¹⁶TM deVries Consulting, LLC, Bridgewater, NJ; ¹⁶TM deVries Consulting, LLC, Bridgewater, NJ; ¹⁶TM deVries Consulting, LLC, Bridgewater, NJ; ¹⁸Dermatology, Freemont, CA; ¹⁹Dermatology, Freemont, CA; ¹⁹Dermato

¹⁷Clinical Development & Medical Affairs Consulting, San Jose, CA; ¹⁸Foamix Pharmaceuticals, Inc., Bridgewater, NJ

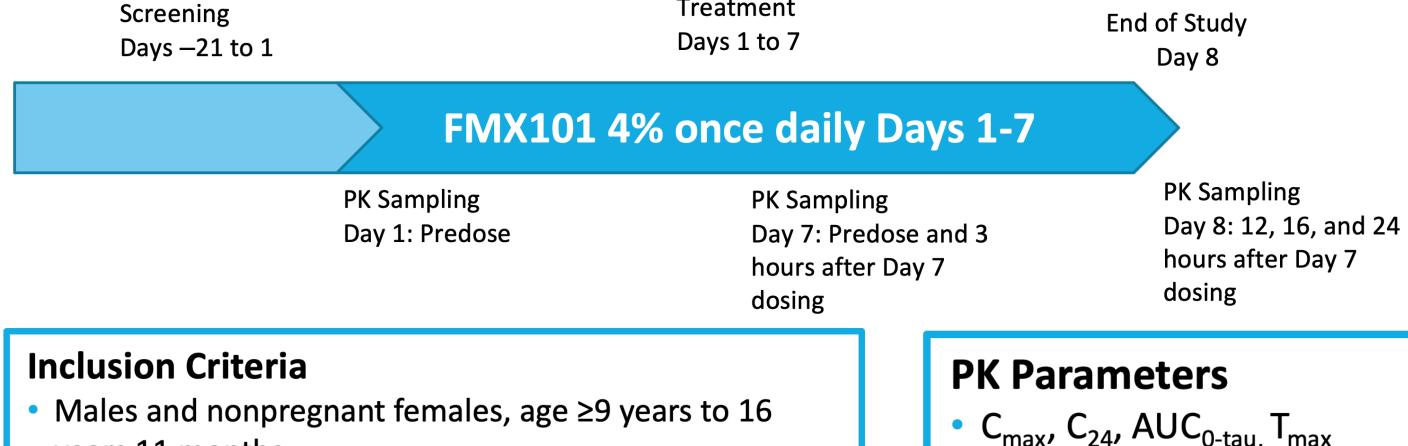
Introduction

- Acne vulgaris (AV) typically first manifests in adolescence and affects most of the population at some point during their life^{1,2}
- Approximately 95% to 100% of boys and 83% to 85% of girls are affected by AV by the time they reach 17 years of age³
- Patients under the age of 18 represent 38% of the overall AV population³
- Although oral minocycline and doxycycline are considered first-line therapy for moderate-to-severe acne, their use can be limited by potentially serious systemic side effects such as headache, fatigue, dizziness, and pruritus, as well as serious dermal adverse effects, including photosensitivity and pigmentation of the skin, mucous membranes, and teeth⁴
- FMX101 4% is the first stable, topical foam formulation of minocycline
- FMX101 4% has been shown in 3 Phase 3 studies with 2445 enrolled patients to be an effective and well-tolerated treatment for moderate-to-severe AV in patients ≥9 years of age⁵
- The overall safety and pharmacokinetic (PK) profile of FMX101 4% in younger patients with AV would be important to understand
 - The PK and relative bioavailability of FMX101 4% have been previously evaluated in adult subjects with moderate-to-severe acne
- That study compared multiple-dose topical administration of FMX101 4% vs singledose oral administration of minocycline HCl extended-release tablets⁶
- This report describes the clinical safety and PK profile for subjects 9-17 years of age treated with FMX101 4% for AV. The data are sourced from:
- Three Phase 3 clinical trials (FX2014-04, FX2014-05, and FX2017-22)
- A single-center, active-controlled PK study (FX2016-21) in subjects age 9 years to 16 years, 11 months

Methods

- A single-center, nonrandomized, open-label, (FX2016-21) study was conducted to characterize minocycline bioavailability and to evaluate safety and tolerability under maximum-use conditions in pediatric subjects with moderate to severe AV (Figure 1)
- Subjects 9-17 years of age; 20 subjects
 - 9-11 years (N=6)
 - 12-14 years (N=8)
 - 15-16 years, 11 months (N=6)
- Maximum-use conditions were 4 g once-daily topical application of FMX101 4% for 7 days

Figure 1. Study design of the PK study



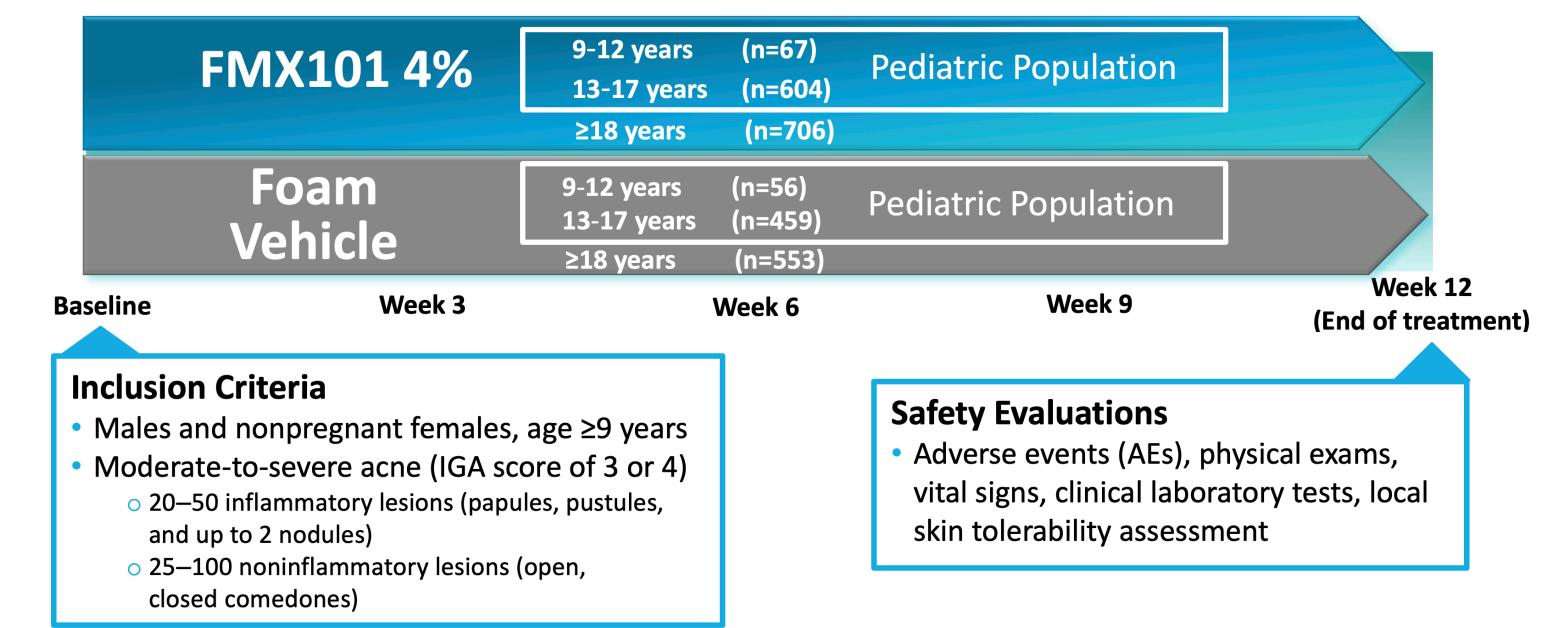
- years 11 months
- Moderate-to-severe acne (IGA score of 3 or 4)
 - Involving neck, upper chest, upper back, or arms in subjects age 12 years to 16 years, 11 months <12 had mild facial acne or limited extent of acne</p>
- C_{max}, C₂₄, AUC_{0-tau}, T_{max} Safety Evaluations

AEs, physical exams,

vitals, labs

- C_{max} =maximum observed plasma concentration (ng/mL); C_{24} =plasma minocycline concentration 24 hours after FMX101 4% application (ng/mL); AUC_{0-tau}=area under the concentration-time curve (ng/mL*hours) from time zero (predose) through 24 hours; T_{max} =time to maximum measured plasma concentration (hours).
- Three Phase 3 randomized, multicenter, double-blind, vehicle-controlled, 2-arm studies (FX2014-04, FX2014-05, and FX2017-22) were used for the analysis (Figure 2)
- The studies evaluated the efficacy, safety, and tolerability of topical FMX101 4% in the treatment of moderate-to-severe AV
- Subjects were randomized 2:1 (FX2014-04, FX2014-05) or 1:1 (FX2017-22) to FMX101 4% or foam vehicle
- Foam was self-applied daily for 12 weeks
- 1186 of 2445 (48.5%) subjects comprised the pediatric population (age 9-17 years)

Figure 2. Study design of the Phase 3 trials



Results

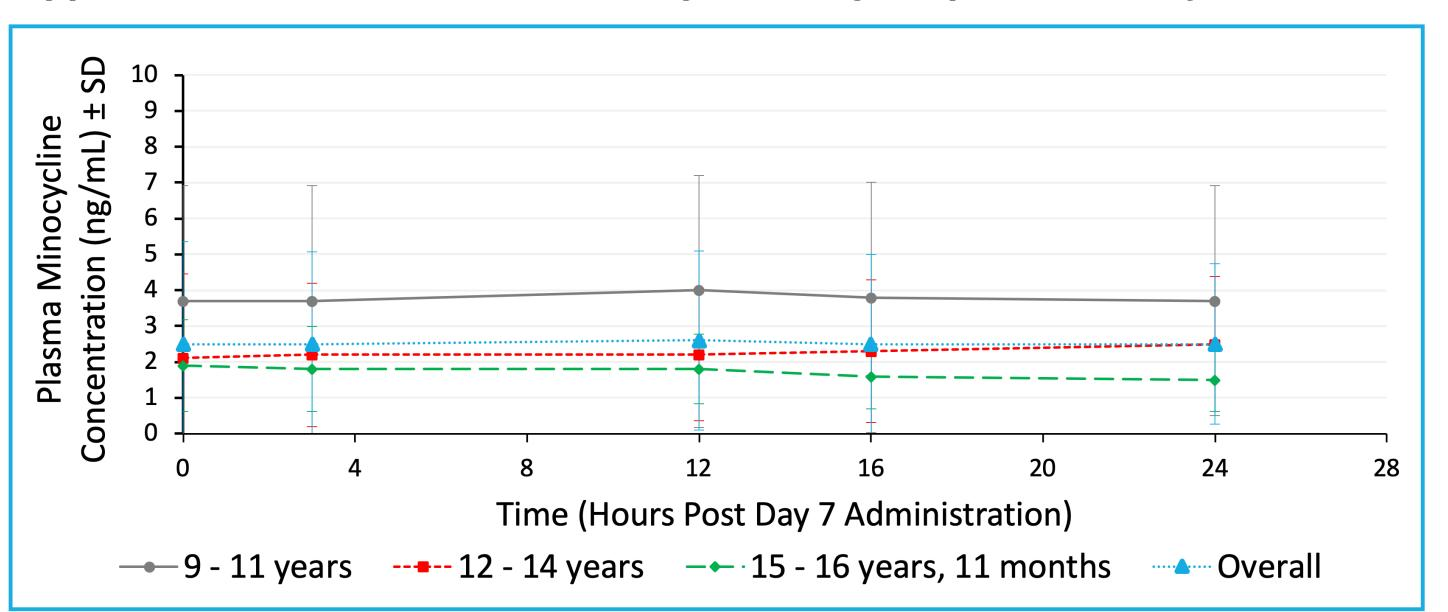
Pharmacokinetics

IGA=Investigator's Global Assessment.

- Baseline characteristics for the PK study are shown in **Table 1**
- Overall plasma levels of minocycline were relatively constant throughout, following the application of FMX101 4% once daily for 7 days (Figure 3)
 - C₂₄ value was 2.5 ng/mL
- Table 1. Baseline demographics and subject characteristics FX2016-21 (N=20) Mean age (range), yr 13.2 (10-16) Gender, n (%) 9 (45) 11 (55) Female Race, n (%) 7 (35) 13 (65) Black or African American Ethnicity, n (%) Hispanic/Latino 2 (10) 18 (90) Non-Hispanic/Latino **IGA Severity, n (%)** 2 (10) 18 (90) 3 – Moderate

Figure 3. Mean plasma concentrations of minocycline following application of FMX101 4% once daily for 7 days in pediatric subjects

4 – Severe



SD = standard deviation.

- There were no substantial differences in mean PK parameters of minocycline among the 3 pediatric cohorts treated with FMX101 4% for 7 days (**Table 2**)
- Mean overall Cmax value was ~3.1 ng/mL
- Mean overall AUC0-tau value was ~61 ng*hr/mL

Table 2. PK Parameters of minocycline in plasma in pediatric subjects

		Geometric mean				
Age group	C _{max} (ng/mL)	AUC _{0-tau} (ng*hr/mL)	C ₂₄ (ng/mL)	T _{max} ^a (hours)		
9-11 years (N=6)	3.52	68.18	2.93	12 (0,24)		
12-14 years (N=8)	2.25	42.17	2.00	20 (0,24)		
15-16 years, 11 months (N=6)	1.74	35.07	1.30	6 (0,24)		
Overall (N=20)	2.38	46.09	1.97	12.1 (0,24)		

^aMedian (minimum, maximum) shown for T_{max}.

Safety summary

- Daily application of FMX101 4% was found to be safe and well tolerated in maximum-use conditions
- A single pediatric subject experienced 2 unrelated TEAEs (nausea and vomiting)
- Among the 20 subjects enrolled, no serious TEAEs or TEAEs resulting in subject discontinuation were reported

Clinical safety

- Overall incidence of treatment-emergent AEs (TEAEs) was similar across all age groups (**Table 3**)
- No serious treatment-related TEAEs were reported

Table 3. Summary of TEAEs in safety population^a

	FMX101 4%	Foam Vehicle 9-12 years (n=56) 13-17 years (n=459) ≥18 years (n=553)		
	9-12 years (n=67) 13-17 years (n=604) ≥18 years (n=706)			
Subjects with any TEAE, n (%)	359 (26.1)	261 (24.4)		
Number of TEAEs 9-12 years 13-17 years ≥18 years	18 (26.9) 158 (26.2) 183 (25.9)	11 (19.6) 110 (24.0) 140 (25.3)		

^aSafety population includes all randomized subjects who received at least 1 dose of study drug.

- Noncutaneous and cutaneous TEAEs were similar in incidence and frequency across all age groups (Table 4)
- A slightly higher incidence of URTI was observed in the age group 9-12 years (6.5%) vs the age group 13-17 years (1.8%) and ≥18 years (3.1%); however, the data may be influenced by the difference in sample sizes between age groups

Table 4. Noncutaneous and cutaneous AEs in ≥2% of subjects

	FMX101 4% (N=1377)			Foam Vehicle (N=1068)				
	9-12 years (n=67)	13-17 years (n=604)	≥18 years (n=706)	9-12 years (n=56)	13-17 years (n=459)	≥18 years (n=553)		
Overall AEs, n (%)	18 (26.9)	158 (26.2)	183 (25.9)	11 (19.6)	110 (24.0)	140 (25.3)		
Noncutaneous AEs in ≥2 subjects, n (%)								
Viral upper respiratory tract infection Headache Upper respiratory tract infection Increased creatine phosphokinase Ligament sprain	1 (1.5) 1 (1.5) 5 (7.5) 1 (1.5) 2 (3.0)	28 (4.6) 12 (2.0) 12 (2.0) 9 (1.5) 4 (0.7)	18 (2.5) 29 (4.1) 22 (3.1) 14 (2.0) 4 (0.6)	0 (0.0) 1 (1.8) 3 (5.4) 1 (1.8) 0 (0.0)	16 (3.5) 10 (2.2) 7 (1.5) 8 (1.7) 4 (0.9)	20 (3.6) 14 (2.5) 17 (3.1) 5 (0.9) 0 (0.0)		
Cutaneous AEs in ≥2 subjects, n (%)								
Worsening Acne	1 (1.5)	11 (1.8)	10 (1.4)	0 (0.0)	5 (1.1)	21 (3.8)		

URTI=upper respiratory tract infection.

Conclusions

Pharmacokinetics

- In pediatric subjects with moderate-to-severe AV, there was low systemic exposure to minocycline following maximum-use daily application of FMX101 4%
- There is no difference in systemic exposure between age groups within the pediatric population
- All 3 age cohorts had similar levels of minocycline (~2.5 ng/mL) across the dosing interval with daily application of FMX101 4% in maximum-use conditions (4g/day) for 7 days
- This was comparable to results seen in adults following exposure to FMX101 4% (Cmax 1.1-1.5 ng/mL), in whom the levels were 730-765 times lower than with oral minocycline⁴
- No serious TEAEs and no discontinuations secondary to a TEAE were reported

Clinical safety

- The clinical safety profile for FMX101 4% in pediatric subjects was favorable and similar to that reported in adult subjects across 3 Phase 3 studies
 - Safe and well-tolerated in pediatric subjects with moderate-to-severe AV
- No serious treatment-related TEAEs were reported
- Overall incidence of TEAEs was similar across all age groups, ranging from 23.6% to 25.7%
- The most common noncutaneous TEAE (≥1%) across all groups was URTI

References

2016;74(5):945-973.e33.

1. Thiboutot DM, Dreno B, Abanmi, et al. Practical management of acne for clinicians: an international consensus from the Global Alliance to Improve Outcomes in Acne. J Am Acad Dermatol. 2018;78(2S1):S1-S23.e1.

2. Garner SE, Eady A, Bennett C, et al. Minocycline for acne vulgaris: efficacy and safety. Cochrane Database Syst Rev. 2012;CD002086. 3. Yentzer BA, Hick J, Reese EL, et al. Acne Vulgaris in the United States: a descriptive epidemiology. Cutis. 2010;86:94-99.

5. Gold LS, Dhawan S, Weiss J, et al. A novel topical minocycline foam for the treatment of moderate-to-severe acne vulgaris: results of 2

randomized, double-blind, phase 3 studies. J Am Acad Dermatol. 2019;80:168-177. 6. Jones TM, Ellman H, deVries T. Pharmacokinetic comparison of once-daily topical minocycline foam 4% vs oral minocycline for

4. Zaenglein AL, PathyAL, Schlosser BJ, et al. Guidelines of care for the management of acne vulgaris. J Am Acad Dermatol.

moderate-to-severe acne. J Drugs Dermatol. 2017;16:1022-1028.

Disclosures

This study was funded by Foamix Pharmaceuticals.

Disclosures/Acknowledgment

Dr. Eichenfield is an advisor for Foamix Pharmaceuticals, and a consultant and investigator for Cassiopoeia, Regeneron/Sanofi Aventis and Ortho Dermatologics. Dr. Stein Gold, Dr. Raoof, Dr. Hooper, Dr. Zaiac, Dr. Sullivan, Dr. Lain, Dr. Dhawan, Dr. Jones, Dr. Weiss, Dr. Draelos served as investigators for Foamix Pharmaceuticals. Dr. Moore is an investigator for Abbvie, Aclaris, Astellas, Biofrontera, Cutanea, Dermavant, Eli Lilly, Foamix Pharmaceuticals, Galderma, Incyte, Janssen, Mayne Rx, Novartis, Parexel, Pfizer; a speaker for Abbvie, Aclaris, Almirall, Leo, Pfizer; an advisor for Janssen, Leo, Novartis; a consultant for Mayne Rx, Novartis. Dr. Silverberg is an advisor for Regeneron/Sanofi Aventis, Proctor and Gamble, Johnson and Johnson; an investigator for Regeneron/Sanofi Aventis, Legacy Healthcare; a consultant for Johnson and Johnson; a speaker for Pfizer, Regeneron/Sanofi Aventis and Biossance. Dr. Kircik is an investigator and consultant for Foamix Pharmaceuticals. Dr. Jankicevic and Dr. deVries are consultants for Foamix Pharmaceuticals. Dr. Ellman is formerly an employee of Foamix Pharmaceuticals. Dr. Stuart is an employee and stockholder at Foamix Pharmaceuticals.

Acknowledgment

Editorial support was provided by p-value communications. Presented at the Society for Pediatric Dermatology (SPD) 44th Annual Meeting; July 11-14, 2019; Austin, TX.